

Givaudan SA

Vernier, Switzerland

0.150% Bonds 2020-2028 of CHF 150,000,000

(with reopening clause)

Issuer:	Givaudan SA, 5, chemin de la parfumerie, 1214 Vernier			
Issue Price:	The Joint Lead Managers have purchased the Bonds at the price of 100.000% (before commissions)			
Price for Placement:	According to demand			
Interest Rate:	0.150%, payable annually in arrear on 10 November; the first interest payment will be on 10 November 2021			
Payment Date:	10 November 2020			
Redemption Date:	10 November 2028, at par			
Duration:	8 years			
Reopening:	The Issuer reserves the right to reopen this issue at any time before maturity of the Bonds			
Assurances:	Pari-Passu Clause, Negative-Pledge Clause (with exceptions), Cross-Default Clause (with threshold amount), Change of Control Clause			
Form of Bonds:	The Bonds are issued as uncertificated securities (<i>Wertrechte</i>) in accordance with art. 973c of the Swiss Code of Obligations; investors do not have the right to request the delivery of individually certificated Bonds			
Status:	The Bonds constitute direct, unconditional and unsubordinated obligations of the Issuer			
Denominations:	CHF 5,000 and multiples thereof			
Law and Jurisdiction:	Swiss law, exclusive place of jurisdiction is Zurich			
Sales Restrictions:	U.S.A. and U.S. Persons, United Kingdom, European Economic Area, Republic of Italy			
Trading:	First Trading Day at the SIX Swiss Exchange Ltd (SIX Swiss Exchange) on 6 November 2020, expected last trading day at the SIX Swiss Exchange on 8 November 2028			
Listing:	Will be applied for at the SIX Swiss Exchange			

Credit Suisse

Zürcher Kantonalbank

Swiss Security Number: 57232703

ISIN: CH0572327036

Common Code: 224753527

Prospectus dated 6 November 2020

Selling Restrictions

United States of America and United States Persons

A) The Bonds have not been and will not be registered under the U.S. Securities Act of 1933, as amended (the Securities Act), and may not be offered or sold within the United States or to or for the account or benefit of United States persons (except pursuant to an exemption from, or in a transaction not subject to, the registration requirements of the Securities Act).

Each Joint Lead Manager has represented, warranted and agreed that it has not offered or sold, and will not offer or sell, any Bonds constituting part of its allotment within the United States or to or for the account or benefit of United States persons except in accordance with Rule 903 of Regulation S under the Securities Act.

Each Joint Lead Manager has represented and agreed that neither it, its affiliates or any persons acting on its or their behalf have engaged or will engage in any selling efforts directed to the United States with respect to the Bonds.

Terms used in this paragraph have the meanings given to them by Regulation S under the Securities Act.

B) Each Joint Lead Manager has represented, warranted and agreed that it has not entered and will not enter into any contractual arrangement with respect to the distribution or delivery of the Bonds, except with its affiliates or with the prior written consent of the Issuer.

United Kingdom

Each Joint Lead Manager has represented and agreed that: (i) it has complied and will comply with all applicable provisions of the Financial Services and Markets Act 2000 (the **FSMA**) with respect to anything done by it in relation to the Bonds in, from or otherwise involving the United Kingdom; and (ii) it has only communicated or caused to be communicated and it will only communicate or cause to be communicated any invitation or inducement to engage in investment activity (within the meaning of section 21 of the FSMA) received by it in connection with the issue or sale of any Bonds in circumstances in which section 21(1) of the FSMA does not apply to the Issuer.

European Economic Area and the United Kingdom

In relation to each Member State of the European Economic Area (each, a **Member State**) and the United Kingdom, each Joint Lead Manager has represented and agreed it has not made and will not make an offer of Bonds to the public in that Member State or the United Kingdom except that it may make an offer of such Bonds to the public in that Member State or the United Kingdom at any time:

- (i) to any legal entity which is a qualified investor as defined in the Prospectus Regulation; or
- (ii) to fewer than 150 natural or legal persons (other than qualified investors as defined in the Prospectus Regulation), subject to obtaining the prior consent of the other Joint Lead Managers; or
- (iii) in any other circumstances falling within Article 1(4) of the Prospectus Regulation;

provided that no such offer of Bonds referred to in (i) to (iii) above shall require the Issuer or the Joint Lead Managers to publish a prospectus pursuant to Article 3 of the Prospectus Regulation, or supplement a prospectus pursuant to Article 23 of the Prospectus Regulation.

For the purposes of this provision, the expression an **offer of Bonds to the public** in relation to any Bonds in any Member State or the United Kingdom means the communication in any form and by any means of sufficient information on the terms of the offer and the Bonds to be offered so as to enable an investor to decide to purchase or subscribe the Bonds, and the expression **Prospectus Regulation** means Regulation (EU) 2017/1129.

Republic of Italy

The offering of the Bonds has not been registered pursuant to Italian securities legislation and, accordingly, no Bonds may be offered, sold or delivered, nor may copies of the Prospectus or of any other document relating to the Bonds be distributed in the Republic of Italy, except:

- to qualified investors (*investitori qualificati*), as defined pursuant to Article 2 of the Prospectus Regulation and any applicable provision of Legislative Decree No. 58 of 24 February 1998, as amended (the **Financial Services Act**) and Italian CONSOB regulations; or
- (ii) in other circumstances which are exempted from the rules on public offerings pursuant to Article 1 of the Prospectus Regulation, Article 34-ter of CONSOB Regulation No. 11971 of 14 May 1999, as amended from time to time, and the applicable Italian laws.

Any offer, sale or delivery of the Bonds or distribution of copies of the Prospectus or any other document relating to the Bonds in the Republic of Italy under (i) or (ii) above must:

- (a) be made by an investment firm, bank or financial intermediary permitted to conduct such activities in the Republic of Italy in accordance with the Financial Services Act, CONSOB Regulation No. 20307 of 15 February 2018 (as amended from time to time) and Legislative Decree No. 385 of 1 September 1993, as amended (the Banking Act); and
- (b) comply with any other applicable laws and regulations or requirement imposed by CONSOB, the Bank of Italy (including the reporting requirements, where applicable, pursuant to Article 129 of the Banking Act and the implementing guidelines of the Bank of Italy, as amended from time to time) and/or any other Italian authority.

In accordance with Article 100-bis of the Financial Services Act, where no exemption from the rules on public offerings applies under (i) and (ii) above, the subsequent distribution of the Bonds on the secondary market in Italy must be made in compliance with the public offer and the prospectus requirement rules provided under the Prospectus Regulation and the applicable Italian laws and regulations. Failure to comply with such rules may result in the sale of such Bonds being declared null and void and in the liability of the intermediary transferring the financial instruments for any damages suffered by the investors.

General

Neither the Issuer nor any of the Joint Lead Managers has represented that Bonds may at any time lawfully be sold in compliance with any applicable registration or other requirements in any jurisdiction, or pursuant to any exemption available thereunder, or assumes any responsibility for facilitating such sale. The distribution of this Prospectus and the offering of the Bonds in certain jurisdictions may be restricted by law. Persons into whose possession this Prospectus comes are required by the Issuer to inform themselves about and to observe any such restrictions. This Prospectus does not constitute, and may not be used for or in connection with, an offer or solicitation by anyone in any jurisdiction in which such offer or solicitation is not authorized or to any person to whom it is unlawful to make such offer or solicitation and no action is being taken in any jurisdiction that would permit a public offering of the Bonds or the distribution of this Prospectus in any jurisdiction where action for that purpose is required.

Table of Contents

Sales Restrictions	2			
General Information	5			
Terms of the Bonds	7			
Information on the Issuer	14			
Taxation	16			
ex				
Corporate Governance	Annex A			
Financial Report 2019 (audited)	Annex B			
Half Year Report 2020 (unaudited)	Annex C			
Nine month sales 2020	Annex D			

General Information

In the following, **Issuer** and **Givaudan** means Givaudan SA and **Group** means hereinafter the Issuer, its direct and indirect subsidiaries, and entities under its significant influence. Other words and expressions used herein shall have the same meaning as given to them in the Section "Terms of the Bonds", except when defined otherwise herein.

No person is authorized to give any information or to make any representation not contained in this Prospectus, and any information or representation not contained herein must not be relied upon as having been authorized by the Issuer or the Joint Lead Managers. Neither the delivery of this Prospectus nor any sale made hereunder shall, under any circumstances, create any implication that the information herein is correct as of any time subsequent to the date hereof.

This Prospectus does not constitute an offer or invitation by or on behalf of the Issuer or the Joint Lead Managers to subscribe for or to purchase any of the Bonds.

In accordance with article 109 of the Swiss Financial Services Ordinance, this Prospectus has been prepared in compliance with articles 652a and 1156 of the Swiss Code of Obligations, as such articles were in effect immediately prior to the entry into effect of the Swiss Financial Services Act (the **FinSA**; *Bundesgesetz über die Finanzdienst-leistungen*), and the listing rules of the SIX Swiss Exchange in their version dated 8 November 2019 and in force as of 1 January 2020 (the **Listing Rules**). Consequently, this Prospectus has not been and will not be reviewed or approved by a Swiss review body pursuant to article 51 of the FinSA and will not comply with the disclosure requirements applicable to a prospectus approved by such a review body under the FinSA.

Authorization

In accordance with internal authorizations of the Issuer and a Bond Purchase & Paying Agency Agreement dated 6 November 2020 among the Issuer and Credit Suisse AG together with Zürcher Kantonalbank (the **Joint Lead Managers**), the Joint Lead Managers have severally but not jointly agreed to purchase the Bonds at an issue price of 100.000% (minus commissions).

Net Proceeds

The net proceeds from the issue of the Bonds, amounting to CHF 149,602,000, will be applied by the Issuer for general corporate purposes.

SIX Swiss Exchange Fee, Swiss Federal Withholding Tax

The Issuer will bear the SIX Swiss Exchange Fee. The Issuer will deduct Swiss Federal Withholding Tax of currently 35% on interest payments and remit the tax to the Swiss Federal Tax Administration.

Representative

In accordance with Article 58a of the Listing Rules of the SIX Swiss Exchange Credit Suisse AG has been appointed by the Issuer as its representative to lodge the listing application with SIX Exchange Regulation.

Reference to the Annexes

This Prospectus contains certain annexes, including certain excerpts from the 2019 Governance, Compensation and Financial Report attached as Annexes A and B to this Prospectus and from the Half Year Report 2020 as Annex C to this Prospectus. Any references in Annexes A, B and C to other pages is a reference to pages included in the Issuer's 2019 Governance, Compensation and Financial Report and the Half Year Report 2020, respectively.

Notice

The financial institutions involved in the issuance and offering of these Bonds are banks, which directly or indirectly have participated, or will participate, in financing transactions and/or other banking business with the Issuer, which are not disclosed herein.

Forward-Looking Statements

This Prospectus may contain forward looking information. Such information is subject to a variety of significant uncertainties, including scientific, business, economic and financial factors. Therefore, actual results may differ significantly from those presented. Investors must not rely on this information for business decisions.

Court, arbitral and administrative proceedings

Givaudan Group companies are involved in various legal and regulatory proceedings of a nature considered typical of its business, including contractual disputes and employment litigation, which are not material in the context of the issue of the Bonds.

Recent Developments

Please refer to the Nine Month Sales 2020 media release dated 8 October 2020 enclosed herein as Annex D.

No material changes since the most recent annual financial statements

Save as disclosed herein, there has been no material adverse change, nor any event involving a prospective material adverse change, in the assets and liabilities, financial position and profits and losses of the Issuer since 31 December 2019.

Responsibility Statement

The Issuer confirms that this Prospectus contains all information regarding the Issuer and the Bonds which is (in the context of the issue of the Bonds) material; such information is true and accurate in all material respects and is not misleading; any opinions, predictions or intentions expressed in this Prospectus on the part of the Issuer are honestly held or made and are not misleading in any material respect; this Prospectus does not omit to state any material fact necessary to make such information, opinions, predictions or intentions (in such context) not misleading in any material respect; and reasonable enquiries have been made to ascertain and to verify the foregoing. The Issuer accepts responsibility accordingly.

Vernier, 6 November 2020

Givaudan SA

By: _____

Ву: _____

Terms of the Bonds

The following is the text of the terms and conditions of the Bonds (each a **Condition**, and together the **Terms of the Bonds**) which will govern the rights and obligations of the Issuer and of each Holder. Capitalised terms not otherwise defined in the Terms of the Bonds shall have the meanings ascribed to them in the Definitions section below.

The Terms of the Bonds issued by Givaudan SA (the **Issuer**) according to the Bond Purchase & Paying Agency Agreement dated 6 November 2020 (the **Agreement**) between the Issuer on the one hand and Credit Suisse AG (**Credit Suisse**) and Zürcher Kantonalbank, acting together with Credit Suisse as joint lead managers, on the other hand, are as follows:

1. Amount and Reopening, Form of the Bonds, Denomination, Custodianship and Transfer of the Bonds

(a) The initial aggregate nominal amount of the Bonds of Swiss francs (CHF) 150,000,000 (in words: one hundred fifty million Swiss francs) (the Aggregate Nominal Amount) is divided into bonds (each a Bond and collectively the Bonds) with denominations of CHF 5,000 (five thousand Swiss francs) per Bond.

The Issuer reserves the right to reopen (the **Reopening**) and increase the Aggregate Nominal Amount at any time and without prior consultation of or permission of the Holders (as defined below) through the issuance of further bonds which will be fungible with the Bonds (i.e. identical especially in respect of the Terms of the Bonds, security number, final maturity and interest rate).

- (b) The Bonds are issued as uncertificated securities (*Wertrechte*) in accordance with art. 973c of the Swiss Code of Obligations. Such uncertificated securities will be entered by the Principal Paying Agent into the main register (*Hauptregister*) of SIX SIS as recognized intermediary for such purposes by the SIX Swiss Exchange. The Bonds will remain in the book-entry system of the SIX SIS until their final redemption. So long as the Bonds are Intermediated Securities (*Bucheffekten*), the Bonds may only be transferred by the entry of the transferred Bonds in a securities account of the transferee.
- (c) The records of SIX SIS will determine the number of Bonds held through each participant in SIX SIS. In respect of Bonds held in the form of Intermediated Securities (*Bucheffekten*), the holders of such Bonds (the **Holders** and, individually, a **Holder**) will be the persons holding the Bonds in a securities account (*Effektenkonto*) which is in their name, or in case of intermediaries (*Verwahrungsstellen*), the intermediaries (*Verwahrungsstellen*) holding the Bonds for their own account in a securities account (*Effektenkonto*) which is in their name.
- (d) The conversion of the uncertificated securities (Wertrechte) into a permanent global note (Globalurkunde) or individually certificated bonds (Wertpapiere) is excluded. Neither the Issuer nor the Holders nor the Principal Paying Agent nor any third party shall at any time have the right to effect or demand the conversion of the uncertificated securities (Wertrechte) into, or the delivery of a permanent global note (Globalurkunde) or individually certificated securities (Wertpapiere).
- (e) Once the uncertificated securities (*Wertrechte*) are registered in the main register (*Hauptregister*) of SIX SIS, the Bonds will constitute intermediated securities (*Bucheffekten*) in accordance with the provisions of the Swiss Federal Intermediated Securities Act (*Bucheffektengesetz*).

2. Interest

The Bonds bear interest from (but excluding) 10 November 2020 (the **Payment Date**) to (and including) the Maturity Date (as defined below) at the rate of 0.150% of their Aggregate Nominal Amount per annum, payable annually in arrear on 10 November of each year (the **Interest Payment Date**), for the first time on 10 November 2021.

When interest is required to be calculated for a period of less than one year, it shall be calculated on the basis of a 360-day year consisting of 12 months of 30 days each.

3. Redemption

(a) Redemption at Maturity

Unless previously redeemed, the Issuer undertakes to repay all outstanding Bonds at par, without further notice on 10 November 2028 (the **Maturity Date**).

(b) Redemption at the Option of the Issuer

Subject to a period of not less than thirty (30) nor more than sixty (60) days' prior notice to the Principal Paying Agent, the Issuer may redeem the Bonds at any time after the Payment Date and prior to the Maturity Date, in whole, but not in part only, at par of their Aggregate Nominal Amount plus accrued interest, if any, on the date determined by the Issuer for early redemption, if eighty-five (85) percent or more of the Aggregate Nominal Amount have been redeemed or purchased and cancelled at the time of such notice.

(c) Purchases

The Issuer may, either directly or indirectly, at any time purchase Bonds at any price, for any purpose, in the open market or otherwise. Any purchase shall be made in accordance with applicable laws or regulations, including applicable stock exchange regulations. Such Bonds may be held, resold or, at the option of the Issuer, surrendered to the Principal Paying Agent for cancellation as set out below.

If purchases are made by public tender, such tender must be available to all Holders alike.

(d) Cancellation

All Bonds which are redeemed or surrendered shall forthwith be cancelled. All Bonds so cancelled shall be forwarded to the Principal Paying Agent and cannot be reissued or resold.

(e) Notice

Where the provisions of this Section 3. provide for the giving of notice by the Issuer to the Principal Paying Agent, such notice shall be deemed to be validly given if made in writing with all required information to the Principal Paying Agent within the prescribed time limit. Such notices shall be announced to the Holders as soon as practicable pursuant to Section 12. Such notices shall be irrevocable.

4. Payments

The amounts required for payments with respect to the Bonds (amounts of interest payments after deduction of the Swiss Withholding Tax of currently 35%) will be made available in good time in freely disposable CHF which will be placed at the free disposal of the Principal Paying Agent on behalf of the Holders. If the due date for any payment by the Issuer does not fall on a Business Day, the Issuer undertakes to effect payment for value the Business Day immediately following such due date and the Holders will not be entitled to any additional sum in relation thereto. All payments with respect to the Bonds will be made to the Holders in CHF without collection costs. No payments with respect to the Bonds shall be made at any office of the Issuer.

The receipt by the Principal Paying Agent of the due and punctual payment of the funds in CHF as above provided shall release the Issuer of its payment obligations under the Bonds to the extent of such payments.

If the Bonds are not redeemed when due, interest shall continue to accrue until (and including) the day when the Bonds are redeemed.

If, at any time during the life of the Bonds, the Principal Paying Agent shall resign or become incapable of acting as Principal Paying Agent or as Holders' Representative (as defined in Section 5. (b)) as contemplated by these Terms of the Bonds or shall be adjudged bankrupt or insolvent, the Principal Paying Agent may be substituted by a duly licensed major Swiss bank or branch of a major foreign bank chosen by the Issuer. In the event of such a replacement of the Principal Paying Agent, all references to the Principal Paying Agent shall be deemed to refer to such replacement.

Notice of such a replacement shall be published in accordance with Section 12.

5. Status of the Bonds and Negative Pledge

(a) Status of the Bonds

The Bonds constitute direct, unconditional, unsubordinated and, subject to Section 5. (b), unsecured obligations of the Issuer which will at all times rank *pari passu* among themselves and, subject as aforesaid, at least *pari passu* with all other present and future unsecured and unsubordinated obligations of the Issuer, save for such obligations as may be preferred by statute, all limited by provisions of law that are both mandatory and of general application.

(b) Negative Pledge

So long as any of the Bonds remain outstanding the Issuer will not hereafter secure, by any mortgage, charge, pledge, lien or other encumbrance, on any of its present or future undertaking or assets (i) any Obligation of the Issuer or any other person or (ii) any guarantee or indemnity in respect of any Obligation of the Issuer or any other person without at the choice of the Issuer either at the same time securing the Bonds equally and rateably therewith to the satisfaction of Credit Suisse in its role as Holders' representative) or providing other security therefor which the Holders' Representative in its absolute discretion shall deem satisfactory or as shall be approved by an extraordinary resolution of the Holders.

For the purpose of this Section 5., **Obligation** means any present or future indebtedness evidenced by bonds, debentures or other securities which are quoted or traded for the time being on any stock exchange or other organised market for securities which is denominated or contains a right or requirement for any payment in respect thereof to be made in any currency.

6. Sale, Dissolution, Merger and Reorganisation

In the event of

- (a) a sale or assignment of all or substantially all of the assets of the Issuer; or
- (b) a dissolution or merger involving the Issuer and as a result of which the Issuer is not the subsisting company, unless the successor company takes on all the Issuer's liabilities in respect of the Bonds; or
- (c) a reorganisation of the Issuer which gives rise to a reduction of all or substantially all assets or in all or substantially all commercial activities of the Issuer,

and in so far as the relevant action has a material adverse effect on the capacity of the Issuer to meet its obligations under the Terms of the Bonds, the Holders' Representative shall be entitled, but not obliged, to declare on behalf of the Holders that all outstanding Bonds, including accrued interest thereon, if any, shall reach maturity forthwith and shall be redeemable and payable at their par value, unless the Holders' Representative considers the situation of the Holders as being adequately protected based on securities created or other steps taken by the Issuer.

The Issuer shall inform the Holders' Representative in good time and in full of any proceedings which could bring about the events under (a) to (c), so that the Holders' Representative may thereupon make an assessment according to (i) and (ii) above.

Principal and interest accrued shall become due on receipt of a notice in writing sent by the Holders' Representative to the Issuer, unless the reason for giving such notice has previously ceased to exist.

7. Events of Default

The Holders' Representative may on behalf of the Holders give notice to the Issuer that the Bonds are, and they shall accordingly immediately become, due and repayable at their principal amount, including accrued interest thereon, if any of the following events (each event an **Event of Default**) occurs and is continuing:

- (a) if default is made for a period of 14 days or more in the payment of any principal or interest on the Bonds or any of them; or
- (b) if:
 - (i) an order is made for winding-up of the Issuer and is not set aside within 90 days of the date of such order or pursuant to an appeal lodged within 14 days of the date of such order; or
 - (ii) an effective resolution is passed for the winding-up of the Issuer, except a winding-up of the Issuer the substantive terms of which have previously been approved in writing by the Holders' Representative; or
- (c) if the Issuer stops payment of its debts or ceases to carry on its business or a major part thereof unless the cessation is for the purpose of a reconstruction or amalgamation the substantive terms of which have previously been approved in writing by the Holders' Representative; or
- (d) if:
 - (i) an encumbrancer takes possession of, or any administrative or other receiver or any manager is appointed for, the whole or substantially all of the undertaking or assets of the Issuer; or
 - (ii) a distress or execution is levied or enforced upon or sued out against all or substantially all of the chattels or property of the Issuer, which is not discharged within 90 days; or
- (e) if the Issuer is declared in suspension of payments; or
- (f) if:
 - (i) any indebtedness for Moneys Borrowed (as defined below) of the Issuer shall be or be declared due and payable prior to the date on which the same would otherwise become due and payable by reason of the occurrence of a default on the part of the Issuer in relation thereto; or
 - (ii) the Issuer defaults in the repayment of any indebtedness for Moneys Borrowed at the maturity thereof or at the expiration of any applicable grace period; or
 - (iii) any guarantee or any indebtedness for Moneys Borrowed given by the Issuer shall not be paid when due and called upon or at the expiry of any applicable grace period,

save (x) in any such case where there is a *bona fide* dispute as to whether payment or repayment is due or (y) where the amount of the indebtedness for Moneys Borrowed in respect of which default is made does not exceed CHF 40,000,000 or its then equivalent in other currencies; or

(g) if default is made by the Issuer in the performance or observance of any material obligation, condition or provision binding on it under the Bonds (other than any obligation for the payment of principal or interest) and, except where such default is not capable of remedy (in which case the Bonds will, if the Holders' Representative has so certified as aforesaid, immediately become due and repayable), such default continues for 60 days after notice thereof by the Holders' Representative to the Issuer requiring the same to be remedied.

The Issuer undertakes to inform the Holders' Representative without delay if any event mentioned under para. (b) through (g) has occurred and to provide the Holders' Representative with all necessary documents and information in connection therewith.

Moneys Borrowed means (a) borrowed moneys and (b) liabilities under any bond, note, bill, debenture, loan stock or other security issued in respect of acceptance credit facilities or as consideration for assets or services but excluding such liabilities incurred in relation to the acquisition of goods or services in the ordinary course of trading.

8. Redemption at the option of Holders (Change of Control)

The Holders shall be entitled during the period beginning on 10 November 2020 and ending on the 180th day (including) prior to 10 November 2028 to require the redemption of the Bonds upon occurrence of a Change of Control Event (as defined below); whereas the Issuer undertakes to duly inquire the occurrence of a Change of Control Event.

If a Change of Control Event is deemed to have occurred, then each Holder is entitled to require the Issuer to redeem the Bonds at the Put Amount (as defined below) on the Put Date (as defined below); the Issuer may instead of redeeming the Bonds choose to purchase (or procure the purchase of) that Bond on the Put Date at the Put Amount.

Promptly upon the occurrence of a Change of Control Event, the Issuer shall give notice (a **Change of Control Notice**) to the Holders in accordance with Section 12. specifying the nature of the Change of Control Event and the procedure for exercising the option pursuant to this Section 8.

In this Section 8. the terms below shall have the following meaning:

A **Change of Control Event** shall be deemed to have occurred if according to publications based on stock exchange or similar requirements any person or any persons acting in concert or any person or persons acting on behalf of any such person(s) (the **Relevant Person**) at any time directly or indirectly own(s) or acquire(s) more than 50% of the voting rights of the Issuer whether exercisable or not (thereafter the **Change of Control**) and if the Issuer, within the Change of Control Period (as defined below), either (i) obtains a debt rating which is below an Investment Grade Rating (as defined below) or (ii) does not obtain an Investment Grade Rating for the Bonds. A Change of Control Event shall be deemed to have occurred as soon as one of the rating actions mentioned under (i) or (ii) above has taken place.

Investment Grade Rating means a credit rating of at least Baa3 by Moody's Investors Services, a division of Moody's Corporation (or any successor entity) or of at least BBB– by S&P Global Ratings Europe Limited, a division of The McGraw-Hill Companies Inc. (or any successor entity).

Change of Control Period means the period ending 90 days after the occurrence of a Change of Control Event;

Put Date means the 30th day after the end of the Put Exercise Period (as defined below).

Put Amount means the nominal amount of the Bonds registered for redemption with the Principal Paying Agent by or on behalf of the Holders multiplied by the Relevant Value (as defined below) of the Bonds, plus any interest (or, where purchased, an amount equal to such interest) accrued up to the Determination Date (as defined below).

Determination Date means 11:00 a.m. (CET) at the 5th Business Day prior to the Put Date.

Mid-Market Price means the arithmetic middle of the bid and offer price of the Reference Bond at the SIX Swiss Exchange on the Determination Date. If a Mid-Market Price is not available the Holders' Representative will determine the Mid-Market Price taking into consideration the last paid price of the Reference Bond at the SIX Swiss Exchange.

Reference Bond means the 0.000% Swiss Government Bond due 22 June 2029 (ISIN: CH0224397346), or if such Reference Bond is no longer in issue such other Swiss Government bond with a maturity date closest to the Maturity Date of the Bonds the Holders' Representative or, after prior consultation and with the consent of the Holders' Representative, a leading investment bank of international standing selected by the Issuer may reasonably determine to be appropriate as a substitute for the Reference Bond.

Relevant Yield means the yield of the Reference Bond based on the Mid-Market Price plus a spread of 0.200% on the Determination Date.

Relevant Value means the value of the Bonds calculated by the Holders' Representative on the Determination Date expressed as a percentage (rounded to four decimal places, 0.00005 being rounded upwards) and based on (i) the Relevant Yield, (ii) the remaining life of the Bonds until the Maturity Date and (iii) the interest rate of the Bonds.

To exercise the option to require redemption of a Bond under this Section 8 the Principal Paying Agent must receive at its Specified Office a duly completed notice of exercise in a form and with a contents acceptable to it (**Put Notice**) by or on behalf of the Holder on any Business Day falling within the period starting at the Change of Control Event and ending on the 30th Day after the Change of Control Event (the **Put Exercise Period**). Any amounts shall be payable against presentation of a Put Notice and surrender of the relevant Bond by book entry in accordance with applicable law and applicable rule of the Clearing System and relevant instructions of the Principal Paying Agent. The Issuer shall redeem or, at the option of the Issuer, purchase (or procure the purchase of) the relevant Bond on the 30th day after the end of the Put Exercise Period.

A Put Notice, once given, shall be irrevocable.

If, at the end of the Put Exercise Period, Holders representing more than two thirds of the nominal amount of the Bonds have exercised their option under this Section 8 the Issuer has the right to redeem the remaining Bonds at the Put Amount within 30 days after the end of the Put Exercise Period provided that the applicable legal requirements are met.

9. Substitution

The Issuer may without the consent of the Holders, at any time substitute itself in respect of all rights and obligations arising under or in connection with the Bonds with any Swiss legal entity of which all shares carrying voting rights are directly or indirectly held by the Issuer (the **New Issuer**), provided that the Issuer has issued an irrevocable and unconditional guarantee as per art. 111 of the Swiss Code of Obligations in respect to the obligations of the New Issuer under the Bonds in form and content reasonably satisfactory to the Holders' Representative.

Any substitution shall be published in accordance with Section 12.

In the event of such substitution, any reference to the Issuer shall be deemed to refer to the New Issuer.

10. Prescription

In accordance with Swiss law, claims for interest payments shall become time-barred after a period of five (5) years and claims for the repayment or redemption of Bonds after a period of ten (10) years, calculated from their respective due dates.

11. Listing

Application will be made for the admission to trading and listing of the Bonds on the SIX Swiss Exchange.

The Issuer will use reasonable endeavors to have the Bonds listed on the SIX Swiss Exchange and to maintain such listing during the whole duration of the Bonds.

12. Notices

All notices regarding the Bonds shall be published by Credit Suisse on behalf and at the expense of the Issuer (i) on the internet site of the SIX Swiss Exchange (where notices are currently published under the address www.six-group.com/en/products-services/the-swiss-stock-exchange/market-data/news-tools/official-notices. html) or (ii) otherwise in accordance with the regulations of the SIX Swiss Exchange.

13. Governing Law and Jurisdiction

The Terms of the Bonds and the Bonds shall be governed by and construed in accordance with the substantive laws of Switzerland (i.e. without regard to the principles of conflict of laws).

Any dispute which might arise based on the Terms of the Bonds and the Bonds shall be settled in accordance with Swiss law and shall fall within the jurisdiction of the Ordinary Courts of the Canton of Zurich, Switzerland, venue being Zurich.

The above-mentioned jurisdiction is also exclusively competent for the declaration of cancellation of Bonds.

The Issuer shall be discharged by and to the extent of any payment made to a Holder recognised as creditor by an enforceable judgement of a Swiss court.

14. Role of Credit Suisse

Credit Suisse has been appointed by the Issuer as the Principal Paying Agent and as the Listing Agent with respect to the Bonds and it will or may also act on behalf of or for the benefit of the Holders as Holders' Representative, but only in such cases stated explicitly in these Terms of the Bonds. In any other cases, the Holders' Representative is not obliged to take or to consider any actions on behalf of or for the benefit of the Holders.

The Holders' Representative may consult with the Holders by way of calling a Holders' meeting pursuant to the Swiss Code of Obligations prior to taking a decision pursuant to Section 6., Section 7. and Section 8.

It is expressly agreed that all actions taken and any agreements or waivers or authorisations made by Credit Suisse in any of its roles under this Section 14. shall be, subject to the Terms of Bonds, be definitive and irrevocable and bind all parties without any necessity to obtain any confirmation or registration whatsoever.

15. Amendment to the Terms of the Bonds

The Terms of the Bonds may be amended by agreement between the Issuer and the Holders' Representative on behalf of the Holders provided that such amendment is of a formal, minor or technical nature, is made to correct a manifest error and is not prejudicial to the interests of the Holders. Notice of any such amendment shall be published in accordance with Section 12.

16. Severability

If at any time one or more of the provisions of the Terms of the Bonds is or becomes unlawful, invalid, illegal or unenforceable in any respect under any law, the validity, legality and enforceability of the remaining provisions shall not be in any way affected or impaired thereby.

17. Definitions

Business Day means a day (other than a Saturday or a Sunday) on which commercial banks are open the whole day for business in Zurich.

Listing Agent means Credit Suisse, appointed as recognized representative pursuant to art. 58a of the listing rules of the SIX Swiss Exchange to file the listing application (including the application for provisional admission to trading) for the Bonds with the SIX Swiss Exchange.

Principal Paying Agent means Credit Suisse in its function as principal paying agent.

SIX SIS means SIX SIS Ltd, the Swiss clearing and settlement organisation, Baslerstrasse 100, 4600 Olten, or any successor organisation accepted by the SIX Swiss Exchange.

SIX Swiss Exchange means SIX Swiss Exchange Ltd, Hardturmstrasse 201, 8005 Zurich (P.O. Box, 8021 Zurich) or any successor exchange.

Specified Office means Credit Suisse AG, Dept. MOAG 34, Paradeplatz 8, 8001 Zurich (P.O. Box, 8070 Zurich).

Information on the Issuer

Name, registered office, head office

Givaudan SA (Givaudan AG, Givaudan Ltd) is a stock corporation with limited liability (*Aktiengesellschaft*), in accordance with art. 620 et seq. of the Swiss Code of Obligations. The Issuer is registered with the commercial register of the Canton of Geneva, Switzerland, under the number CH-660-0028929-4, its registered head office and administrative headquarters being at 5, chemin de la parfumerie, 1214 Vernier, Switzerland.

Legislation, Legal form

Stock corporation with limited liability (Aktiengesellschaft), in accordance with art. 620 et seq. CO. Swiss law.

Articles of Association

The articles of association of Givaudan SA. are dated March 2015. According to article 2 the object is as follows:

- 1. The purpose of the corporation is to hold interests in enterprises which:
 - a. manufacture and trade in fragance and flavour natural and synthetic raw materials or mixtures thereof as well as any other related products;
 - b. provide services in connection with the use of such products;
 - c. conduct technical and scientific research and development in connection with such products, the manufacture and use thereof and to acquire or file applications for and to exploit any trademarks, patents, licences, manufacturing processes and formulae.
- 2. The corporation may on incidental basis also conduct such activities itself.
- 3. The corporation may open branches and subsidiaries in Switzerland and abroad, and may acquire participations in other companies, either in Switzerland or abroad.
- 4. The corporation may acquire, hold, exploit and sell real estate and intellectual property rights.
- 5. The corporation may also engage in and carry out any commercial, financial or other activities which are related to the purpose of the corporation.

Group Structure and Principal Activities

Givaudan SA is the parent company of the Givaudan Group.

Givaudan is in a strong position to capitalise on their distinct leading capabilities to continue to outperform the underlying market growth. This strength is underpinned by their long-standing relationships with the leading food, beverage, household, personal care and fine fragrance manufacturers around the world. Their global reach, the diversity and creativity of their teams coupled with their customer-servicing model ensures it have the right people in the local markets to further build, develop and sustain their privileged relationships with global, regional and local customers.

For more information and the structure of the Givaudan Group, please refer to Annex A – Corporate Governance.

Board of Directors

For information on the Board of Directors, please refer to Annex A - Corporate Governance, page 4 ff.

Members of the Executive Committee

For information on the Members of the Corporate Executive Committee, please refer to Annex A – Corporate Governance, page 12 ff.

Business Address

The business address of the member of the board of directors and the executive committee is Givaudan SA, 5, chemin de la parfumerie, 1214 Vernier.

Independent auditors

Deloitte SA Route de Pré-Bois 20 Case Postale 1808 CH-1215 Genève 15

The auditors are subject to re-election at the Annual General Meeting every year. Deloitte SA has been the Group's auditor since 2009.

Capital Structure

For information on the capital structure, please refer to Annex A - Corporate Governance, page 3 ff.

Significant Shareholders

For information on the significant shareholders, please refer to Annex A - Corporate Governance, page 3.

Taxation

The following discussion is a summary of certain material Swiss tax considerations. The discussion bases on legislation as of the date of this Prospectus. It does not aim to be a comprehensive description of all the Swiss tax considerations that may be relevant for a decision to invest in Bonds. The tax treatment for each investor depends on the particular situation. All investors are advised to consult with their professional tax advisors as to the respective Swiss tax consequences of the purchase, ownership, disposition, lapse, exercise or redemption of Bonds in light of their particular circumstances.

Swiss Federal Withholding Tax

Each payment of interest on the Bonds as well as payments which qualify as interest for Swiss withholding tax purposes (such as a potential issue discount or repayment premium, but not the repayment of principal) will be subject to deduction of 35 per cent. Swiss federal withholding tax (*Verrechnungssteuer*) by the Issuer.

A holder of a Bond who resides in Switzerland and who at the time a taxable payment on the Bond is due is the beneficial owner of the taxable payment and, in the case of a holder who is an individual holding the Bond privately, duly reports the gross taxable payment in his or her tax return, and, in the case of a holder who is a legal entity, or who is an individual, holding the Bond as part of a business situated in Switzerland, for which he or she is required to keep accounting books, includes such payment as earnings in the income statement, is entitled to a full refund of or a full tax credit for the Swiss federal withholding tax, provided that certain other conditions are met.

A holder of a Bond who is resident outside Switzerland and who during the taxation year has not engaged in a trade or business carried on through a permanent establishment or fixed place of business in Switzerland and at the time a taxable payment on the Bond is due is the beneficial owner of the taxable payment may be able to claim a full or partial refund of the Swiss federal withholding tax by virtue of the provisions of a double taxation treaty, if any, between Switzerland and the country of residence of the holder.

Swiss Federal Stamp Taxes

The issue and redemption of Bonds by the Issuer are not subject to Swiss federal stamp duty on the issue of securities.

Purchases or sales of Bonds where a Swiss domestic bank or a Swiss domestic securities dealer (as defined in the Swiss federal stamp duty act) is a party, or acts as an intermediary, to the transaction may be subject to Swiss federal stamp duty on dealings in securities at a rate of up to 0.15 per cent. of the purchase price of the Bonds. Where both the seller and the purchaser of the Bonds are non-residents of Switzerland or the Principality of Liechtenstein, no Swiss federal stamp duty on dealing in securities is payable.

Income Taxation on Principal or Interest

(i) Bonds held by non-Swiss holders

Payments by the Issuer of interest and repayment of principal to, and gain realized on the sale or redemption of Bonds by, a holder of Bonds who is not a resident of Switzerland and who during the relevant taxation year has not engaged in a trade or business through a permanent establishment or a fixed place of business in Switzerland to which the Bonds are attributable and who is not subject to income taxation in Switzerland for any other reason will not be subject to any Swiss federal, cantonal or communal income tax.

(ii) Bonds held by Swiss holders as private assets

An individual who resides in Switzerland and privately holds a Bond is required to include all payments of interest received on such Bond as well as an original issue discount or a repayment premium in his or her personal income tax return for the relevant tax period and is taxable on the net taxable income (including the payment of interest on the Bond) for such tax period at the then prevailing tax rates.

Swiss resident individuals who sell or otherwise dispose of privately held Bonds realize either a tax-free private capital gain or a non-tax-deductible capital loss.

(iii) Bonds held as Swiss business assets

Individuals who hold Bonds as part of a business in Switzerland and Swiss-resident corporate taxpayers and corporate taxpayers residing abroad holding Bonds as part of a permanent establishment or fixed place of business in Switzerland are required to recognize the payments of interest and any capital gain or loss realized on the sale or other disposition of such Bonds in their income statement for the respective tax period and will be taxable on any net taxable earnings for such tax period. The same taxation treatment also applies to Swiss-resident individuals who, for income tax purposes, are classified as "professional securities dealers" for reasons of, inter alia, frequent dealings and leveraged transactions in securities.

International Automatic Exchange of Information in Tax Matters

Switzerland has concluded a multilateral agreement with the European Union (**EU**) on the international automatic exchange of information (**AEOI**) in tax matters (the **AEOI Agreement**). This AEOI Agreement became effective as of 1 January 2017, and applies to all 28 member states as well as Gibraltar. Furthermore, on 1 January 2017, the multilateral competent authority agreement on the automatic exchange of financial account information and, based on such agreement, a number of bilateral AEOI agreements with other countries became effective. Based on this AEOI Agreement and the bilateral AEOI agreements and the implementing laws of Switzerland, Switzerland collects data in respect of financial assets, which may include Bonds, held in, and income derived thereon and credited to, accounts or deposits with a paying agent in Switzerland for the benefit of residents in a EU member state or a treaty state from 2017, and exchanges it since 2018. Switzerland has signed and is expected to sign further AEOI agreements with other countries, which have become effective on 1 January 2018 or, subject to ratification, will become effective at a later date. A list of the AEOI agreements of Switzerland in effect or signed and becoming effective can be found on the website of the State Secretariat for International Finance (SIF).

Corporate Governance

The contents of this Annex A represents an excerpt from pages 1 to 17 of the Issuer's 2019 Governance, Compensation and Financial Report; hence, any references to a page or pages not included in this Annex A will refer to respective page(s) in the Issuer's 2019 Governance, Compensation and Financial Report.

Governance report

In this section

- 2 Group structure and shareholders
- 3 Capital structure
- 4 Board of Directors
- **12** Executive Committee
- 15 Compensation, shareholdings and loans
- 15 Shareholders' participation
- 16 Change of control and defence measures
- 16 Auditors
- 17 Information policy

Corporate governance Ensuring proper checks and balances

The Governance report is aligned with international standards and has been prepared in accordance with the 'Swiss Code of Obligations', the 'Directive on Information Relating to Corporate Governance' issued by the SIX Swiss Exchange and the 'Swiss Code of Best Practice for Corporate Governance' issued by economiesuisse.

The internal corporate governance framework is based on Givaudan SA's Articles of Incorporation. The 'Board Regulations of Givaudan SA', the Company's organisational regulation, further clarifies the duties, powers and regulations of the governing bodies of the Company.

Except when otherwise provided by law, the Articles of Incorporation and Givaudan's Board Regulations, all areas of management are fully delegated by the Board of Directors, with the power to sub-delegate to the Chief Executive Officer, the Executive Committee and its members. The Board Regulations of Givaudan also specifies the duties and the functioning of its four Board Committees.

The Articles of Incorporation, Board Regulations of Givaudan and other documentation regarding Givaudan's principles of corporate governance can be found on our website.

Q www.givaudan.com - our company corporate governance - rules and policies

1. Group structure and shareholders

1.1 Group structure 1.1.1 Description of the issuer's operational Group structure

Givaudan SA, the parent company of the Givaudan Group, with its registered corporate headquarters at 5 Chemin de la Parfumerie, 1214 Vernier, Switzerland ('the Company'), is a 'société anonyme', pursuant to art. 620 et seq. of the Swiss Code of Obligations. It is listed on the SIX Swiss Exchange under security number 1064593, ISIN CH0010645932.

The Company is the global leader in the flavour and fragrance industry, offering its products to global, regional and local food, beverage, consumer goods, fragrance and cosmetics companies. The Company operates around the world and has two principal divisions: Flavour and Fragrance. The Flavour Division consists of four business units: Beverages, Dairy, Savoury and Sweet Goods. The Fragrance Division has three business units: Fine Fragrances, Consumer Products, as well as Fragrance Ingredients and Active Beauty.

Both divisions have a sales and marketing presence in all major countries and markets as well as Research and Development organisations. They share resources and knowledge in the areas of research and consumer understanding, where applicable. Corporate functions include Finance, Procurement, Science and Technology, Legal, Compliance and Communications, Human Resources (HR) as well as Givaudan Business Solutions (GBS). GBS provides best-in-class internal processes and services in the areas of Finance, Controlling, HR, Procurement, Supply Chain, Environment, Health & Safety (EHS), Enterprise Data Management, Information Management and Technology (IM&T), Sustainability and Continuous Improvement.

1.1.2 Listed companies within the scope of consolidation

The Company does not have any publicly listed subsidiaries.

1.1.3 Unlisted companies within the scope of consolidation

The list of principal consolidated companies, their domiciles and the shareholding is presented on page 89, in note 33 to the 2019 consolidated financial statements. Note 1 to the consolidated financial statements as well as note 3 to the statutory financial statements offer more details regarding the structure of the Group. All unlisted subsidiaries are wholly-owned, unless otherwise indicated in notes 3 and 5 to the statutory financial statements mentioned above. The 2019 Financial report is in English and can be downloaded on the Company website.

Q www.givaudan.com - investors - online annual report download centre - 2019 Governance, Compensation and Financial report

1.2 Significant shareholders

To the knowledge of the Company, the following shareholders were the only shareholders holding more than 3% of the share capital of Givaudan SA as at 31 December 2019 (or as at the date of their last notification under article 20 of the Stock Exchange Act):

Significant shareholders

2019	in %	
Beneficial owners		
William H. Gates III and Melinda French Gates	13.86	
BlackRock, Inc.	5.06	
MFS Investment Management	5.04	
Nominees		
Nortrust Nominees Limited*	15.07	
Chase Nominees Limited*	7.21	
Bangue Pictet & Cie SA**	4.45	

Voting rights for the shares held by Nortrust Nominees Limited and Chase

Nominees Limited need to be exercised in accordance with clients' instructions. The shares held by Banque Pictet & Cie SA bear no voting rights.

The notifications can be viewed on the following site:

www.six-swiss-exchange.com - market data - shares -Q givaudan - overview - significant shareholders

The Company has not entered into any shareholder agreements with any of its significant shareholders.

1.3 Cross-shareholdings

The Company does not have any cross-shareholdings with any other company.

2. Capital structure

2.1 Capital on the disclosure deadline

Ordinary share capital

As at 31 December 2019, the Company's ordinary share capital amounted to CHF 92,335,860 fully paid in and divided into 9,233,586 registered shares with a par value of CHF 10.00 each. The market capitalisation of the Company at 31 December 2019 was CHF 27,986,999,166.

2.2 Authorised and conditional capital in particular Authorised share capital

The Company does not have any authorised share capital.

Conditional share capital

As per article 3b of the Company's Articles of Incorporation, the Company's share capital can be increased by:

- issuing up to 463,215 shares (CHF 4,632,150) through the exercise of option or conversion rights granted in connection with bond issues of Givaudan SA or a Group company
- issuing up to 161,820 shares (CHF 1,618,200) through the exercise of option rights granted to employees and/or the members of the Board of Directors of the Group
- issuing up to 123,163 shares (CHF 1,231,630) through the exercise of warrants granted to the shareholders of Givaudan SA.

The conditional share capital amounts to a maximum of CHF 7,481,980, which equates to 8.1% of the existing share capital.

The subscription rights of the shareholders are excluded in cases a) and b) above. The Board of Directors is authorised to exclude the shareholders' preferential right to subscribe to bonds if the purpose is to finance acquisitions or to issue convertible bonds or warrants on the international capital market. In that case, the bonds or warrants must be offered to the public at market conditions, the deadline for exercising option rights must be not more than six years and the deadline for exercising conversion rights must be not more than 15 years from the issue of the bond or warrants and the exercise or conversion price for new shares must be at a level corresponding at least to the market conditions at the time of issue.

The Company's Articles of Incorporation can be found on our website.

Q www.givaudan.com - our company - corporate governance rules and policies

The acquisition of shares through the exercise of option or conversion rights and the transfer of such shares are subject to restrictions as described in section 2.4.

2.3 Changes in capital

The information regarding the year 2017 is available in notes 8 and 9 to the statutory financial statements of the 2017 Financial report. Details of the changes in equity for the years 2018 and 2019 are given in notes 8 and 9 to the statutory financial statements of the 2019 Financial report.

Q www.givaudan.com - media - publications

2.4 Shares and participation certificates

The Company has one class of shares only. All shares are registered shares with a par value of CHF 10.00 each. Subject to the limitations described below, all shares have the same rights in all respects. Every share gives the right to one vote and to an equal dividend.

2.5 Dividend-right certificates

Other than the registered shares, dividend-right certificates and participation certificates do not exist.

2.6 Limitations on transferability and nominee registrations

2.6.1 Limitations on transferability for each share category; indication of statutory group clauses and rules for granting exceptions

At the Annual General Meeting of shareholders on 20 March 2014, the previously existing registration and voting rights restrictions were abolished. Today, the Company no longer has limitations on transferability of shares.

2.6.2 Reasons for granting exceptions in the year under review

This is not applicable because the Company has no limitations on transferability of shares.

2.6.3 Permissibility of nominee registrations; indication of any percent clauses and registration conditions

Subject to the provisions mentioned in the next paragraph, registration with voting rights in the Company's share register is conditional on shareholders declaring that they have acquired the shares in their own name and for their own account.

Based on a regulation of the Board of Directors, nominee shareholders may be entered with voting rights in the share register of the Company for up to 2% of the share capital without further condition, and for more than 2% if they undertake to disclose to the Company the name, address, nationality and number of shares held by the beneficial owners.

2.6.4 Procedure and conditions for cancelling statutory privileges and limitations on transferability

Limitations on transferability and nominee registrations may be changed by a positive vote of the absolute majority of the share votes represented at a shareholders' meeting.

2.7 Convertible bonds and warrants/options

There are no bonds or warrants outstanding that are convertible into shares of Givaudan SA.

3. Board of Directors

According to Givaudan's Articles of Incorporation, the Board of Directors may consist of between seven and nine members.

Membership of the Board is composed in such a way as to ensure it possesses all the competencies required to execute its strategic oversight and control over Givaudan.

Given the Company's business and its current strategy of 'Responsible growth. Shared success.', the most relevant and important required competencies include:

- in-depth knowledge of the flavour and fragrance industry
- international senior business leadership
- strategy setting and implementation and risk management
 financial expertise
- innovation and technology (including digital)
- sales and marketing
- regulatory affairs.

The Board's knowledge and diversity of experience are important assets in leading a company of Givaudan's size in a complex and fast-changing environment.

Each of the seven Board members has an in-depth knowledge of his or her relevant areas of expertise. Together, they ensure that the Company has all the competencies required.

The Board regularly reviews the list of competencies, including with the help of external expert advisors, and uses existing and required competencies as a basis for its succession planning. In 2019, the Board has evaluated the long-term skill matrix and has started the search for additional Board members in order to guarantee a smooth transition upon retirement of current Board members over the next couple of years.

At the Annual General Meeting in March 2019, Calvin Grieder was re-elected as Chairman. Prof. Dr-Ing Werner Bauer was re-appointed Vice-Chairman by the Board.

3.1 Members of the Board of Directors

As of 31 December 2019, the following were members of the Board of Directors:

Calvin Grieder Chairman

In 1980, Calvin Grieder started his career as Marketing Manager with Georg Fischer Ltd in Switzerland and continued in various executive positions at Swiss and German companies including Swiss Industrial Company (SIG) Ltd and Swisscom Telecom Ltd, where he served as Head of the Mobile and Internet business and Member of the Executive Board. He was CEO of the international engineering group Bühler from 2001 to 2016.

Calvin Grieder holds the following mandate in a company quoted on an official stock exchange: member of the Board of SGS SA. He holds the following mandates in companies that are non-quoted: Chairman of the Boards of Bühler Group and AWK Group AG, owner of Carivel7 AG, member of the Board of ETH Juniors



- Engineer
 Swiss national, born
- in 1955 in the USA Non-executive
- First elected in 2014
- Chairman since 2017

and the advisory Board of ETH D-MAVT, member of the Board of Trustees of Avenir Suisse, and member of the Foundation Board of the Swiss Future Fund (until November 2019).

Calvin Grieder holds a Master of Science from the ETH Zurich and has completed an Advanced Management Program (AMP) at Harvard University.

Prof. Dr-Ing. Werner Bauer Vice-Chairman

Prof. Dr-Ing. Werner Bauer started his career as a university professor in chemical engineering at the Technical University in Hamburg, Germany. After serving as the Director of the Fraunhofer Institute for Food Technology & Packaging and as Professor in Food Bioprocessing Technology at the Technical University of Munich from 1985 to 1990, he joined Nestlé as Head of the Nestlé Research Centre in Lausanne in 1990. After heading commercially Nestlé South and East Africa he joined general management as Executive Vice-President in 2002, responsible for technical, production, environment and R&D. In 2007 he became Chief Technology Officer and Head of



- Businessman
 German & Swiss national, born in 1950
- Non-executive
 First elected 2014

Innovation, Technology, Research and Development, a position from which he retired in September 2013.

Prof. Bauer holds the following mandates in companies that are quoted on an official stock exchange: member of the Boards of Lonza Group AG and SIG Combibloc AG. He holds the following mandates in companies that are non-quoted: Chairman of the Board of Trustees of the Bertelsmann Foundation, vicechairman of the Board of Bertelsmann SE & Co. KGaA.

Prof. Dr-Ing. Werner Bauer received a Diploma and a PhD in Chemical Engineering from the University Erlangen-Nürnberg in Germany.

Victor Balli Director

Victor Balli started his professional career in 1985, working as a Financial Analyst & Business Development Manager with EniChem International SA in Zurich and Milan. From 1991 to 1995, he worked as a Principal with Adinvest AG, a corporate finance advisory company with offices in Zurich. San Francisco. New York. and London. Victor Balli held various positions at Minibar between 1996 and 2005, most recently as Chief Executive Officer EMEA as of 2005. From 2007 to 2018 Victor Balli was Chief Financial Officer and member of the Executive Committee of Barry Callebaut AG.

Victor Balli holds the following mandates in companies that are quoted on an official stock exchange: member of the Boards of KWS Saat SE, Ceva Logistics AG and SIKA AG.



- › Businessman
- Swiss national, born in 1957
- › Non-executive
- › First elected in 2016

He holds the following mandates in companies that are non-quoted: Member of the Boards of the Federal Audit Oversight Authority, Hemro AG and the Supervisory Board of Louis Dreyfus Company Holding B.V.

Victor Balli has a Masters in Economics from the University of St. Gallen and a Masters in Chemical Engineering from the Swiss Federal Institute of Technology in Zurich.

Lilian Biner

Lilian Biner has senior management experience from retail and consumer goods companies. These posts have most recently included Chief Financial Officer and Executive Vice President with Axel Johnson AB in 2007 and Head of Strategic Pricing for Electrolux Major Appliances Europe, a company she joined in 2000 as head of HR and Organisational Development.

Lilian Biner holds the following mandates in companies that are quoted on an official stock exchange: Chairman of the Board of Cloetta AB, member of the Boards of LE Lundbergföretagen and Carlsberg A/S.

She holds the following mandates in companies that are non-quoted:

member of the Boards of a-connect (group) ag and Scania AB (since May 2019).

Lilian Biner is a graduate of the Stockholm School of Economics.

Michael Carlos

Michael Carlos started his career with Givaudan in 1984 as General Manager in Hong Kong. He became Head of the European Creative Centre in Argenteuil in 1992 where he was in charge of integrating the creative resources from Givaudan and Roure. In 1999, he was appointed Global Head of Consumer Products and then President of the Fragrance Division in 2004, a position from which he retired in 2014.

Michael Carlos held the following mandate in a company quoted on an official stock exchange: until February 2019, member of the Board of Deinove SA. He also holds the

- Businessman
 French national,
- born in 1950
- › Non-executive
- › First elected 2015

following mandates: Chairman of the International Fragrance Association (IFRA), member of the Boards of Manus Bio Inc. and Scent Design SA.

Michael Carlos holds an MBA from the Indian Institute of Management and a degree in chemical engineering from the Indian Institute of Technology.

Ingrid Deltenre Director

Ingrid Deltenre has held several executive positions in the press and media including Director of Publisuisse from 1999 to 2004, and Director of the leading public TV broadcaster in German-speaking Switzerland, Schweizer Fernsehen, from 2004 to 2009. In 2010, she became Director General of the Geneva-based European Broadcasting Union (EBU), a position she held until June 2017.

She holds the following mandates in companies that are quoted on an official stock exchange: member of the Board of Banque Cantonale Vaudoise, member of the Supervisory Board of Deutsche Post/DHL, and member of the Board of Sunrise. ve g 4.

Businesswoman
 Dutch & Swiss

national, born in 1960

- Non-executive
- › First elected 2015

She also is a member of the board of Agence France Presse, the President of the Executive Committee of the Executive MBA of the University of Zurich and a member of the Foundation Board Schweizer Berghilfe.

Ingrid Deltenre holds a Master of Arts and a Bachelor of Arts in Journalism and Educational Sciences from the University of Zurich.

Thomas Rufer

Thomas Rufer joined Arthur Andersen in 1976, where he held several positions in audit and business consulting (accounting, organisation, internal control and risk management). He was Country Managing Partner for Arthur Andersen Switzerland from 1993 to 2001. Since 2002, he has been an independent consultant in accounting, corporate governance, risk management and internal control.

He holds the following mandate in a non-listed company: member of the Swiss Takeover Board.

Thomas Rufer has a degree in business administration (économiste d'entreprise HES) and is a Swiss Certified Public Accountant.



- › Certified Public
- Accountant
- Swiss national, born in 1952
- › Non-executive
- > First elected 2009



› Businesswoman

born in 1962

› Non-executive

> First elected 2011

> Swedish national,

3.2 Other activities and vested interests

Please refer to the biographies of the Board members described in section 3.1 for their other activities and vested interests.

Except for those described in section 3.1, no Board member of Givaudan SA holds any material permanent management or consultancy functions for significant domestic or foreign interest groups nor any significant official functions or political posts. The Board of Directors assesses the independence of its members.

As at 31 December 2019, all members of the Board of Directors were non-executive and, apart from Michael Carlos, all of the Board members were independent in accordance with article 14 of the Swiss Code of Best Practice for Corporate Governance. None of the Board members has important business connections with Givaudan SA or any of its affiliates. Michael Carlos was President of the Fragrance Division of the Company until the end of 2014.

3.3 Rules in the Articles of Incorporation on the number of permitted activities pursuant to Art. 12 para. 1 point 1 of the Ordinance against Excessive Compensation (OaEC)

Article 32 of the Articles of Incorporation of the Company permits the following external mandates for members of the Board of Directors:

- Members of the Board of Directors may not hold more than four additional mandates in companies that are quoted on an official stock exchange and seven additional mandates in non-quoted companies.
- The following mandates are not subject to these limitations:
- mandates in companies which are controlled by the corporation
- mandates held by order and on behalf of the corporation or any controlled company. No member of the Board of Directors or of the Executive Committee shall hold more than ten such mandates
- mandates in associations, foundations, charitable organisations, trusts, employee welfare foundations and other comparable structures. No member of the Board of Directors or of the Executive Committee shall hold more than 15 such mandates.

'Mandates' mean mandates in the supreme governing body of a legal entity which is required to be registered in the Swiss commercial register or a corresponding foreign register. Mandates in different legal entities which are under joint control are deemed one mandate.

Q www.givaudan.com - our company - corporate governance - rules and policies - articles of incorporation

3.4 Elections and terms of office

3.4.1 Principles of the election procedure, rules differing from the statutory legal provisions with regard to the appointment of the Chairman, the members of the Compensation Committee and the independent proxy

The Company amended its Articles of Incorporation at the Annual General Meeting 2014 to align with the requirements of the OaEC. The rules regarding the appointment of the Chairman, the members of the Compensation Committee and the independent proxy do not deviate from the statutory legal provisions. All Board members, the Chairman, the members of the Compensation Committee and the independent proxy are elected annually and individually for one year, being the time from one ordinary Annual General Meeting to the next one.

3.4.2 For each Board member: date of first election to Board and attendance of meetings

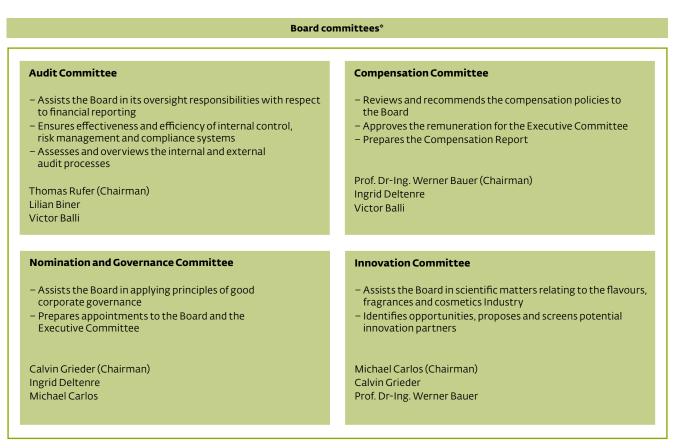
For the dates of first election to the Board and attendance of Board and committee meetings, please refer to the tables on pages 5-6 and table on page 10.

3.5 Internal organisational structure 3.5.1 Allocation of tasks among the Board members

The Chairman is elected annually at the Annual General Meeting. He prepares the agenda and chairs meetings of the shareholders, convenes, prepares and chairs the meetings of the Board of Directors, coordinates the work of the Board committees, prepares and supervises the implementation of resolutions of the Board of Directors (to the extent not delegated to a committee), supervises the course of business and the activities of the Executive Committee, proposes succession candidates for appointment to the Board of Directors or to the Executive Committee and proposes the global remuneration of the Chief Executive Officer and other members of the Executive Committee to the Compensation Committee.

The Chairman receives all invitations and minutes of Committee meetings and is entitled to attend these meetings. The Chairman further decides in cases which fall under the tasks and powers of the Board of Directors, but in which a timely decision of the Board of Directors cannot be made because of urgency. In such cases, the Chairman informs the members of the Board of Directors as quickly as possible and the corresponding resolution is minuted at the next Board meeting.

If the Chairman is unable to act, the Vice-Chairman exercises his functions, assuming all his tasks and powers.



* All committee members were part of their respective committee(s) for the entire year of 2019.

3.5.2 For each committee of the Board of Directors: list of members – tasks – areas of responsibility

The Board of Directors has four established Committees: an Audit Committee, a Nomination and Governance Committee, a Compensation Committee and an Innovation Committee. Each committee is led by a Committee Chairman whose main responsibilities are to organise, lead and minute the meetings. For the participation of the Board members in the committees, please refer to the table above.

Audit Committee

The primary function of the Audit Committee is to assist the Board in fulfilling its oversight responsibilities by reviewing the financial information, the systems of internal controls and the audit process. It carries out certain preparatory work for the Board of Directors as a whole. The Audit Committee currently consists of three members of the Board. All of them have the requisite financial experience. The Audit Committee ensures that the Company's risk management systems are efficient and effective. It promotes effective communication among the Board, management, the internal audit function and external audit. It reviews and approves the compensation of the external auditors for the annual audit.

The Audit Committee held four regular meetings in 2019, each lasting approximately three to four hours. The Head of Internal Audit, the Chief Financial Officer, the Corporate Ethics & Compliance Officer and the External Lead Audit Partner attended all meetings, apart from certain private sessions.

Compensation Committee

The Compensation Committee reviews and recommends the compensation policies to the Board of Directors. It approves the remuneration of the Chief Executive Officer and the other members of the Executive Committee as well as all performance-related remuneration instruments and pension fund policies. Since the Swiss Ordinance against Excessive Compensation came into force, the Committee prepares the Compensation Report to be established by the Board.

The Compensation Committee consists of three members of the Board who are elected annually by the Annual General Meeting of shareholders. The Committee takes advice from external independent compensation specialists and consults with the Chairman and the Chief Executive Officer on specific matters where appropriate. Since the Annual General Meeting 2014, the members of the Compensation Committee are elected by the shareholders from the re-elected Board members.

In 2019, the Compensation Committee met four times. The average duration of each meeting was approximately 1.5 to 2 hours. During these meetings the Committee reviewed, among other things, the short- and long-term incentive plan parameters as well as the alignment of Executive Committee and Board of Directors compensation with the Company's principles and policy. The Chairman, the Chief Executive Officer, the Chief Financial Officer, the Head of Global Human Resources and/or the Head of Compensation and Benefits attended relevant sections of the meetings.

🔍 2019 Compensation report, page 19

Nomination and Governance Committee

The Nomination and Governance Committee assists the Board in applying the principles of good corporate governance. It prepares appointments to the Board of Directors and the Executive Committee and advises on the succession planning process of the Company. It consists of three members of the Board.

The Nomination and Governance Committee met three times during 2019, to review the independence of Board members and to review the succession plans of critical leadership positions as well as the evolution of the board succession. Each meeting lasted between one and one and a half hours. The CEO and the Head of Global Human Resources attended relevant sections of the meetings.

Innovation Committee

The Innovation Committee advises the Board on scientific matters relevant to the flavour and fragrance and cosmetics industry, or other additional fields the Board may request. It acts as a sounding board to the Board of Directors and research management, reviewing activities in different fields of research, looking at new opportunities and possible partnerships and reviewing projects on a detailed basis as required. It also serves as a platform for Board dialogue with the relevant members of the Executive Committee and the divisional Heads of Science and Technology. The Innovation Committee met twice during 2019. Each meeting lasted approximately four to eight hours on average. The CEO, the Division Heads and the divisional Heads of Science and Technology were present. External speakers also attended the meetings. The Committee reviewed key areas of the Innovation programme, which included naturals, biotechnology and the microbiome and external innovation collaborations.

More information on the Board of Directors and the roles of the Committees are described on Givaudan's website.

www.givaudan.com - our company - corporate governance board of directors

3.5.3 Work methods of the Board and its Committees

Board meetings are held periodically and also when matters require a meeting, or on the written request of one of the members of the Board. Ordinary Board meetings are held on average once a quarter plus one additional ordinary Board meeting to approve the Annual Report. The Chairman, after consultation with the Chief Executive Officer, sets the agenda for each Board meeting. Decisions may also be taken by circulation (in writing, including by PDF sent by e-mail) or by telecommunication (including telephone and videoconference), provided that none of the Board members requests a formal meeting.

Meetings of Board Committees are usually held in connection with Board meetings, with additional meetings scheduled as required. The Board of Directors receives regular reports from its Committees and the Chairman, as well as from the Executive Committee.

Minutes of Committee meetings are prepared by the secretary of the respective Committee and circulated to all Board members.

In preparation for Board and committee meetings, the Board members involved receive pertinent information for prereading via a secure electronic document sharing system.

In 2019 the Givaudan Board of Directors held six regular meetings including one constitutive meeting directly following the general meeting of shareholders. In addition, the Board held three extraordinary meetings by telephone. Regular meetings in Switzerland usually last for one to one and a half days, while Board meetings at Givaudan locations outside Switzerland last for two to three days, including visits to sites and strategic locations and discussion with the management of the visited region. Extraordinary meetings are usually shorter.

In October 2019 the Board visited Givaudan sites in the Netherlands and in November the Board visited Givaudan sites and other strategic locations in China.

10 Governance report

Meetings: attendance 2019

	Number of Board meetings/calls attended		Number of Audit Committee meetings attended	Number of Compensation Committee meetings attended	Number of Nomina- tion and Governance Committee meetings attended	Number of Innovation Committee meetings attended
Board member	regular	extraord.				
Calvin Grieder	6	3			3	2
Victor Balli	6	3	4	4		
Prof. Dr-Ing. Werner Bauer	6	2		4		2
Lilian Biner	6	3	4			
Michael Carlos	5	3			3	2
Ingrid Deltenre	6	3		4	3	
Thomas Rufer	5	3	3			
Meetings held in the year		9	4	4	3	2
Average length of meetings	1 - 2 days (regular)		3 to 4 hours	1.5 to 2 hours	1 to 1.5 hour	4–8 hours

Apart from the constitutive meeting directly following the general meeting of shareholders and the extraordinary meetings by telephone, the Company's operational and financial performance was presented by management and reviewed by the Board during each Board meeting. The Board was also informed about, and discussed, various aspects of the Company's future strategy, all major business development and investment projects, management succession planning and compensation and other major business items as well as the findings of Internal Audit and risk management. Except for the constitutive meeting and certain closed sessions, the Chief Executive Officer, the Chief Financial Officer and the presidents of the two divisions were present at all meetings. The other members of the Executive Committee attended four meetings. Selected senior managers were invited to address specific projects at regular Board meetings. The Corporate Ethics & Compliance Officer reported once to the Board of Directors.

In 2019 the Board conducted one annual self-assessment and had continuous discussions of its own succession planning.

The attendance of Board members at Board and Committee meetings in 2019 as well as the average duration of the meetings can be seen in the table above.

3.6 Definition of areas of responsibility

The Board of Directors is responsible for the ultimate direction, strategic supervision and control of the management of the Company, as well as other matters which, by law, are under its responsibility. This includes the establishment of medium- and long-term strategies and of directives defining Company policies and the giving of the necessary instructions in areas such as acquisitions, major investments and long-term financial commitments exceeding certain thresholds.

In accordance with Swiss law, the Articles of Incorporation and the Board Regulations of Givaudan, the duties of the Board of Directors include the following matters:

- the ultimate management of the Company and, in particular, the establishment of medium- and long-term strategies and of directives defining Company policies and the giving of the necessary instructions
- the establishment of the organisation
- the approval of the annual Group budget
- the structuring of the accounting system and of the financial controlling, as well as the financial planning
- the assessment of the Company's risk management
- the decision on investments in, or divestments of, fixed and tangible assets of a global amount exceeding the limit set by the corporate investment guidelines established by the Board of Directors
- the appointment and removal of the persons entrusted with the management and representation of the Company, in particular the Chief Executive Officer and the other members of the Executive Committee

- the ultimate supervision of the persons entrusted with the management, in particular with respect to compliance with the law, the Articles of Incorporation, regulations and instructions given in any areas relevant to the Company, such as working conditions, environmental protection, trade practices, competition rules, insider dealing and ad hoc publicity
- the preparation of the annual business report, as well as the preparation of the Annual General Meeting of shareholders and the implementation of its resolutions
- the notification of the court in case of insolvency
- the decisions regarding the subsequent performance of contributions on shares not fully paid in
- the ascertainment of share capital increases to the extent that these fall under the powers of the Board of Directors and resulting confirmations and modifications to the Articles of Incorporation
- the verification of the special professional qualifications of the auditors.

Except as otherwise provided by Swiss law, the Articles of Incorporation and the Board Regulations, all other areas of management are fully delegated by the Board of Directors to the Chief Executive Officer, the Executive Committee and its members.

The Board Regulations can be found on the website.

Q www.givaudan.com - our company - corporate governance - rules and policies

3.7 Information and control instruments vis-à-vis senior management

The Board recognises that in order to be able to carry out its tasks of ultimate direction of the Company and supervision of the management, it needs to be fully informed about all matters that materially impact Givaudan. To ensure this, the Board has at its disposal an information and control system which comprises the following instruments:

Management information system

The Board ensures that it has sufficient information for appropriate decision-making through a management information system with wide-ranging information rights for the Board members:

 the Chairman of the Board receives invitations and minutes of Executive Committee meetings on a regular basis and the Chief Executive Officer and the Chief Financial Officer report regularly to the Chairman of the Board of Directors

- the Chief Executive Officer and the Chief Financial Officer are present and report at all regular Board meetings and answer all requests for information by the Board members about any matter concerning Givaudan that is transacted. Other members of the Executive Committee and selected senior managers are regularly invited to address specific projects at regular Board meetings. All members of the Executive Committee have a duty to provide information at meetings of the Board of Directors on request
- the Head of Internal Audit and the Corporate Ethics & Compliance Officer report to the Board once a year. The Board also receives annual reports on Environment, Health and Safety, Sustainability and Risk Management
- the Head of Internal Audit and the Corporate Ethics & Compliance Officer are present and report at each meeting of the Audit Committee. The Chief Financial Officer is also present at all meetings of the Audit Committee, as are the external auditors
- the Head of Global Human Resources, the Head of Compensation & Benefits and the Chief Executive Officer are present at each Compensation Committee meeting, except when questions of compensation for Executive Committee members are being deliberated. The Chairman also attends the meetings of the Compensation Committee regularly
- all Board members have access to the full minutes of all Committee meetings
- the Board of Directors receives summarised monthly reports from the Executive Committee, which include performance against key performance indicators. All Board members are immediately informed on extraordinary events. They also have direct access to the Givaudan intranet where all internal information on key events, presentations and organisational changes are posted. In addition, the Board members receive relevant information, including media releases and information to investors and financial analysts
- in preparation for each Board meeting, the Board members receive information and reports from the Executive Committee and other members of senior management via a secure electronic document sharing system and other means of communication
- the Board of Directors visits at least one Givaudan country operation per year, where Board members meet members of senior local management. Additionally, Board members are encouraged to visit country operations when travelling and to meet local and regional senior management to allow Board members the opportunity of getting first-hand information on local and regional developments and interacting directly with management across the globe

12 Governance report

- the Board has regular access to the Chief Executive Officer, Chief Financial Officer and the other members of the Executive Committee. Any Board member may request from the Chief Executive Officer and other members of the Executive Committee information concerning the course of the business.

Risk management

Givaudan has established an internal risk management process that is based on the Givaudan Enterprise Risk Management Charter. It focuses on identifying and managing/exploiting risks.

The Board of Directors defines the strategic risk management framework. This process is under the responsibility of the Executive Committee. The risk management process follows a structured assessment, review and reporting cycle that is coordinated by the Corporate Ethics & Compliance Officer to ensure a harmonised Group-wide approach.

For each identified strategic top-level Company risk a member of the Executive Committee is designated as the risk owner with the responsibility to manage the risk on a Group-wide basis. Once a year the Executive Committee reports to the Board on the risk management process, the strategic risks and the mitigation actions. Corporate Internal Audit provides assurance on the effectiveness of the risk management process.

Q 2019 Integrated Annual Report, risk management, pages 70-73

Internal audit

The Corporate Internal Audit function is established as an independent and objective corporate function reporting directly to the Audit Committee.

Its role is to evaluate and contribute to the continuous improvement of the Company's risk management and control systems. This specifically includes the analysis and evaluation of the effectiveness of business processes and recommendations for adjustments where necessary.

Corporate Internal Audit uses a risk-based audit approach aimed at providing assurance on all relevant business processes across Givaudan entities. This approach follows a business process audit methodology that provides value to the local entities and to the Group's management.

Givaudan corporate strategy, risk management findings, past audit results, management input, changes in organisation and Corporate Internal Audit experience are the elements taken into account to build the annual internal audit plan. Effective communication and reporting ensure an efficient implementation of the audit recommendations. For specific audits of affiliates, the internal audit function is supported by dedicated staff from EY. The internal audit activity is reported to the full Board of Directors once a year.

4. Executive Committee

The Executive Committee, under the leadership of the Chief Executive Officer, is responsible for all areas of operational management of the Company that are not specifically reserved to the Board of Directors.

The Chief Executive Officer is appointed by the Board of Directors upon recommendation of the Nomination Committee. Subject to the powers attributed to him, he has the task of achieving the strategic objectives of the Company and determining the operational priorities. In addition, he leads, supervises and coordinates the other members of the Executive Committee, including convening, preparing and chairing the meetings of the Executive Committee.

The members of the Executive Committee are appointed by the Board of Directors on recommendation of the Chief Executive Officer after evaluation by the Nomination Committee. The Executive Committee is responsible for developing the Company's strategic as well as long-term business and financial plans. Key areas of responsibility also include the management and supervision of all areas of the business development on an operational basis, and approving investment decisions.

The tasks and powers of the Executive Committee include the approval of investments, leasing agreements and divestments within the corporate investment guidelines. The Executive Committee approves important business projects, prepares the business plan of the Company and the budgets of the individual divisions and functions.

In addition, it plays a key role – together with the Human Resources organisation – in the periodic review of the talent management programme, including succession planning for key positions. Alliances and partnerships with outside institutions, such as universities, think tanks and other business partners, are also monitored by the Executive Committee.

The members of the Executive Committee are individually responsible for the business areas assigned to them.

Sustainability

The Head of Global Procurement and Sustainability, a member of the Executive Committee, heads the Company's sustainability programme. He is supported by a cross-functional corporate sustainability steering committee and a sustainability leadership team made up of internal specialists in corporate responsibility and sustainability to implement the programme. The Head of Global Procurement and Sustainability reports annually to the Board of Directors on sustainability matters.

The Executive Committee meets generally on a monthly basis to discuss general Company business and strategy. In 2019, the Committee held twelve meetings at Company sites around the world, each meeting lasting on average two days.

These meetings are an opportunity to interact with local management and to visit Givaudan locations across the globe. Each major region is visited at least once a year to ensure a close interaction with all the different business areas.

4.1 Members of the Executive Committee

At 31 December 2019, the following were members of the Executive Committee

Gilles Andrier

Chief Executive Officer

Gilles Andrier spent the first part of his career with Accenture in management consulting before joining Givaudan in 1993 as Fragrance Division Controller and Assistant to the Chief Executive Officer. He later held various positions including Head of Fragrance Operations in the USA and Head of Consumer Products in Europe. He was appointed Head of Fine Fragrances, Europe in 2001 before becoming Global Head of Fine Fragrances in 2003 and then CEO of Givaudan in 2005.



Other mandates held by Gilles Andrier are: independent non-executive Director of Albea SA.

French national
 Born in 1961
 Appointed in 2005

Gilles Andrier graduated with two Masters in Engineering from ENSEEIH Toulouse.

Tom Hallam

Chief Financial Officer

Tom Hallam began his career in the UK working in various industries and positions. He moved to Switzerland in 1996 to join Serono in Geneva, where he held a number of positions of increasing responsibility including Financial Director for Manufacturing Operations, and in 2001 he was appointed Vice President, Corporate Finance. Tom Hallam joined Givaudan in 2008 as Group Controller, based in Vernier, Switzerland with responsibility for financial reporting and compliance, strategic planning and management of Givaudan's business development process. He was appointed Chief Financial Officer effective 1 January 2017.



 > British & Swiss national
 > Born in 1966
 > Appointed in 2017

Tom Hallam graduated from the University of Manchester, UK with a BA (Hons) in Accounting and Finance and subsequently qualified as a member of the Chartered Institute of Management Accountants.

Louie D'Amico

President Flavour Division

Louie D'Amico began his career with Givaudan in sales as key account manager with Fries and Fries. On the merger with Givaudan Roure in 1997, he became the Head of the North America Sweet Goods business unit and later the North America Savoury business unit. In 2003, he relocated to Europe as Head of International Key Account Management and then Head of the Global Beverage business unit. In 2006, Louie D'Amico became Commercial Head of EAME. In 2010, he relocated back to the USA as Head of Flavours Americas. Effective 1 April 2018, he was appointed President of the Flavour Division and a member of the Executive Committee.



> US national
 > Born in 1961
 > Appointed in 2018

Louie D'Amico has a BSc in chemistry from Michigan State University. He has over 30 years of experience in the flavour industry.

Maurizio Volpi President Fragrance Division

Maurizio Volpi began his career in consumer goods with P&G and Reckitt Benckiser in Italy, working in various marketing roles. In 2000, he joined Givaudan Italy as Account Manager in Milan before moving to Argenteuil in 2003 as Head of Marketing Consumer Products Europe. Maurizio Volpi subsequently took on roles of increasing responsibility at the global level: Head of Global Marketing Consumer Products, Head of Global Marketing and Consumer Market Research for both Consumer Products and Fine Fragrances, and World Account Manager for Unilever. › Italian national He was appointed Regional Head of › Born in 1969 Western and Eastern Europe (WEE) › Appointed in 2015 for the Consumer Products business in 2012 and in 2015 became President of the Givaudan Fragrance Division.

Other mandates held are: member of the Boards of Directors of International Fragrance Association and the Research Institute for Fragrance Materials.

Maurizio Volpi holds a degree in Economics from the Bocconi University in Milan, Italy.

Simon Halle-Smith

Head of Global Human Resources and EHS

Simon Halle-Smith began his career in the pharmaceutical industry in 1991. He worked with Eli Lilly & Company in the UK in Clinical Trial Project Management, Sales and Human Resources. In 2004, he joined Quest as HR Director for the UK, before being appointed European HR Director in 2005. When Quest was acquired by Givaudan in 2007, he continued as European HR Director before being appointed Head of HR for the Fragrance Division in 2009. In 2015, Simon Halle-Smith became Head of Global Human Resources and a member of the Executive Committee.



British national
 Born in 1966
 Appointed in 2015

He took on the additional responsibility for Environment, Health and Safety (EHS) as of March 2017.

Simon Halle-Smith has a Bachelors in Biology and Chemistry and a PhD in Biochemistry from the University of East Anglia in the UK.

Willem Mutsaerts

Head of Global Procurement and Sustainability

Willem Mutsaerts joined Givaudan in 1989, initially with responsibility for sales in Benelux. He moved on to become Regional Account Manager for the APAC region in Singapore before being appointed Head of Global Purchasing for Fragrances. In 2001, he took commercial responsibility for Fragrance consumer products in the EAME region, and in 2007 was appointed Head of Global Operations Fragrances.

Willem Mutsaerts became Head of Global Procurement and a member of the Executive Committee in October 2015. As of March 2017, he took on the additional responsibility of head of Givaudan's Sustainability programme.



Dutch national
 Born in 1962
 Appointed in 2015

Willem Mutsaerts has a degree in international marketing and is the holder of an MBA obtained at Golden Gate University in Singapore.

Anne Tayac Head of Givaudan Business Solutions

Anne Tayac began her career as a Quality Assurance coordinator with Robertet in Grasse. She joined Givaudan France in 1996 as Head of Quality Management before being promoted to Global Head of Fragrance Quality Management in 1998. Anne Tayac relocated to Vernier in 2003 where she assumed roles of increasing responsibility in Quality Management, Customer Care, SAP deployment change management, Fragrance and Flavour Supply Chain Excellence and was most recently responsible for leading Global Fragrance Operations. She was appointed as Head of Givaudan Business Solutions in August 2016.



› French national

- › Born in 1968
- Appointed in 2016

Anne Tayac has a Master in Flavours

and Fragrances from Sciences University in Le Havre, France and in Analytical Control and Quality from Sciences University in Marseille, France.

4.2 Other activities and vested interests

Please refer to the biographies of the members of the Executive Committee described in section 4.1 for their other activities and vested interests.

Except for those described in section 4.1, no member of the Executive Committee of Givaudan SA holds any material permanent management or consultancy functions for significant domestic or foreign interest groups nor any significant official functions or political posts.

4.3 Rules in the Articles of Incorporation on the number of permitted activities pursuant to Art. 12 para. 1 point 1 OaEC

Article 32 of the Articles of Incorporation of the Company permits the following external mandates for members of the Executive Committee:

- members of the Executive Committee may, subject to approval by the Board of Directors, hold up to two mandates in quoted or non-quoted companies.
- the following mandates are not subject to these limitations:
 - mandates in companies which are controlled by the corporation
 - mandates held by order and on behalf of the corporation or any controlled company. No member of the Board of Directors or of the Executive Committee shall hold more than ten such mandates

 mandates in associations, foundations, charitable organisations, trusts, employee welfare foundations and other comparable structures. No member of the Board of Directors or of the Executive Committee shall hold more than 15 such mandates.

'Mandates' mean mandates in the supreme governing body of a legal entity which is required to be registered in the Swiss commercial register or a corresponding foreign register. Mandates in different legal entities which are under joint control are deemed one mandate.

Q www.givaudan.com - our company - corporate governance - rules and policies - articles of incorporation

4.4 Key elements of all management contracts between the issuer and companies (or natural persons) not belonging to the Group

The Company has not entered into any management contracts with third parties that fall within the scope of Subsection 4.4 of the SIX Directive on Information Relating to Corporate Governance.

5. Compensation, shareholdings and loans

In accordance with the Swiss Code of Obligations and the SIX Directive on Corporate Governance, Givaudan publishes the details of the remuneration of its Board of Directors and its Executive Committee in the Integrated Annual Report as well as the Compensation report and the Financial report.

6. Shareholders' participation

6.1 Voting rights and representation restrictions 6.1.1 All voting rights restrictions; indication of any statutory group clauses and rules on granting exceptions, particularly in the case of institutional voting rights representatives

At the Annual General Meeting of shareholders on 20 March 2014, the previously existing registration and voting rights restrictions were removed. Today, the Company has no limitations on voting rights for ordinary shareholders.

For restrictions on nominee shareholders, see section 2.6.3.

6.1.3 Reasons for granting exceptions in the year under review

Not applicable as the Company does not have any voting rights restrictions for ordinary shareholders.

6.1.4 Procedure and conditions for abolishing statutory voting rights restrictions

Any change in the above rules requires a positive vote of the absolute majority of the share votes represented at a shareholders' meeting, as prescribed by Swiss law.

6.1.5 Statutory rules on participation in the general meeting of shareholders if they differ from applicable legal provisions

There are no deviations from the Swiss legal provisions.

Any shareholder who, on the day determined by the Board of Directors, is registered as a shareholder with voting rights has the right to attend and to vote at the shareholders' meeting. Each shareholder may be represented at the shareholders' meeting by another shareholder who is authorised by a written proxy, by a legal representative or by the independent voting rights representative ('independent proxy') elected by the Annual General Meeting of shareholders.

6.1.6 Information on any rules which might be laid down in the Articles of Incorporation on the issue of instructions to the independent proxy, and any rules in the Articles of Incorporation on the electronic participation in the general meeting of shareholders Article 10 of the Articles of Incorporation of the Company states that the Board of Directors establishes the rules on shareholder participation and representation in the shareholders' meeting, including the rules on proxies and voting instructions (by electronic means or otherwise).

6.2 Statutory quorums

The Articles of Incorporation of Givaudan SA follow the majority rules prescribed by Swiss law for decisions of general meetings of shareholders.

6.3 Convocation of the general meeting of shareholders

The convocation of shareholders registered with voting rights to general shareholders' meetings is made by publication in the Swiss official trade journal (SHAB/FOSC) at least 20 days prior to the day of the meeting. Shareholders representing at least 10% of the share capital may demand in writing that a shareholders' meeting be convened, setting forth the items to be included on the agenda and the proposals.

6.4 Agenda

Shareholders representing shares for a nominal value of at least CHF 1 million may demand in writing at least 45 days before the meeting that an item be included in the agenda, setting forth the item and the proposal.

6.5 Inscriptions into the share register

Shareholders will be registered with a right to vote in the share register of Givaudan SA until the record date set by the Board of Directors for each shareholders' meeting. The register date for the ordinary general meeting is specified in the invitation and is set approximately two weeks before the meeting. Only shareholders who hold shares registered in the share register with a right to vote at a certain date, or their representatives, are entitled to vote.

Givaudan SA has not granted any exceptions to this rule.

7. Change of control and defence measures

7.1 Duty to make an offer

The Articles of Incorporation of Givaudan SA do not contain any rules on opting out or opting up under Swiss law.

General Swiss legal provisions apply, which provide that anyone who acquires more than 33.3% of the voting rights of a listed company is required to make a public offer to acquire all listed securities of the Company that are listed for trading on the SIX Swiss Exchange.

7.2 Clauses on changes of control

In the event of a change of control, restricted share units (RSUs) and performance shares granted, as the case may be, by the Company to members of the Board of Directors and to a total of 485 senior management and employees may vest immediately. All other defence measures against change of control situations previously in effect were deleted by the Board of Directors in 2007.

8. Auditors

8.1 Duration of the mandate and term of office of the lead auditor

At the Annual General Meeting of shareholders on 26 March 2009, Deloitte SA was first appointed as Group and statutory auditor of Givaudan SA and its affiliates and has held the audit mandate since that time. At the Annual General Meeting of shareholders on 28 March 2019, Deloitte SA was reappointed as statutory auditor for the business year 2019. The rotation of the lead auditor follows the legally required maximum duration of seven years in accordance with the art. 730a para. 2 of the Swiss Code of Obligations. Since March 2016, the responsible lead auditor for the Givaudan audit at Deloitte has been Ms Karine Szegedi Pingoud, Partner.

The Audit Committee and the Board reconsider on an annual basis whether the statutory auditors should be proposed for re-election to the shareholders' meeting.

8.2 Auditing fees

The fees of Deloitte for professional services related to the audit of the Group's annual accounts for the year 2019 were CHF 3.4 million. This amount includes fees for the audit of Givaudan SA, its subsidiaries, and of the consolidated financial statements.

8.3 Additional fees

In addition, for the year 2019, Deloitte rendered tax and compliance related services for a total of CHF 0.2 million.

8.4 Informational instruments pertaining to the external audit

The external auditor presents the outcome of the audit directly to the Audit Committee after the end of each reporting year. The Audit Committee conducts an assessment of the audit services provided by Deloitte during its regular meetings to evaluate the performance of Deloitte as external auditors. The Audit Committee meets the external auditor at least four times per year, including private sessions without the presence of management. For each meeting the external auditors prepare a report in which they comment on their activities and are available for particular questions raised by the Audit Committee. In addition the Board of Directors meets with the external auditor as well at least one time per year.

Furthermore, the Audit Committee reviews and approves the compensation and evaluates and approves other services provided by the external auditor.

The scope of the audit is defined in an engagement letter signed by the Chairman of the Audit Committee and the Chief Financial Officer.

During 2019 Deloitte attended all four of the Audit Committee meetings.

9. Information policy

Givaudan's Principles of Disclosure and Transparency are described in detail at:

Q www.givaudan.com - our company - corporate governance - rules and policies

Givaudan's Articles of Incorporation can be found at:

Q www.givaudan.com - our company - corporate governance - rules and policies

Hard copies of Company publications such as the Integrated Annual Report are available on request.

All Corporate publications such as the Integrated Annual Report, the Half Year Report and the Sustainability GRI Index can also be downloaded from Givaudan's website at:

Q www.givaudan.com - media - publications

Quarterly sales information and other media releases can be found at:

Q www.givaudan.com - media - media releases

All relevant information can also be found at:

Q www.six-swiss-exchange.com – market data – shares – Givaudan – company details

The complete calendar of events is available at:

Q www.givaudan.com – investors – investor events – events calendar

For further information please contact: Givaudan Media and Investor Relations Chemin de la Parfumerie 5, 1214 Vernier, Switzerland

T +41 22 780 9093 E group.investors@givaudan.com

Financial Report 2019

The contents of this Annex B represents an excerpt from pages 31 to 111 of the Issuer's 2019 Governance, Compensation and Financial Report; hence, any references to a page or pages not included in this Annex B will refer to respective page(s) in the Issuer's 2019 Governance, Compensation and Financial Report.

Consolidated financial report

In this section

- 32 Consolidated financial statements
- 32 Consolidated Income Statement
- 33 Consolidated Statement of Comprehensive Income
- 34 Consolidated Statement of Financial Position
- 35 Consolidated Statement of Changes in Equity
- 36 Consolidated Statement of Cash Flows
- 37 Notes to the consolidated financial statements
- 37 1. Group Organisation
- **37** 2. Summary of Significant Accounting Policies
- **49** 3. Critical Accounting Estimates and Judgments
- 50 4. Foreign Exchange Rates
- 50 5. Financial Risk Management
- 60 6. Acquisitions
- **63** 7. Segment Information
- **65** 8. Employee Benefits
- 70 9. Share-Based Payments
- **71** 10. Investments in Joint Ventures and Associates
- 72 11. Other Operating Income
- 72 12. Other Operating Expense
- 72 13. Expenses by Nature
- 72 14. Financing Costs
- 73 15. Other Financial (Income) Expense, Net

- 73 16. Income Taxes
- 75 17. Earnings per Share
- 75 18. Cash and Cash Equivalents
- 76 19. Accounts Receivable Trade
- 76 20. Inventories
- 77 21. Property, Plant and Equipment
- 78 22. Intangible Assets
- 80 23. Investment Property
- **80** 24. Debt
- 82 25. Changes in Liabilities Arising from Financing Activities
- 82 26. Provisions
- 83 27. Own Equity Instruments
- **84** 28. Equity
- **84** 29. Commitments
- **85** 30. Contingent Liabilities
- 85 31. Related Parties
- **86** 32. Board of Directors and Executive Committee Compensation
- 89 33. List of Principal Group Companies
- 92 34. Disclosure of the Process of Risk Assessment
- 92 35. Other Information
- 94 Report of the Statutory Auditor
- 94 Statutory Auditor's Report on the Consolidated Financial Statements

Consolidated financial statements

Consolidated Income Statement For the year ended 31 December

in millions of Swiss francs, except for earnings per share data	Note	2019	2018
Sales	7	6,203	5,527
Cost of sales		(3,673)	(3,198)
Gross profit		2,530	2,329
as % of sales		40.8%	42.1%
Selling, marketing and distribution expenses		(791)	(716)
Research and product development expenses		(528)	(477)
Administration expenses		(221)	(208)
Share of results of joint ventures and associates	10	4	5
Other operating income	11	41	63
Other operating expense	12	(115)	(113)
Operating income		920	883
as % of sales		14.8%	16.0%
Financing costs	14	(79)	(55)
Other financial income (expense), net	15	(33)	(56)
Income before taxes		808	772
Income taxes	16	(106)	(109)
Income for the period		702	663
Attribution			
Income attributable to non-controlling interests		-	-
Income attributable to equity holders of the parent		702	663
as % of sales		11.3%	12.0%
Earnings per share – basic (CHF)	17	76.17	71.92
Earnings per share – diluted (CHF)	17	75.59	71.36

Consolidated Statement of Comprehensive Income For the year ended 31 December

in millions of Swiss francs	Note	2019	2018
Income for the period		702	663
Items that may be reclassified to the income statement			
Cash flow hedges			
Movement in fair value, net		(56)	(4)
Gains (losses) removed from equity and recognised in the consolidated income statement		6	8
Movement on income tax	16	4	-
Exchange differences arising on translation of foreign operations			
Movement in fair value arising on hedging instruments of the net assets in foreign operations		51	37
Currency translation differences		(99)	(140)
Movement on income tax	16	(6)	-
Items that will not be reclassified to the income statement			
Defined benefit pension plans			
Remeasurement gains (losses) of post-employment benefit obligations	8	(91)	162
Movement on income tax	16	(3)	(35)
Other comprehensive income for the period		(194)	28
Total comprehensive income for the period		508	691
Attribution			
Total comprehensive income attributable to non-controlling interests		-	-
Total comprehensive income attributable to equity holders of the parent		508	691

34 Consolidated financial report Consolidated financial statements

Consolidated Statement of Financial Position

As at 31 December

in millions of Swiss francs	Note	2019	2018 ^a
Cash and cash equivalents	5,18	452	423
Derivative financial instruments	5	24	11
Financial assets at fair value through income statement	5	4	4
Accounts receivable - trade	5, 19	1,365	1,253
Inventories	20	1,149	1,098
Current tax assets	16	50	41
Prepayments		35	53
Other current assets	5	163	238
Current assets		3,242	3,121
Derivative financial instruments	5	1	2
Property, plant and equipment	21	2,326	1,759
Intangible assets	22	4,286	4,008
Deferred tax assets	16	211	208
Post-employment benefit plan assets	8	32	22
Financial assets at fair value through income statement	5	177	61
Interests in joint ventures and investments in associates	10	34	33
Investment property	23		2
Other long-term assets		87	61
Non-current assets		7,154	6,156
Total assets		10,396	9,277
Short-term debt	5, 24	335	4
Derivative financial instruments	5	29	12
Accounts payable - trade and others	5	833	719
Accrued payroll and payroll taxes		189	178
Current tax liabilities	16	111	95
Financial liability - own equity instruments	27	108	93
Provisions	26	18	24
Other current liabilities		207	225
Current liabilities		1,830	1,350
Derivative financial instruments	5	79	43
Long-term debt	5, 24	3,796	3,266
Provisions	26	69	73
Post-employment benefit plan liabilities	8	601	490
Deferred tax liabilities	16	280	238
Other non-current liabilities Non-current liabilities		82	85
		4,907	4,195
Total liabilities Share capital	28	6,737 92	5,545 92
	28		
Retained earnings and reserves Own equity instruments	28 27, 28	5,961 (168)	5,811 (142)
Other components of equity	27,20	(108)	(2,051)
		(2,245) 3,640	(2,051) 3,710
		3,040	3,710
Equity attributable to equity holders of the parent		19	22
		19 3,659	22 3,732

a) The financial position as at 31 December 2018 has been restated to reflect the Naturex acquisition price allocation adjustment of CHF 9 million explained and detailed in note 6 of these financial statements.

Consolidated Statement of Changes in Equity For the year ended 31 December

Balance as at 31 December	92	5,961	(168)	(107)	(1,613)	(525)	3,640	19	3,659
Net change in other equity items		(552)	(26)				(578)	(3)	(581)
Non-controlling interests								(3)	(3)
Movement on own equity instruments, net			(26)				(26)		(26)
Dividends paid		(552)					(552)		(552)
Total comprehensive income for the period		702		(46)	(54)	(94)	508	_	508
Other comprehensive income for the period				(46)	(54)	(94)	(194)		(194)
Income for the period		702					702	-	702
Balance as at 1 January	92	5,811	(142)	(61)	(1,559)	(431)	3,710	22	3,732
Note	28	28	27, 28			8			
2019 in millions of Swiss francs	Share Capital	Retained earnings and reserves	Own equity instruments	Cash flow hedges	Currency translation differences	Remeasure- ment of post employment benefit obligations	Equity attributable to equity holders of the parents	Non- controlling interests	Total equity

Balance as at 31 December	92	5,811	(142)	(61)	(1,559)	(431)	3,710	22	3,732
Net change in other equity items		(534)	15				(519)	22	(497)
Non-controlling interests								22	22
Movement on own equity instruments, net			15				15		15
Dividends paid		(534)					(534)		(534)
Total comprehensive income for the period		663		4	(103)	127	691	-	691
Other comprehensive income for the period				4	(103)	127	28		28
Income for the period		663					663	-	663
Balance as at 1 January	92	5,682	(157)	(65)	(1,456)	(558)	3,538		3,538
Note	28	28	27, 28			8	•		
2018 in millions of Swiss francs	Share Capital	Retained earnings and reserves	Own equity instruments	Cash flow hedges	Currency translation differences	Remeasure- ment of post employment benefit obligations	Equity attributable to equity holders of the parents	Non- controlling interests ª	Total equity ª

a) The non-controlling interests as at 31 December 2018 have been restated to reflect the Naturex acquisition price allocation adjustment of CHF 9 million explained and detailed in note 6 of these financial statements.

36 Consolidated financial report Consolidated financial statements

Consolidated Statement of Cash Flows For the year ended 31 December

For the year ended 31 December	Note	2019	2018
Income for the period	Note	702	663
	16	106	109
Income tax expense	18	68	42
Interest expense		44	69
Non-operating income and expense	14, 15	920	
Operating income	21		883
Depreciation of property, plant and equipment	21	193	127
Amortisation of intangible assets	22	161	125
Impairment of long-lived assets	21, 22	1	10
Other non-cash items		41	20
- share-based payments	0	41	38
- pension expense	8	38	39
- additional and unused provisions, net	26	12	(7)
- other non-cash items		-	(43)
Adjustments for non-cash items		446	289
(Increase) decrease in inventories		(28)	(9)
(Increase) decrease in accounts receivable		(101)	(72)
(Increase) decrease in other current assets		25	(35)
Increase (decrease) in accounts payable		108	(11)
Increase (decrease) in other current liabilities		(19)	38
(Increase) decrease in working capital		(15)	(89)
Income taxes paid		(106)	(73)
Pension contributions paid	8	(37)	(46)
Provisions used	26	(21)	(25)
Purchase and sale of own equity instruments, net		(51)	(23)
Cash flows from (for) operating activities		1,136	916
Increase in long-term debt	25	660	1,971
(Decrease) in long-term debt	25	(184)	(258)
Increase in short-term debt	25	2,904	2,345
(Decrease) in short-term debt	25	(2,919)	(2,620)
Cash flows from debt, net		461	1,438
Interest paid	25	(51)	(29)
Purchase and sale of derivative financial instruments, net	25	-	(22)
Lease payments	25	(52)	
Transactions of non-controlling interests		(3)	
Other, net	25	(7)	(5)
Cash flows from financial liabilities		348	1,382
Distribution to the shareholders paid	28	(552)	(534)
Cash flows from (for) financing activities		(204)	848
Acquisition of property, plant and equipment	21	(275)	(239)
Acquisition of intangible assets	22	(45)	(55)
Acquisition of subsidiaries, net of cash acquired	6	(478)	(1,694)
Proceeds from the disposal of property, plant and equipment	21	74	110
Proceeds from disposal of investment property	23	2	14
Interest received		6	2
Dividend received from joint ventures and associates		2	4
Purchase and sale of financial assets at fair value through income statement, net		(105)	5
Impact of financial transactions on investing, net		(29)	(3)
Other, net		(43)	(3)
Cash flows from (for) investing activities		(891)	(1,859)
Net increase (decrease) in cash and cash equivalents		41	(95)
Net effect of currency translation on cash and cash equivalents		(12)	(16)
Cash and cash equivalents at the beginning of the period	18	423	534
Cash and cash equivalents at the end of the period	18	452	423

The notes on pages 37 to 93 form an integral part of these financial statements.

Givaudan - 2019 Governance, Compensation and Financial Report

Notes to the consolidated financial statements

1. Group Organisation

Givaudan SA and its subsidiaries (hereafter 'the Group') operate under the name Givaudan. Givaudan SA is a limited liability company incorporated and domiciled in Switzerland. The Group is headquartered in Vernier, near Geneva, Switzerland. Givaudan is a leading supplier of creative fragrance and flavour products to the consumer goods industry. It operates in over 100 countries and has subsidiaries and branches in more than 40 countries. Worldwide, it employs 14,969 people. A list of the principal Group companies is shown in Note 33 to the consolidated financial statements.

The Group is listed on the SIX Swiss Exchange (GIVN).

2. Summary of Significant Accounting Policies

The significant accounting policies applied in the preparation of these consolidated financial statements are set out below. These policies have been consistently applied to all years presented, unless otherwise stated.

2.1 Basis of Preparation

The consolidated financial statements have been prepared in accordance with International Financial Reporting Standards (IFRS) as issued by the IASB and Swiss law.

They are prepared under the historical cost convention as modified by the revaluation of financial assets and financial liabilities at fair value through the income statement, and of own equity instruments classified as derivatives. Historical cost is generally based on the fair value of the consideration given in exchange for goods and services. Fair value is the price that would be received to sell an asset or paid to transfer a liability in an orderly transaction between market participants at the measurement date, regardless of whether that price is directly observable or estimated using another valuation technique.

The preparation of the consolidated financial statements requires management to make estimates and assumptions that affect the reported amounts of assets and liabilities, disclosure of contingent liabilities at the date of the financial statements, and reported amounts of revenues and expenses during the reporting period. It also requires management to exercise its judgment in the process of applying the Group's accounting policies. Critical accounting estimates and judgments are disclosed in Note 3.

Givaudan SA's Board of Directors approved these consolidated financial statements on 22 January 2020.

2.1.1 Changes in Accounting Policies and Disclosures Standards, amendments and interpretations effective in 2019

The accounting policies adopted are consistent with those of the annual financial statements for the year ended 31 December 2018, as described in the 2018 consolidated financial statements, with the exception of the adoption as of 1 January 2019 of the standards and interpretations described below:

IFRIC 23 Uncertainty over Income Tax Treatments clarifies the accounting for uncertainties in income taxes. The clarification confirms the current practices of the Group.

38 Consolidated financial report Notes to the consolidated financial statements

Amendments to IAS 28: Long-term Interests in Associates and Joint Ventures clarify that an entity must apply IFRS 9 Financial Instruments to long-term interests in an associate or joint venture that form part of the net investment in the associate or joint venture but to which the equity method is not applied. The adoption of these amendments has no impact on the joint arrangements currently held by the Group.

Amendments to IFRS 9: Prepayment Features with Negative Compensation address the concerns about how IFRS 9 Financial Instruments classifies particular prepayable financial assets. These amendments have no impact as the Group does not enter in such particular instruments.

Annual Improvements to IFRS Standards Cycle 2015 - 2017 set out amendments across four different standards, related basis for conclusions and guidance, namely amendments to IFRS 3 Business Combinations and IFRS 11 Joint Arrangements, IAS 12 Income Tax and IAS 23 Borrowing Costs. These amendments are not relevant for the Group, and the adoption therefore has no impact.

Plan Amendment, Curtailment or Settlement: Amendments to IAS 19 state that if a plan amendment, curtailment or settlement occurs, it is now mandatory that the current service cost and the net interest for the period after the remeasurement are determined using the assumptions used for the remeasurement. It also clarifies the effect of a plan amendment, curtailment or settlement on the requirements regarding the asset ceiling. The adoption of the amendments confirms the current practice of the Group.

IFRS 16 Leases provides a single lessee accounting model, requiring lessees to recognise assets and liabilities for all leases and lessors to confirm the continuation of classifying leases as operating or finance. The Group is not a lessor and is impacted by the standard only for the lessee accounting. The standard replaces IAS 17 Leases, under which operating lease payments were charged to the income statement on a straight-line basis over the term of the contract.

The related lease accounting policy is in Note 2.16.

The Group applied the standard from its mandatory adoption date of 1 January 2019 and applied the cumulative catch-up approach without restating the comparative amounts for the year prior to first adoption. Furthermore, the Group has made use of the practical expedient available on transition to IFRS 16 not to reassess whether a contract is or contains a lease. At the date of initial application, the Group excluded initial direct costs from the measurement of the right-of-use asset and used hindsight to assess the leases' terms.

On 1 January 2019 the Group recognised right-of-use assets and lease liabilities of CHF 253 million that were previously mainly classified as operating leases under IAS 17. The effect of applying the new standard IFRS 16 does not have a material impact on the presentation of the consolidated income statement and the consolidated statement of cash flows. The lease liability on leases previously classified as finance leases under IAS 17 and previously presented within other liabilities is now presented in the line lease liabilities. There has been no change in the liability recognised.

The difference between the non-discounted amount of the minimum commitments under operating leases disclosed at 31 December 2018 and the lease liability recognised at 1 January 2019 is as follows:

in millions of Swiss francs	
Minimum commitment under operating leases as at 31 December 2018	377
Lease arrangements with commencement date after 1 January 2019 °	(208)
Recognition exemption for low-value and short-term leases	(7)
Differences between the contractual non-cancellable period and the intended duration of the use of the assets	144
Other	(10)
Undiscounted future lease payments continuing operations as of 1 January 2019	296
Effect of discounting	(43)
Lease liability recognised as at 1 January 2019	253

a) Mainly related to the Zurich Innovation Centre (ZIC).

A weighted average incremental borrowing rate of 3% was applied to calculate the lease liability at 1 January 2019.

2.1.2. IFRSs and IFRICs issued but not yet effective

New and revised standards and interpretations, issued but not yet effective, have been reviewed to identify the nature of the future changes in accounting policy and to estimate the effect of any necessary changes in the consolidated financial statements and supporting notes upon their adoption.

a) Issued and effective for 2020

Amendments to IFRS 10 and IAS 28: Sales or Contribution of Assets between an Investor and its Associate or Joint Venture clarify that in a transaction involving an associate or joint venture the extent of gain or loss recognition depends on whether the assets sold or contributed constitute a business. The adoption of these amendments has no impact on the accounting of the joint arrangements currently held by the Group.

Definition of Material: Amendments to IAS 1 and IAS 8 align the definition used in the Conceptual Framework and the standards themselves. The clarification does not impact the current practice of the Group.

Definition of Business: Amendments to IFRS 3 narrow and clarify the definition of a business. They also permit a simplified assessment of whether an acquired set of activities and assets is a group of assets rather than a business. The amendments do not impact the current practice of the Group.

Amendments to IFRS 9, IAS 39 and IFRS 7: Interest Rate Benchmark Reform provide certain reliefs in connection with interest rate benchmark reform. The reliefs relate to hedge accounting and have the effect that IBOR reform should not generally cause hedge accounting to terminate. The amendments do not impact the current practice of the Group.

b) Issued and effective for 2021

IFRS 17 Insurance Contracts establishes the principles for the recognition, measurement, presentation and disclosure of insurance contracts. The standard is not relevant for the Group as it does not operate in the insurance business.

2.2 Consolidation

The subsidiaries that are consolidated are those companies controlled, directly or indirectly, by Givaudan SA. The Group controls an entity when the Group is exposed to, or has rights to, variable returns from its involvement with the entity and has the ability to affect those returns through its power over the entity. The Group reassesses whether or not it controls an investee if there are indications of a change in facts and circumstances.

Companies acquired during the year are consolidated from the date on which operating control is transferred to the Group, and subsidiaries to be divested are included up to the date on which control passes to the acquirer.

The acquisition method of accounting is used to account for the acquisition of subsidiaries. The cost of an acquisition is measured as the fair value of the assets acquired, shares issued and liabilities undertaken or assumed at the date of acquisition. Identifiable assets acquired and liabilities and contingent liabilities assumed are measured initially at their fair values at the acquisition date. Acquisition related costs are expensed as incurred. The excess of the cost of acquisition over the fair value of the Group's share of net assets of the subsidiary acquired is recognised as goodwill.

Where necessary, changes are made to the accounting policies of subsidiaries to bring and ensure consistency with the policies adopted by the Group.

Assets and liabilities, equity, income, expenses and cash flows resulting from inter-company transactions are eliminated in full on consolidation.

40 Consolidated financial report Notes to the consolidated financial statements

2.3 Investments in Joint Ventures and Associates

A joint venture is a joint arrangement whereby the Group and other parties that have joint control of the arrangement have rights to the net assets of the joint arrangement. Joint control is the contractually agreed sharing of control of an arrangement, which exists when the strategic, financial and operating decisions relating to the activities of the joint venture require the unanimous consent of the parties sharing control.

An associate is an entity over which the Group has significant influence and that is neither a subsidiary nor an interest in a joint venture. Significant influence is the power to participate in the financial and operating policy decisions of the investee but is not control or joint control over those policies.

The results and assets and liabilities of joint ventures and associates are incorporated in the consolidated financial statements using the equity method of accounting. Under the equity method, an investment in a joint venture or an associate is initially recognised at cost and adjusted thereafter to recognise the Group's share of the income statement and the other comprehensive income of the joint venture or associate. Adjustments are made where necessary to bring the accounting policies in line with those adopted by the Group. Unrealised gains and losses on transactions between the Group and a jointly controlled entity or an associate are eliminated to the extent of the Group's interest in the joint arrangement or associate.

2.4 Foreign Currency Valuation

2.4.1 Functional and presentation currency

Items included in the financial statements of each entity in the Group are measured using the functional currency of that entity. The functional currency is normally the one in which the entity primarily generates and expends cash. The consolidated financial statements are presented in millions of Swiss francs (CHF), the Swiss franc being the Group's presentation currency.

2.4.2 Transactions and balances

Foreign currency transactions are translated into the functional currency using the exchange rates prevailing on the dates of the transactions, or using a rate that approximates the exchange rates on the dates of the transactions. Foreign exchange gains and losses resulting from the settlement of such transactions and from the translation at the reporting period-end rates of monetary assets and liabilities denominated in foreign currencies are recognised in other financial income (expense), net, except for:

- Exchange differences deferred in equity as qualifying cash flow hedges on certain foreign currency risks and qualifying net investment hedges;
- Exchange differences on monetary items to a foreign operation for which settlement is neither planned nor likely to occur, therefore forming part of the net investment in the foreign operation, which are recognised initially in other comprehensive income and reclassified from equity to the income statement on disposal of the net investment or on partial disposal when there is a loss of control of subsidiary or a loss of joint control over a jointly controlled entity; and
- Exchange differences on foreign currency borrowings relating to assets under construction which are included in the cost of those assets when they are regarded as an adjustment to interest costs on those foreign currency borrowings.

Non-monetary items that are measured in terms of historical cost in foreign currencies are not retranslated.

2.4.3 Translation of the financial statements of foreign subsidiaries

For the purpose of presenting consolidated financial statements, the assets and liabilities of Group companies reporting in currencies other than Swiss francs (foreign operations) are translated into Swiss francs using exchange rates prevailing at the end of the reporting period. Cash flows, income and expenses items of Group companies are translated each month independently at the average exchange rates for the period when it is considered a reasonable approximation of the underlying transaction rate. All resulting exchange differences are recognised in other comprehensive income and accumulated in equity.

2.4.4 Hyperinflationary economies

Restatement of financial statements is required for subsidiaries whose functional currencies have experienced a cumulative inflation rate of more than 100% over the past three years. The gain or loss on the net monetary position as well as the gain or loss

incurred upon adjusting the carrying amounts of non-monetary assets and liabilities for inflation are recognised in the consolidated income statement and then translated into Swiss francs. Restatement to current units of currency is made using the change in a general price index.

2.5 Segment Reporting

The operating segments are identified on the basis of internal reports that are regularly reviewed by the Executive Committee, the members of the Executive Committee being the chief operating decision makers, in order to allocate resources to the segments and to assess their performance. The internal financial reporting is consistently prepared along the lines of the two operating divisions: Fragrances and Flavours.

The business units of each division, respectively Fine Fragrances, Consumer Products, and Fragrance Ingredients and Active Beauty for the Fragrance Division and Beverages, Dairy, Savoury, Sweet Goods and Natural Ingredients for the Flavour Division, are not considered as separately reportable operating segments as decision making about the allocation of resources and the assessment of performance are not made at this level.

Inter-segment transfers or transactions are set on an arm's length basis.

Information about geographical areas is determined based on the Group's operations; Switzerland, Europe, Africa and Middle East; North America; Latin America and Asia Pacific. Revenues from external customers are shown by destination and by segment.

2.6 Revenue from Contracts with Customers

The Group manufactures and sells manufactured products and molecules of fragrance and flavour to the agreed upon specifications and may contain additional performance obligations for certain clients such as the assignment of specific application technologies, joint market research and particular stock conditions. Most of these additional performance obligations are not distinct because they are highly dependent on the delivery of manufactured products and molecules of fragrance and flavour.

Sales are recognised when control of the goods has transferred, being when the goods are delivered to the customer, the customer has full discretion over the channel and price to sell the goods, and there is no unfulfilled obligation that could affect the customer's acceptance of the goods. Delivery occurs when the customer has accepted the goods in accordance with the sales contract, the acceptance provisions have lapsed, or the Group has objective evidence that all criteria for acceptance have been satisfied.

The goods are often sold with volume discounts based on aggregate sales over a 12 months period. Revenue from these sales is recognised based on the price specified in the contract, net of the estimated volume discounts provided that it is highly probable that a significant reversal will not occur. No element of financing is deemed present as the sales are made with credit terms that are consistent with market practice.

A receivable is recognised when the goods are delivered as this is the point in time that the consideration is unconditional because only the passage of time is required before the payment is due.

2.7 Research and Product Development

The Group is active in research and in formulas, technologies and product developments. In addition to its internal scientific efforts, the Group collaborates with outside partners.

Expenditure on research activities is recognised as an expense in the period in which it is incurred.

Internal developments or developments obtained through agreements on formula, technology and product costs are capitalised as intangible assets when there is an identifiable asset that will generate probable economic benefits and when the cost can be measured reliably. When the conditions for recognition of an intangible asset are not met, development expenditure is recognised in the income statement in the period in which it is incurred.

2.8 Employee Benefit Costs

Wages, salaries, social security contributions, annual leave and paid sick leave, bonuses and non-monetary benefits are expensed in the year in which the associated services are rendered by the Group's employees.

2.8.1 Pension obligations

A defined benefit plan is a pension plan that defines an amount of pension benefit that an employee will receive on retirement, principally dependent on an employee's years of service and remuneration at retirement. Plans are usually funded by payments from the Group and employees to financially independent trusts. The liability recognised in the statement of financial position is the aggregate of the present value of the defined benefit obligation at the statement of financial position date less the fair value of plan assets. Where a plan is unfunded, only a liability representing the present value of the defined benefit obligation is recognised in the statement of financial position. The present value of the defined benefit obligation is calculated by independent actuaries using the projected unit credit method twice a year, at interim and annual publication. This reflects the discounted expected future payment required to settle the obligation resulting from employee service in the current and prior periods. The future cash outflows incorporate actuarial assumptions primarily regarding the projected rates of remuneration growth, and long-term indexation rates. Discount rates, used to determine the present value of the defined benefit obligation, are based on the market yields of high quality corporate bonds in the country concerned. Actuarial gains and losses arising from experience adjustments and changes in actuarial assumptions are charged or credited to equity in other comprehensive income in the period in which they arise. Past service costs are recognised immediately in the income statement. Pension assets and liabilities in different defined benefit schemes are not offset unless the Group has a legally enforceable right to use the surplus in one plan to settle obligations in another plan.

A defined contribution plan is a pension plan under which the Group pays fixed contributions into publicly or privately administrated funds. The Group has no further payment obligations once the contributions have been made. The contributions are charged to the income statement in the year to which they relate.

2.8.2 Other post-retirement obligations

Some Group companies provide certain post-retirement healthcare and life insurance benefits to their retirees, the entitlement to which is usually based on the employee remaining in service up to retirement age and completing a minimum service period. The expected costs of these benefits are accrued over the periods in which employees render service to the Group.

2.9 Share-Based Payments

The Group has established a performance share plan to align the long-term interests of key executives and members of the Board of Directors with the interests of the shareholders.

Key executives are awarded a portion of their performance-related compensation in equity-settled share-based payment transactions. The costs are recorded in each relevant functions part of the employees' remuneration as personnel expenses with a corresponding entry in equity in own equity instruments for equity-settled share-based payment transactions. The different share-based payments are described below:

2.9.1 Performance Share Plan

Key executives are awarded a portion of their performance-related compensation in equity-settled share-based payment transactions in the form of a performance share plan.

The performance share plan is established with Givaudan registered shares and a vesting period of three years. The Group has at its disposal either treasury shares or conditional share capital.

The cost of equity-settled instruments is expensed as employee remuneration over the vesting period, together with a corresponding increase in equity in own equity instruments. The cost is determined by reference to the fair value of the shares expected to be delivered at the date of vesting. Performance conditions are included in the assumptions in which the number of shares varies. No market conditions are involved.

The fair value is determined as the market price at grant date reduced by the present value of dividends expected or any other expected distribution to the shareholders to be paid during the vesting period, as participants are not entitled to receive dividends or any other distribution to the shareholders during the vesting period.

At each statement of financial position date the Group revises its estimates of the number of shares that are expected to be delivered. Where an equity-settled award is cancelled, it is treated as if it had vested on the date of cancellation.

2.9.2 Restricted Share Plan

The members of the Board of Directors receive a portion of their compensation in equity-settled share-based payment transactions in the form of restricted share units.

Restricted shares are set generally with a vesting period of three years, during which the restricted shares cannot be settled or transferred. The Group has at its disposal treasury shares for the delivery of the restricted shares.

The cost of these equity-settled instruments to be expensed, together with a corresponding increase in equity, over the vesting period, is determined by reference to the fair value of the restricted shares granted at the date of the grant. Service conditions are included in the assumptions about the number of restricted shares that are expected to become deliverable. No performance conditions are included.

The fair value is determined as the market price at grant date reduced by the present value of dividends expected or any other expected distribution to the shareholders to be paid during the vesting period, as participants are not entitled to receive dividends or any other distribution to the shareholders during the vesting period.

At each statement of financial position date the Group revises its estimates of the number of restricted shares that are expected to be delivered. Where an equity-settled award is cancelled, it is treated as if it had vested on the date of cancellation.

2.10 Taxation

Income taxes include all taxes based upon the taxable profits of the Group, including withholding taxes payable on the distribution of retained earnings within the Group. Other taxes not based on income, such as property and capital taxes, are included either in operating expenses or in financial expenses according to their nature. The Group's liability for current income tax is calculated using tax rates that have been enacted or substantively enacted by the end of the reporting period.

Deferred income taxes are provided based on the full liability method, under which deferred tax consequences are recognised for temporary differences between the tax bases of assets and liabilities and their carrying values. Deferred tax liabilities are generally recognised for all taxable temporary differences. Deferred tax assets are generally recognised for all deductible temporary differences, unused tax losses and unused tax credits to the extent that it is probable that taxable profit will be available against which those items can be utilised. Management considers that these tax benefits are probable on the basis of business projections on the relevant entities.

Such deferred tax assets and liabilities are not recognised if the temporary difference arises from initial recognition of an asset or liability in a transaction other than a business combination that at the time of the transaction affects neither the accounting nor the taxable income.

Deferred income tax assets and liabilities are measured at the tax rates that are expected to apply to the year when the asset is realised or the liability is settled, based on tax rates that have been enacted or substantively enacted at the balance sheet date.

Deferred income tax is provided on temporary differences arising on investments in subsidiaries and interests in jointly controlled entities, except where the timing of the reversal of the temporary difference is controlled by the Group and it is probable that the temporary difference will not reverse in the foreseeable future. Current tax assets and liabilities are offset and deferred income tax assets and liabilities are offset when the income taxes are levied by the same taxation authority and when there is a legally enforceable right to offset them.

Current and deferred tax are recognised as an expense or income in the income statement, except when they relate to items that are recognised outside the income statement, in which case the tax is also recognised outside the income statement.

2.11 Cash and Cash Equivalents

Cash and cash equivalents comprise cash on hand and demand deposits with banks and similar institutions. Cash equivalents are held for the purpose of meeting short-term cash commitments (maturity of three months or less from the date of acquisition) and are subject to an insignificant risk of changes in value.

2.12 Financial Assets

Financial assets are classified as financial assets at fair value through the income statement except for trade receivables which are classified at amortised cost. The classification depends on the nature and purpose of the financial assets and is determined at the time of initial recognition.

Regular way purchases or sales of financial assets require delivery of assets within the time frame established by regulation or convention in the marketplace. All regular way purchases or sales of financial assets are recognised and derecognised at the settlement date (i.e. the date that the asset is delivered to or by the Group). Financial assets are classified as current assets, unless they are expected to be realised beyond twelve months of the statement of financial position date.

The Group derecognises a financial asset when the contractual rights to the cash flows from the asset expire, or when it transfers the financial asset and substantially all the risks and rewards of ownership of the asset to another party. On derecognition of a financial asset in its entirety, the following amounts are recognised in the income statement: (i) the difference between the asset's carrying amount and the sum of the consideration received and receivable; (ii) the cumulative gain or loss that had been recognised in other comprehensive income and accumulated in equity.

Dividend income from investments is recognised in other financial income (expense), net when the right to receive payment has been established. Interest income is accrued on a time basis and included in other financial income (expense), net.

2.12.1 Financial assets at fair value through the income statement

Financial assets such as debt instruments, equity securities, investment funds and derivatives not designated as effective hedging instruments are classified in this category.

Debt instruments are held with the objective to manage cash flows by both collecting their contractual cash flows and selling them at market price when needed. The main purpose of such instruments is to fund obligations related to employees. They are designated as financial assets measured at fair value through the income statement to avoid recognition inconsistency resulting from changes in fair values of the financial assets and the obligations.

Other financial assets which are not debt instruments are held with the main objectives to participate in long-term partnerships, to hedge certain financial risks, and to fund obligations related to employees. Their designation as financial assets measured at fair value through the income statement is in line with management intentions to hold such assets.

These financial assets are initially measured at fair value whereas directly attributable transaction costs are expensed in the income statement. At the end of each period, the carrying value is adjusted to the fair value with a corresponding entry in the income statement until the investment is derecognised.

The subsidiaries in the United States of America entered over the years into various life insurance contracts called corporate owned life insurance (COLI) to fund long-term obligations related to employees. For both the COLI contracts and the associated long-term obligations, adjustments to the fair value, gains and losses, are recognised in the income statement.

For quoted equity instruments, the fair value is the market value, being calculated by reference to share exchange quoted selling prices at close of business on the statement of financial position date. Non-quoted financial assets are valued at fair value based on observable market transactions or if not available based on prices given by reputable financial institutions or on the price of the latest transaction.

2.12.2 Financial assets at amortised cost

Trade receivables are the only financial assets classified as subsequently measured at amortised cost. They reach the objective of collecting contractual cash flows over their life.

Trade receivables are carried at amortised cost less allowances for loss. They generally do not contain a significant financing component. The allowance loss measurement is then determined by applying a simplified approach equalling the lifetime expected credit losses. Under this approach the tracking of changes in credit risk is not required but instead the base lifetime expected credit loss at all times is applied. An allowance for loss is made for potentially impaired receivables during the year in which they are

identified based on a periodic review of all outstanding amounts. Losses are recorded within selling, marketing and distribution expenses in the income statement. Trade receivables are deemed as impaired when there is an indication of significant financial difficulties of the debtor (delinquency in or default on payments occurs, probability of bankruptcy or need for financial reorganisation).

Trade receivables are non-derivative financial assets with fixed or determinable payments that are not quoted in an active market.

2.13 Derivative Financial Instruments and Hedging Activities

Most derivative instruments are entered into to provide economic hedges. They are initially recognised at fair value on the date a derivative contract is entered into and are subsequently measured at their fair value. The method to recognise the resulting gain or loss depends on whether the derivative is designated as a hedging instrument and, if so, the nature of the item being hedged.

The Group documents, at the inception of the transaction, the relationship between hedging instruments and hedged items, as well as its risk management objectives and strategy for undertaking various hedging transactions. The Group also documents its assessment, both at hedge inception and on an ongoing basis, as to whether the derivatives that are used in hedging transactions are highly effective in offsetting changes in fair values or cash flows of hedged items.

Movements on the hedging reserve in shareholders' equity are shown in the statement of changes in equity. These derivatives are presented as current or non-current on the basis of their settlement dates.

2.13.1 Cash flow hedge

The effective portion of changes in the fair value of derivatives that are designated and qualify as cash flow hedges is recognised in the cash flow hedge reserve within other comprehensive income, limited to the cumulative change in fair value of the hedged item on a present value basis from the inception of the hedge. The gain or loss relating to the ineffective portion is immediately recognised in financing costs in the income statement.

Amounts accumulated in equity are reclassified to the income statement in the periods when the hedged transaction affects the income statement, in the same line as the recognised hedged item. However, when the hedged forecast transaction results in the recognition of a non-financial asset or liability, the amounts are transferred from equity and included in the initial measurement of the cost of the non-financial asset or liability.

When forward contracts are used to hedge forecast transactions such as future debt issuance, management assumes that the sources of hedge effectiveness in regards of the characteristics of the hedging relationship is sufficiently immaterial to exclusively perform a qualitative assessment.

When the hedging instrument expires or is sold, terminated or exercised, or the hedge no longer meets the criteria for hedge accounting, any cumulative gain or loss existing in equity at that time remains in equity and is recognised when the ultimate forecast transaction occurs. If the forecast transaction is no longer expected to occur, any cumulative gain or loss existing in equity is immediately taken to the income statement.

2.13.2 Derivatives at fair value through the income statement

Certain derivative instruments do not qualify for hedge accounting and are accounted for at fair value through the income statement. At each statement of financial position date these derivative instruments are valued at fair value based on quoted market prices, with the unrealised gain or loss recognised in the income statement. They are derecognised when the Group has lost control of the contractual rights of the derivatives, at which time a realised gain or loss is recognised in the income statement.

2.14 Inventories

Inventories are stated at the lower of cost and net realisable value. Cost is determined using a weighted average cost formula. The cost of finished goods and work in process comprises raw materials, direct labour, other direct costs and related production overheads but excludes borrowing costs. Cost of sales includes the corresponding direct production costs of goods manufactured and services rendered as well as related production overheads. Net realisable value is the estimated selling price in the ordinary course of business, less estimated costs necessary to make the sale.

46 Consolidated financial report Notes to the consolidated financial statements

2.15 Property, Plant and Equipment

Property, plant and equipment are initially recognised at cost of purchase or construction and subsequently at cost less accumulated depreciation and accumulated impairment losses. The cost of an item of property, plant and equipment includes expenditure that is attributable to the purchase or construction. It includes, for qualifying assets, borrowing costs in accordance with the Group's accounting policy (Note 2.19), and cost of its dismantlement, removal or restoration, related to the obligation for which an entity incurs as a consequence of installing the asset.

The assets are depreciated on a straight-line basis, except for land, which is not depreciated. Estimated useful lives of major classes of depreciable assets are as follows:

- Buildings and land improvements 40 years
- Machinery and equipment 5 15 years
 Office equipment 3 years
- Motor vehicles 5 years

The assets' residual values and useful lives are reviewed, and adjusted if appropriate, at each statement of financial position date.

The carrying values of plant and equipment are written down to their recoverable amount when the carrying value is greater than their estimated recoverable amount (Note 2.18).

Gains and losses on disposals are determined by comparing the proceeds with the carrying amount with gains being recognised within other operating income and losses being recognised within other operating expense within the income statement. Subsequent costs are included in the asset's carrying amount or recognised as a separate asset, as appropriate, only when it is probable that future economic benefits associated with the item will flow to the Group and the cost of the item can be measured reliably. Subsequent costs such as repairs and maintenance are recognised as expenses as incurred.

2.16 Leases

For all agreements containing a lease, a right-of-use asset and a corresponding lease liability are recognised, except for low-value assets and short-term leases, defined as leases with a lease term of 12 months or less. Those are recognised as an expense on a straight-line basis in the consolidated income statement. The Group accounts for contracts containing both lease and non-lease components as a single lease component.

The lease liability is initially measured at the present value of the future lease payments, as from commencement date of the lease until the expected termination date. In determining the lease term, management considers all facts and circumstances that create an economic incentive to exercise an extension option, or not exercise a termination option. Extension options are only included in the lease term if the lease is reasonably certain to be extended. The lease term is reassessed if an option is, or not, actually exercised or the Group becomes obliged, or not, to exercise it. The assessment of reasonable certainty is only revised if a significant event or a significant change in circumstances occurs, which affects this assessment, and that is within the control of the lessee. The lease payments are discounted by using the interest rate implicit in the contract or, if not available, the incremental borrowing rate, which is defined as the interest rate that the Group would have to pay to borrow, over a similar term and with a similar security, the funds necessary to obtain an asset of a similar value to the right-of-use asset in a similar economic environment. The lease liability is subsequently measured to reflect interest, lease payments and any lease modifications. The lease liability is presented under the lines short-term debt and long-term debt in the consolidated statement of financial position. The interest expense is presented in the line financing costs in the consolidated income statement.

The right-of-use assets comprise the initial measurement of the corresponding lease liability, lease payments made at or before the commencement date, initial direct costs and estimates of cost to put the underlying asset in the appropriate condition. Right-of-use assets are subsequently measured at cost less accumulated depreciation and impairment losses, adjusted for any remeasurement of the lease liability. They are depreciated over the shorter period of the lease term and the useful life of the underlying asset. Right-of-use-assets are presented in the consolidated statement of financial position under the line property, plant and equipment.

All lease payments on leases are presented as part of cash flows from financing activities, except for the short-term and low-value leases cash flows which are booked under operating activities.

2.17 Intangible Assets

Goodwill represents the excess of the cost of an acquisition over the fair value of the Group's share of the net assets of the acquired subsidiary at the date of acquisition. Goodwill on acquisitions is recognised in the statement of financial position as an intangible asset. Goodwill is tested annually for impairment or more frequently when there are indications of impairment, and carried at cost less accumulated impairment losses. Impairment charges on goodwill are not reversed. Any goodwill or fair value adjustments to the carrying amounts of assets and liabilities arising on the acquisition of a foreign operation are recognised in the local currency at the effective date of the transaction and translated at year-end exchange rates. For the purpose of impairment testing, goodwill is allocated to the cash-generating units being the Group's reportable operating segments: Flavour Division and Fragrance Division, which itself includes two lower levels of cash-generating units related to Expressions Parfumées and Fragrance Oils.

Intangible assets acquired in a business combination are identified and recognised separately from goodwill when they satisfy the definition of an intangible asset and their fair values can be measured reliably.

Internal developments are capitalised as intangible assets when there is an identifiable asset that will generate probable economic benefits and when the cost can be measured reliably. Costs include all costs directly attributable to preparing the asset for use. Development costs previously recognised as an expense are not recognised as an asset in subsequent periods.

Separately acquired intangible assets are capitalised when the identifiable asset will generate probable economic benefits and when its cost can be measured reliably.

Intangible assets are carried at cost less accumulated amortisation and accumulated impairment losses. Amortisation is on a straight-line basis over the estimated economic useful life of the asset. Useful life is determined based on the character of the asset and may be indefinite. In that case, the asset is not amortised but annually tested for impairment. Estimated definite useful life of major classes of amortisable assets are as follows:

 Name and product brands 	2 – 10 years
 Software/ERP system 	3 – 7 years
 Process-oriented technology 	5 – 20 years
 Client relationships 	15 – 23 years

- Supplier relationships 3 years

Gains or losses arising on the disposal of intangible assets are measured as the difference between the net disposal proceeds and the carrying amount with gains being recognised within other operating income and losses being recognised in other operating expense within the income statement.

2.18 Impairment of Long-Lived Assets

Non-financial assets that are subject to depreciation or amortisation are reviewed for impairment whenever events or changes in circumstances indicate that the carrying amount may not be recoverable. When the recoverable amount of a non-financial asset, being the higher of its fair value less cost to sell and its value in use, is less than its carrying amount, then the carrying amount is reduced to the asset's recoverable value. This reduction is recognised as an impairment loss within other operating expense within the income statement. Value in use is determined by using pre-tax cash-flow projections over a five-year period and a terminal value. These are discounted using a pre-tax discount rate that reflects current market conditions of the time value of money and the risks specific to the asset.

Intangible assets with indefinite useful life are tested for impairment annually, and whenever there is an indication that the asset may be impaired.

An impairment loss is reversed if there has been a change in the circumstances used to determine the recoverable amount. A previously recognised impairment loss is reversed only to the extent that the asset's carrying amount does not exceed the carrying amount that would have been determined, net of depreciation or amortisation, if no impairment loss had been recognised.

2.19 Borrowing Costs

Borrowing costs directly attributable to the acquisition, construction or production of qualifying assets, which are assets that necessarily take a substantial period of time to prepare for their intended use, are added to the cost of those assets, until such time as the assets are substantially ready for their intended use.

Investment income earned on the temporary investment of specific borrowings pending their expenditure on qualifying assets is deducted from the borrowing costs eligible for capitalisation. All other borrowing costs are recognised in the income statement in the period in which they are incurred.

2.20 Accounts Payable - Trade and Others

Trade payables are obligations to pay for goods or services that have been acquired in the ordinary course of business from suppliers and are carried at amortised cost.

2.21 Debt

The proceeds of straight bonds, of private placements and of debt issued are recognised as the proceeds received, net of transaction costs incurred. Any discount arising from the coupon rate, represented by the difference between the net proceeds and the redemption value, is amortised using the effective interest rate method and charged to interest expense over the life of the bonds or the private placements. Debt is derecognised at redemption date.

Debt is classified within current liabilities unless the Group has an unconditional right to defer settlement of the liability for at least twelve months after the statement of financial position date.

2.22 Provisions

Provisions are recognised when the Group has a present legal or constructive obligation as a result of past events, for which it is probable that an outflow of resources embodying economic benefits will be required to settle the obligation, and for which a reliable estimate of the amount of the obligation can be made. Provisions are reviewed regularly and are adjusted where necessary to reflect the current best estimates of the obligation.

2.23 Own Equity Instruments

Own equity instruments are own shares and derivatives on own shares. Purchases and sales are accounted for at the settlement date.

Purchases of own shares are recognised at acquisition cost including transaction costs as a deduction from equity. The original cost of acquisition, results from resale and other movements are recognised as changes in equity, net. Treasury shares acquired by the execution of own equity derivatives are recognised at the execution date market price.

The settlement and the contract for derivatives on own shares determine the categorisation of each instrument. When the contract assumes the settlement is made by exchanging a fixed amount of cash for a fixed number of treasury shares, the contract is recognised in equity except for a forward contract to buy and write put options which is recognised as a financial liability. When the contract assumes the settlement either net in cash or net in treasury shares or in the case of option of settlement, the contract is recognised as a derivative. Instruments recognised in equity are recognised at acquisition cost including transaction costs. Instruments recognised as financial liabilities are recognised at the net present value of the strike price of the derivative on own shares with the interest charge recognised over the life of the derivative in the line Financing costs of the income statement. They are derecognised when the Group has lost control of the contractual rights of the derivative, with the realised gain or loss recognised in equity.

At each statement of financial position date instruments recognised as derivatives are valued at fair value based on quoted market prices, with any unrealised gain or loss recognised in the line Other financial income (expense), net in the income statement. They are derecognised when the Group has lost control of the contractual rights of the derivatives, with any realised gain or loss recognised.

2.24 Share Capital

Ordinary shares are classified as equity. Incremental costs directly attributable to the issue of new shares or options are shown in equity as a deduction, net of tax, from the proceeds.

2.25 Statement of Cash Flows

Cash flows from operating activities arise from the principal activities of the Group in the Fragrance and Flavour businesses. The indirect method is used whereby the operating income is adjusted for the transactions of a non-cash nature in order to derive the cash generated from operations. It includes income tax paid on all activities.

Cash flows from financing activities are primarily the proceeds from the issue and repayment of the debt instruments, the dividend payment to shareholders and interest paid. Cash flows from long-term and short-term borrowings are reported separately of gross cash receipts and gross cash payments.

Cash flows from investing activities arise principally from the investments in property, plant and equipment and intangible assets, from the acquisition of subsidiaries, and from the transactions with jointly controlled entities.

2.26 Distribution to the Shareholders

Dividend distributions or distributions out of statutory capital reserves from 'capital contributions – additional paid-in capital' are recognised in the period in which they are approved by the Group's shareholders.

3. Critical Accounting Estimates and Judgments

The estimates and underlying assumptions are reviewed on an ongoing basis and are based on historical experience and other factors, including expectation of future events that are believed to be reasonable under the circumstances.

3.1 Critical Accounting Estimates and Assumptions

The key assumptions concerning the future, and other key sources of estimation uncertainty at the statement of financial position date that have a significant risk of causing a material adjustment to the carrying amounts of assets and liabilities within the next financial year, are for the most part related to:

- In a business combination, the determination of the fair value of the identifiable assets acquired, particularly intangibles, and the liability requiring estimations which are based on all available information and in some cases on assumptions with respect to the timing and amount of future revenues and expenses associated with an asset. The purchase price is allocated to the underlying acquired assets and liabilities based on their estimated fair value at the time of acquisition. The excess is reported as goodwill. As a result, the purchase price allocation impacts reported assets and liabilities, future net earnings due to the impact on future depreciation and amortisation expense and impairment charges (Note 6);
- The impairment of goodwill requiring estimates of the value in use of the cash-generating units to which goodwill is allocated (Note 22);
- The impairment of long-lived assets requiring estimates to measure the recoverable amount of an asset or group of assets (Note 21 and 22);
- The calculation of the present value of defined benefit obligations requiring financial and demographic assumptions (Note 8);
- The determination and provision for income taxes requiring estimated calculations for which the ultimate tax determination is uncertain (Note 16);
- The provisions requiring assumptions to determine reliable best estimates (Note 26); and
- The contingent liabilities assessment (Note 30).

If, in the future, estimates and assumptions, which are based on management's best judgment at the date of the financial statements, deviate from the actual circumstances, the original estimates and assumptions will be modified as appropriate in the year in which the circumstances change.

50 Consolidated financial report Notes to the consolidated financial statements

3.2 Critical Judgments in Applying the Entity's Accounting Policies

In the process of applying the Group's accounting policies, management has made the following judgments, apart from those involving estimates, which have the most significant effect on the amounts recognised in the consolidated financial statements:

- Computer software and Enterprise Resource Planning: Computer software is internally developed programmes or modifications that result in new or in substantial improvements of existing IT systems and applications (Note 22); and
- Internal developments on formulas, technologies and products: The outcome of these developments depends on their final assemblage and application, which varies to meet customer needs, and consequently the future economic benefits of these developments are not certain. Thus the criteria for the recognition as an asset of the internal developments on formulas, technologies and products are generally not met. The expenditures on these activities are recognised as expense in the period in which they are incurred.

4. Foreign Exchange Rates

Foreign currency to Swiss francs exchange rates	ISO code	Units	31 Dec 2019	Average 2019	31 Dec 2018 Av	verage 2018	31 Dec 2017	Average 2017
US dollar	USD	1	0.97	0.99	0.98	0.98	0.97	0.98
Euro	EUR	1	1.09	1.11	1.13	1.15	1.17	1.11
Pound	GBP	1	1.28	1.27	1.25	1.30	1.32	1.27
Yen	JPY	100	0.89	0.91	0.90	0.88	0.86	0.88
Singapore dollar	SGD	1	0.72	0.73	0.72	0.72	0.73	0.71
Real	BRL	1	0.24	0.25	0.25	0.27	0.30	0.31
Renminbi	CNY	1	0.14	0.14	0.14	0.15	0.15	0.15
Mexican peso	MXN	100	5.13	5.13	5.01	5.08	4.96	5.20
Rupiah	IDR	10,000	0.70	0.70	0.68	0.69	0.72	0.73

5. Financial Risk Management

5.1 Capital Management

The objective of the Group when managing capital is to maintain the ability to continue as a going concern whilst maximising shareholder value through an optimal balance of debt and equity.

In order to maintain or adjust the capital structure, management may increase or decrease leverage by issuing or reimbursing debt, and may propose to adjust the amounts distributed to the shareholders, return capital to shareholders, issue new shares and cancel shares through share buyback programmes.

The Group monitors its capital structure on the basis of a leverage ratio, defined as net debt divided by the equity plus net debt. Net debt is calculated as the total of the consolidated short-term and long-term debt, less cash and cash equivalents. Equity is calculated as the total equity attributable to equity holders of the parent excluding the defined benefit pension plans remeasurement elements.

The Group has entered into several private placements which contain various covenants with externally imposed capital requirements. The Group was in compliance with these requirements as at 31 December 2019 and 2018.

The leverage ratio as at 31 December was as follows:

in millions of Swiss francs	Note	2019	2018
Short-term debt	24	335	4
Long-term debt	24	3,796	3,266
Less: cash and cash equivalents	18	(452)	(423)
Net debt		3,679	2,847
Total equity attributable to equity holders of the parent		3,640	3,710
Remeasurement of post-employment benefit obligations	8	525	431
Equity		4,165	4,141
Net debt and equity		7,844	6,988
Leverage ratio		47%	41%

The Group is committed to maintaining an investment grade credit profile, as defined by external ratings agencies. The net debt was CHF 3,679 million at December 2019 up from CHF 2,847 million as at December 2018, following the recent acquisitions and the adoption of IFRS 16.

5.2 Financial Risk Management

The Group's activities expose it to a variety of financial risks: market risk (including currency risk, interest rate risk and price risk), credit risk and liquidity risk. The Group's overall risk management programme focuses on the unpredictability of financial markets and seeks to minimise potential adverse effects on the Group's financial performance. The Group generally enters into financial derivative transactions to hedge underlying business related exposures.

Risk management is carried out by a team within the central treasury department (hereafter 'Group Treasury') under the risk management policies approved by the Board of Directors. The Board of Directors provides written principles for overall risk management, as well as written policies covering specific areas, such as foreign exchange risk, interest rate risk and credit risk, use of derivative financial instruments and non-derivative financial instruments, and investment of excess liquidity.

Group Treasury monitors and manages financial risks relating to the operations of the Group through internal risk reports which analyse exposures by degree and magnitude of risk. To manage the interest rate and currency risk arising from the Group's operations and its sources of finance, the Group enters into derivative transactions, primarily interest rate swaps, forward currency contracts and options. Compliance with policies and exposure limits is reviewed by the treasury controlling on a continuous basis. Group Treasury issues monthly reports for the Chief Financial Officer and quarterly reports for the Audit Committee.

Categories of financial instruments

The accounting policies for financial instruments have been applied to the line items below:

2019 in millions of Swiss francs	Note	At amortised cost	At fair value through the income statement	Derivatives used for hedge accounting	Other financial liabilities	Total
Current financial assets	Note	COSC	Statement	accounting	liabilities	Total
Cash and cash equivalents	18	452				452
Derivative financial instruments	5.3		24			24
Financial assets at fair value through income statement	5.3		4			4
Accounts receivable – trade	19	1,365				1,365
Other current assets ^a		163				163
Non-current financial assets						
Derivative financial instruments	5.3			1		1
Financial assets at fair value through income statement	5.3		177			177
Total financial assets as at 31 December		1,980	205	1		2,186
Current financial liabilities						
Short-term debt	24	42 ^b			293	335
Derivative financial instruments	5.3		10	19		29
Accounts payable					833	833
Non-current financial liabilities						
Derivative financial instruments	5.3			79		79
Long-term debt	24	399 [♭]			3,397	3,796
Total financial liabilities as at 31 December		441	10	98	4,523	5,072

a) Other current assets consist of other receivables non trade.b) Lease liabilities.

2018 in millions of Swiss francs	Note	At amortised cost	At fair value through the income statement	Derivatives used for hedge accounting	Other financial liabilities	Total
Current financial assets						
Cash and cash equivalents	18	423				423
Derivative financial instruments	5.3		11			11
Financial assets at fair value through income statement	5.3		4			4
Accounts receivable – trade	19	1,253				1,253
Other current assets ^a		238				238
Non-current financial assets						
Derivative financial instruments ^b	5.3			2		2
Financial assets at fair value through income statement	5.3		61			61
Total financial assets as at 31 December		1,914	76	2		1,992
Current financial liabilities						
Short-term debt	24				4	4
Derivative financial instruments	5.3		12			12
Accounts payable					719	719
Non-current financial liabilities						
Derivative financial instruments ^b	5.3			43		43
Long-term debt	24				3,266	3,266
Total financial liabilities as at 31 December			12	43	3,989	4,044

a) Other current assets consist of other receivables non trade.
 b) Derivatives qualified as hedge accounting on non-current transactions are classified and presented as non-current liabilities (Note 2.13).

The carrying amount of each class of financial assets and liabilities disclosed in the previous tables approximates the fair value.

The fair value of each class of financial assets and liabilities, except financial assets and liabilities at amortised cost, is determined by reference to published price quotations and is estimated based on valuation techniques using the quoted market prices. Given the nature of the Group's accounts receivable trade items, the carrying value is considered as equivalent to the fair value.

5.2.1 Market Risk

The Group's activities primarily expose it to the financial risks of changes in foreign currency exchange rates, interest rates and commodity prices. The Group enters into a number of derivative financial instruments to manage its exposure to foreign currency risk and interest rate risk, including:

- Currency derivatives, mainly forward foreign exchange contracts, to hedge the exchange rate risk arising from recorded transactions; and
- Interest rate swaps and other instruments to mitigate the risk of interest rate increases and/or to optimally manage interest rate costs depending on the prevailing interest rate environment.

Market risk exposures are measured using sensitivity analysis. There has been no change during the year in the structure of the Group's exposure to market risks or the manner in which these risks are managed.

5.2.1.1 Foreign Exchange Risk

The Group operates across the world and is exposed to movements in foreign currencies affecting its net income and financial position. Foreign exchange risk arises from future commercial transactions, recognised assets and liabilities, and net investments in foreign operations.

It is the Group's policy to enter into derivative transactions to hedge current, forecasted foreign currency transactions, and translation risk arising from certain investments in foreign operations with a functional currency different from the Group's presentation currency.

In 2018 the Group applied hedge accounting on the net investment in foreign currency in Naturex SA with the aim of being protected from the foreign currency risk on the translation of the investment in Naturex (i.e. EUR) into the Group's presentation currency (i.e. CHF). In total EUR 1,292 million of Euro straight bonds were designated as hedge instruments, corresponding to the net investment in Naturex. This resulted in a gain of CHF 51 million (2018: CHF 37 million), recognised in currency translation differences in equity.

In 2018 and 2019 the Group applied hedge accounting on the foreign currency risk related to the Euro straight bonds coupons, and to the acquisitions of Albert Vieille SAS, drom and the cosmetic business of Indena.

Group Treasury centrally manages foreign exchange risk management activities against the functional currency of each subsidiary, and is required to hedge, whenever cost-effective, their largest exposures.

The measurement of the foreign currency risk expresses the total exposure by currency, which is in the opinion of Group Treasury a representative manner to monitor the risk. It measures the cumulative foreign exchange risk of all subsidiaries of recognised assets and liabilities that are denominated in a currency (e.g. USD) that is not the subsidiary's functional currency (e.g. other than USD).

54 Consolidated financial report Notes to the consolidated financial statements

The following table summarises the significant exposures to the foreign currency risk at the date of the consolidated statement of financial position:

Currency exposure 2019 in millions of Swiss francs	USD	EUR	CHF	GBP	SGD
Currency exposure without hedge ^a	477	(159)	43	(149)	148
Hedged amount	(468)	83	(38)	156	(162)
Currency exposure including hedge	9 ^b	(76)	5	7	(14)

a) + long position; - short position.

b) Mainly due to unhedged positions in countries where hedging is not cost-effective.

Currency exposure 2018 in millions of Swiss francs	USD	EUR	CHF	GBP	SGD
Currency exposure without hedge ^a	484	(334)	12	(152)	155
Hedged amount	(458)	327	9	151	(162)
Currency exposure including hedge	26 ^b	(7)	21	(1)	(7)

a) + long position; - short position.

b) Mainly due to unhedged positions in countries where hedging is not cost-effective.

In the exposure calculations the intra-Group positions, except those related to net investments in foreign operations, are included. The Euro straight bonds designated as hedge instrument for an amount of EUR 1,292 million corresponding to the net investment in the holding of Naturex has been excluded from the EUR exposure to align the currency risk.

The following table summarises the sensitivity to transactional currency exposures of the main currencies as at 31 December:

Currency risks 2019 in millions of Swiss francs	USD	EUR	CHF	GBP	SGD
Reasonable shift	13%	6%	6%	8%	6%
Impact on income statement if the currency strengthens against all other currencies	1	(4)	1	1	(1)
Impact on income statement if the currency weakens against all other currencies	(1)	4	(1)	(1)	1
Currency risks 2018 in millions of Swiss francs	USD	EUR	CHF	GBP	SGD
Reasonable shift	9%	14%	7%	8%	7%
Impact on income statement if the currency strengthens against all other currencies		(6)	1	-	(1)
Impact on income statement if the currency weakens against all other currencies	(2)	6	(1)	_	1

The sensitivity is based on the exposure at the date of the consolidated statement of financial position and based on assumptions deemed reasonable by management, showing the impact on income before tax. Management uses historical volatilities of the significant currencies contributing to the exposure to determine the reasonable change.

Argentina became hyperinflationary effective 1 July 2018, requiring retroactive implementation of hyperinflation accounting as of 1 January 2018. The impact of the restatement of the non-monetary assets and liabilities of the subsidiaries in Argentina with the general price index at the beginning of the period is recorded in the opening equity. In the current year the subsequent loss resulting from the restatement of non-monetary assets of CHF 8 million (2018: CHF 1 million gain) is recorded in other financial income (expense), net.

5.2.1.2 Interest Rate Risk

The Group is exposed to interest rate risk because entities in the Group borrow funds at both fixed and floating interest rates, and invests in debt financial instruments. Borrowings issued at variable rates expose the Group to cash flow interest rate risk which is partially counterbalanced by cash held at variable rates. Borrowings issued at fixed rates expose the Group to fair value interest rate risk.

Group Treasury manages interest rate risk centrally by simulating various scenarios on liabilities taking into consideration refinancing, renewal of existing positions and hedging. Hedging strategies are applied by either positioning the liabilities or protecting interest expense through different interest cycles. Hedging activities are regularly evaluated to align interest rate views and define risk limits. Group Treasury manages interest rate risk mainly by the use of interest rate swap contracts.

The following table shows the sensitivity to interest rate changes:

As at 31 December 2019 in millions of Swiss francs	150 basis points increase	25 basis points decrease
Impact on income statement	-	-
Impact on equity	126	(25)
As at 31 December 2018 in millions of Swiss francs	150 basis points increase	25 basis points decrease
Impact on income statement	-	-
Impact on equity	57	(11)

The sensitivity is based on exposure on net liabilities at the date of the consolidated statement of financial position using assumptions which have been deemed reasonable by management showing the impact on the income before tax.

Cash flow hedges

Inception date	ו Hedged items	Hedge instruments	Objectives	Comments
2011/ 2012	Highly probable future debt issuances in 2014.	Several forward starting interest rate swaps commencing in 2014, totalling CHF 250 million with an average rate of 1.54% and a 5 year maturity.	Protection against future increases in CHF interest rates and to fix the interest rates.	In March 2014, the Group issued a 1.00% 6.5 year public bond with a nominal value of CHF 100 million; and a 1.75% 10 year public bond with a nominal value of CHF 150 million. Correspondingly, hedge positions assigned to this bond issuance have been closed. The amortisation of the realised loss of CHF 15 million was recognised in Financing costs over 5 years until 19 March 2019.
2012	Highly probable future debt issuances in 2016.	Several forward starting interest rate swaps commencing in 2016, totalling CHF 75 million with an average rate of 1.63% and a 5 year maturity.	Protection against future increases in CHF interest rates and to fix the interest rates.	In December 2016, the Group issued a 0.000% 6 year public bond with a nominal value of CHF 100 million; and a 0.625% 15 year public bond with a nominal value of CHF 200 million. Correspondingly, hedge positions assigned to this bond issuance have been closed. The amortisation of the realised loss of CHF 8 million is recognised in Financing costs over 5 years until 7 December 2021.
2012	Highly probable future private placements issuance in the USA in 2013.	Several derivatives instruments fixing the interest rate at 1.80% on average for a total amount of USD 100 million.	Protection against short-term increases in USD interest rates and to fix the interest rates.	The cash flow hedges were effective during the period. The amount of USD 1 million (equivalent to CHF 1 million) deferred in hedging reserve in other comprehensive income is recycled over the next 10 years as Financing cost from 6 February 2013, the date when the proceeds were received.
2012/ 2014	Highly probable future debt issuances in 2018.	Several forward starting interest rate swaps commencing in 2018, totalling CHF 150 million with an average rate of 1.90% and a 5 year maturity.	Protection against future increases in CHF interest rates and to fix the interest rates.	In April 2018, the Group issued a 2 year floating rate public bond with a nominal value of CHF 150 million; and a 7 year 0.375% fixed rate public bond with a nominal value of CHF 200 million. Correspondingly, hedge positions assigned to this bond issuance have been closed. The amortisation of the realised loss of CHF 15 million is recognised in Financing costs over 5 years until April 2023.

56 Consolidated financial report Notes to the consolidated financial statements

Inception date	Hedged items	Hedge instruments	Objectives	Comments
2014/ 2015	Highly probable future debt issuances in 2020.	Several forward starting interest rate swaps commencing in 2020, totalling CHF 75 million with an average rate of 2.12% and a 10 year maturity.	Protection against future increases in CHF interest rates and to fix the interest rates.	The cash flow hedges were effective during the year.
2014/ 2015	Highly probable future debt issuances in 2021.	Several forward starting interest rate swaps commencing in 2021, totalling CHF 125 million with an average rate of 2.05% and a 10 year maturity.	Protection against future increases in CHF interest rates and to fix the interest rates.	The cash flow hedges were effective during the year.
2014/ 2015	Highly probable future debt issuances in 2024.	Several forward starting interest rate swaps commencing in 2024, totalling CHF 100 million with an average rate of 2.35% and a 10 year maturity.	Protection against future increases in CHF interest rates and to fix the interest rates.	The cash flow hedges were effective during the year.
2016/ 2017	Highly probable future debt issuances in 2031.	Several forward starting interest rate swaps commencing in 2031, totalling CHF 100 million with an average rate of 0.92% and a 10 year maturity.	Protection against future increases in CHF interest rates and to fix the interest rates.	The cash flow hedges were effective during the year.
2018/ 2019	Highly probable future debt issuance in 2020.	Several forward starting interest rate swaps commencing in 2020, totalling CHF 50 million with an average rate of 0.27% and a 5 year maturity.	Protection against future increases in CHF interest rates and to fix the interest rates.	The cash flow hedges were effective during the year.
2018	Highly probable future debt issuance in 2025.	One forward starting interest rate swap commencing in 2025, totalling CHF 25 million with an average rate of 1.28% and a 5 year maturity.	Protection against future increases in CHF interest rates and to fix the interest rates.	The cash flow hedges were effective during the year.
June 2018	Highly probable future debt issuance in December 2018.	Several forward starting interest rate swaps commencing in December 2018 totalling EUR 400 million with an average rate of 1.05% and respectively 7 and 10 year maturities.	Protection against future increase in EUR interest rates and to fix the interest rates	In September 2018, the Group issued a dual tranche placement of Euro bond, totalling EUR 1,300 million, respectively of EUR 500 million at a rate of 1.125% for 7 years and EUR 800 million at the rate of 2.000% for 12 years. Correspondingly, hedge positions assigned to this bond issuance have been closed. The amortisation of the realised loss is recognised in Financing costs for CHF 1 million over 7 years until September 2025, and CHF 5 million over 10 years until September 2028.
2019	Highly probable future debt issuance in 2024.	One forward starting interest rate swap commencing in 2024, totalling EUR 50 million with an average rate of 1.68% and a 7 year maturity.	Protection against future increases in EUR interest rates and to fix the interest rates.	The cash flow hedges were effective during the year.
2019	Highly probable future debt issuance in 2025.	Several forward starting interest rate swaps commencing in 2025, totalling EUR 200 million with an average rate of 1.50% and a 7 year maturity.	Protection against future increases in EUR interest rates and to fix the interest rates.	The cash flow hedges were effective during the year.
2019	Highly probable future debt issuance in 2030.	Several forward starting interest rate swaps commencing in 2030, totalling EUR 275 million with an average rate of 1.39% and a 10 year maturity.	Protection against future increases in EUR interest rates and to fix the interest rates.	The cash flow hedges were effective during the year.

The carrying amount of the total cash flow hedges at 31 December 2019 is CHF 97 million (2018: CHF 41 million).

5.2.1.3 Price Risk

The Group is exposed to equity price risk arising from equity investments held classified at fair value through income statement. The Group manages its price risk through a diversification of portfolios within the limits approved by the Board of Directors.

The Group holds its own shares to meet future expected obligations under the various share-based payment schemes.

Sensitivity analysis

The Group's equity portfolio is composed of US and EUR shares. The benchmark for the reasonable change is an average of historical volatility of US indexes (16% for the last three years) and of CAC PME index (18% for the last three years).

The sensitivity analysis has been determined based on the exposure to equity price risks at the end of the reporting period:

2019 in millions of Swiss francs	Equity price increase	Equity price decrease
Impact on income statement	26	(26)
2018 – reasonable shifts: 16% US in millions of Swiss francs	Equity price increase	Equity price decrease
Impact on income statement	5	(5)

5.2.2 Credit Risk

Credit risk refers to the risk that a counterparty will default on its contractual obligations resulting in a financial loss to the Group. Commercial credit risk is managed by the Group's subsidiaries and monitored on a Group basis whilst counterparty risk related to financial institutions is centrally managed within the Group Treasury function.

Trade receivables are subject to a policy of active risk management which focuses on the assessment of country risk, credit limits, ongoing credit evaluation and account monitoring procedures. Generally, there is no significant concentration of trade receivables or commercial counterparty credit risk, due to the large number of customers that the Group deals with and their wide geographical spread with the exception of one single external customer that generates revenues, mainly attributable to the Fragrance Division, of approximately CHF 581 million (2018: CHF 573 million). Countries, credit limits and exposures are continuously monitored.

The credit risk on liquid funds, derivatives and other monetary financial assets is limited because the counterparties are financial institutions with investment grade ratings.

The following table presents the credit risk exposure to individual financial institutions:

			2019			2018
	Total in Mio CHF	Max. with any individual bank in Mio CHF	Number of banks	Total in Mio CHF	Max. with any individual bank in Mio CHF	Number of banks
AAA – range	6	6	1	2	2	1
AA – range	6	4	4	75	74	2
A – range	136	95	10	102	72	11
BBB – range	271	132	7	232	128	7

The carrying amount of financial assets recognised in the consolidated financial statements, which is net of impairment losses, represents the Group's maximum exposure to credit risk.

5.2.3 Liquidity Risk

The Group manages liquidity risk by maintaining sufficient cash, marketable securities, availability of funds through an adequate amount of committed credit facilities and the ability to close out market positions. Due to the dynamic nature of the underlying businesses, Group Treasury maintains flexibility in funding by maintaining availability under committed and uncommitted credit lines.

Group Treasury monitors and manages cash at the Group level and defines the maximum cash level at subsidiary level. Cash surpluses held by subsidiaries over and above amounts required for working capital management are transferred to the central treasury centre. The surplus of cash is generally invested in interest bearing current accounts, time deposits, money market deposits and funds. When necessary, intercompany loans are granted by the Group to subsidiaries to meet their non-recurrent payment obligations.

The following table analyses the Group's remaining contractual maturity for financial liabilities and derivative financial instruments. The table has been drawn up based on the undiscounted cash flows of financial liabilities based on the earliest date on which the Group is obliged to pay. The table includes both interest and principal cash flows:

2019 in millions of Swiss francs	Up to 6 months	6 – 12 months	1 – 5 years	Over 5 years	Total
Short-term debt (excluding bank overdrafts)	(192)	(101)			(293)
Accounts payable	(833)				(833)
Net settled derivative financial instruments	-	(1)	(19)	(79)	(99)
Gross settled derivative financial instruments – outflows	(2,143)	(429)			(2,572)
Gross settled derivative financial instruments – inflows	2,155	431			2,586
Long-term debt	(15)	(33)	(1,709)	(1,993)	(3,750)
Balance as at 31 December	(1,028)	(133)	(1,728)	(2,072)	(4,961)
2018 in millions of Swiss francs	Up to 6 months	6 – 12 months	1 – 5 years	Over 5 years	Total
Short-term debt (excluding bank overdrafts)					
Accounts payable	(719)				(719)
Net settled derivative financial instruments			(11)	(30)	(41)
Gross settled derivative financial instruments – outflows	(1,435)	(420)			(1,855)
Gross settled derivative financial instruments – inflows	1,435	419			1,854
Long-term debt	(14)	(32)	(1,137)	(2,459)	(3,642)
Balance as at 31 December	(733)	(33)	(1,148)	(2,489)	(4,403)

The undiscounted cash flows related to lease liabilities are CHF 47 million within 1 year, CHF 92 million within 1 to 5 years and CHF 357 million thereafter.

5.3 Fair Value Measurements

The following tables present the Group's assets and liabilities that are measured subsequent to initial recognition at fair value, grouped into levels 1 to 3 based on the degree to which the fair value is measured:

- Level 1 inputs to measure fair value are those derived from quoted prices (unadjusted) in active markets for identical assets or liabilities;
- Level 2 inputs to measure fair value are those derived from inputs other than quoted prices included within Level 1 that are
 observable for the asset or liability, either directly (i.e. as prices) or indirectly (i.e. derived from prices); and
- Level 3 inputs to measure fair value are those derived from valuation techniques that include inputs for the asset or liability that are not based on observable market data (unobservable inputs).

2019 in millions of Swiss francs	Level 1	Level 2	Level 3	Total
Financial assets at fair value through income statement				
Forward foreign exchange contracts		24		24
Swaps (hedge accounting)		1		1
Corporate owned life insurance		36		36
Equity securities	112	16		128
Debt securities		17		17
Total assets	112	94		206
Financial liabilities at fair value through income statement				
Forward foreign exchange contracts		10		10
Swaps (hedge accounting)		98		98
Swaps (no hedge accounting)		-		-
Totalliabilities		108		108
2018 in millions of Swiss francs	Level 1	Level 2	Level 3	Total
Financial assets at fair value through income statement				
Forward foreign exchange contracts		11		11
Swaps (hedge accounting)		2		2
Corporate owned life insurance		31		31
Equity securities	2	13		15
Debt securities		19		19
Total assets	2	76		78
Financial liabilities at fair value through income statement				
Forward foreign exchange contracts		12		12
Swaps (hedge accounting)		43		43
Swaps (no hedge accounting)				
Total liabilities		55		55

Financial assets and liabilities at fair value through income statement are measured with Level 1 and Level 2 inputs. They mainly consist of marketable securities quoted on financial market, of forward foreign exchange contracts that are measured using quoted forward exchange rates and yield curves derived from quoted interest rates matching maturities of the contracts, of interest swaps that are measured using quoted interest rates and yield curves derived from quoted forward for quoted interest rates matching maturities of the contracts, of maturities of the contracts, and of corporate owned life insurance (COLI) that are measured on quoted instruments with similar credit ratings and terms in a mix of money market, fixed income and equity funds managed by unrelated fund managers.

There was no transfer between the level categories in the period.

6. Acquisitions

Acquisitions 2019

During the year 2019 Givaudan made five acquisitions, AMSilk, Albert Vieille, Fragrance Oils, Golden Frog and drom.

AMSilk

On 25 April 2019 Givaudan acquired the cosmetics business of AMSilk GmbH for a purchase price of CHF 7 million. AMSilk is the world's first industrial supplier of vegan silk biopolymers and has its headquarters near Munich, Germany. AMSilk offers a range of high-performance biosourced polypeptides with unique functional properties in the field of cosmetics. These vegan biopolymers offer a broad range of applications across categories such as hair care and skin care with benefits like silk touch, anti-pollution or colour protection of the hair. Over the last 9 years, they have filed 10 patents for the use of biopolymers in cosmetic applications. From 25 April 2019, the acquisition contributed CHF 0.4 million of sales to the Group's consolidated results.

The identifiable assets and liabilities of the cosmetics business of AMSilk acquired are recorded at fair value at the date of acquisition and no goodwill has been recognised. In compliance with IFRS 3, these values determined are provisional and the Group has twelve months from the date of acquisition to finalise the allocation of the acquisition price.

Albert Vieille

On 3 May 2019 Givaudan acquired 100% of the share capital of Albert Vieille SAS and its affiliates for a purchase price of CHF 54 million. Albert Vieille has unique know-how in the realm of aromatic plants and specialises in 100% pure essential oils and speciality natural ingredients. The natural ingredients are used for the formulation of perfumes and aromatherapy products. With its origins dating back to 1920, and with more than 60 employees, Albert Vieille is based close to Grasse, in France, and has a manufacturing facility in Spain, with its products sold globally through a network of distributors. They source their raw materials across the world, where fragrant crops are harvested and have developed over many years strong capabilities in natural ingredients sourcing and processing. From 3 May 2019, the acquisition contributed CHF 15 million of sales to the Group's consolidated results.

The goodwill of CHF 27 million arising on the acquisition relates mainly to the value of the qualified workforce and expected synergies that do not meet the criteria for recognition as separable intangible assets. The identifiable assets and liabilities of Albert Vieille acquired are recorded at fair value at the date of acquisition.

In compliance with IFRS 3, these values determined are provisional and the Group has twelve months from the date of acquisition to finalise the allocation of the acquisition price.

Fragrance Oils

On 21 August 2019 Givaudan acquired 100% of the share capital of Fragrance Oils Limited and its affiliates for a purchase price of CHF 244 million. Founded in 1967, Fragrance Oils is a leading British-based manufacturer and marketer of innovative speciality fragrances for fine fragrances, personal and home care applications. Their state-of-the-art manufacturing facility in Radcliffe, UK, employs over 250 employees and sells its products in more than 90 countries, in particular in high growth markets. From 21 August 2019, the acquisition contributed CHF 22 million of sales to the Group's consolidated results.

The identifiable assets and liabilities of Fragrance Oils acquired are recorded at fair value at the date of acquisition. Total net assets acquired of CHF 139 million consist of cash (CHF 25 million), working capital (CHF 21 million), fixed assets (CHF 24 million), intangible assets which are comprised of process knowledge, client relationships and brand name (CHF 91 million), deferred tax liabilities (CHF 17 million) and other liabilities (CHF 5 million). The total purchase price of CHF 244 million was settled in cash, resulting in goodwill of CHF 105 million which relates mainly to the value of the qualified workforce and expected synergies that do not meet the criteria for recognition as separable intangible assets.

In compliance with IFRS 3, these values determined are provisional and the Group has twelve months from the date of acquisition to finalise the allocation of the acquisition price.

Golden Frog

On 30 August 2019 Givaudan acquired 100% of the share capital of Golden Frog Flavor-Fragrance Manufacture Corporation, a Vietnamese flavour company, for a purchase price of CHF 30 million. Golden Frog manufactures natural flavours, extracts and

essential oils for the food and beverage industry. It offers a wide range of natural ingredients including herbs, spices, fruit and vegetable extracts and essential oils from the great biodiversity of Vietnam. With headquarters and manufacturing facilities in the Ho Chi Minh area, Golden Frog employs 156 people and caters to the needs of the South East Asian markets. From 30 August 2019, the acquisition contributed CHF 4 million of sales to the Group's consolidated results.

The goodwill of CHF 11 million arising on the acquisition relates mainly to the value of the qualified workforce and expected synergies that do not meet the criteria for recognition as separable intangible assets. The identifiable assets and liabilities of Golden Frog acquired are recorded at fair value at the date of acquisition.

In compliance with IFRS 3, these values determined are provisional and the Group has twelve months from the date of acquisition to finalise the allocation of the acquisition price.

drom

On 6 September 2019 Givaudan acquired 100% of the share capital of drom fragrances GmbH & Co. KG and its affiliates for a purchase price of CHF 180 million. Founded in 1911, drom is a global perfume house creating fragrances for consumer products and fine fragrance customers across the world. Headquartered near Munich, in Germany, drom has manufacturing facilities in Germany, China, the USA and Brazil. The company employs 489 people globally. From 6 September 2019, the acquisition contributed CHF 44 million of sales to the Group's consolidated results.

The identifiable assets and liabilities of drom acquired are recorded at fair value at the date of acquisition. Total net assets acquired of CHF 98 million consist of cash (CHF 11 million), working capital (CHF 40 million), fixed assets (CHF 28 million), intangible assets which are comprised of process knowledge, client relationships and brand name (CHF 98 million), deferred tax liabilities (CHF 27 million), short-term loans (CHF 25 million) and other liabilities (CHF 27 million). The total purchase price of CHF 180 million was settled in cash, resulting in goodwill of CHF 82 million which relates mainly to the value of the qualified workforce and expected synergies that do not meet the criteria for recognition as separable intangible assets.

In compliance with IFRS 3, these values determined are provisional and the Group has twelve months from the date of acquisition to finalise the allocation of the acquisition price.

Acquisitions 2018

During the year 2018 Givaudan made three acquisitions, Naturex, Expressions Parfumées and Centroflora Nutra.

Naturex

On 5 June 2018 Givaudan acquired 40.5% of the shares of Naturex for a price of EUR 135 per share and a total consideration of EUR 523 million, equivalent to CHF 606 million, and subsequently launched a mandatory public cash tender offer for the remaining shares on 28 June 2018. On 9 August 2018, following the primary tender offer period, Givaudan held 97.24% of the shares of Naturex and has taken effective control of the company. Following the completion of a second tender offer period on 13 September 2018, Givaudan held 98.06% of the shares of Naturex and achieved 100% share ownership on 18 September 2018, following completion of the 'squeeze out' process of the remaining shares. The total consideration paid for the completed acquisition amounts to EUR 1,292 million, equivalent to CHF 1,489 million.

Naturex is an international leader in plant extraction and the development of natural ingredients and solutions for the food, health and beauty sectors. Naturex is headquartered in Avignon, France and reported sales of EUR 405 million in 2017. It operates from 16 production sites around the world and employs 1,700 people.

Givaudan classified its initial investment in Naturex as a financial instrument, as it did not control or exert significant influence over Naturex, demonstrated by the absence of Givaudan representatives in the Board of Directors or Executive Management of Naturex. As of the acquisition date Naturex has been fully consolidated into the Givaudan Group. Immediately prior to the acquisition date the fair value of the initial investment remained unchanged at EUR 523 million (CHF 606 million), therefore no gain or loss has been recognised in the statement of comprehensive income. In accordance with IFRS 3, the Group has completed the acquisition price allocation in the twelve months following the acquisition date. The identifiable assets and liabilities of Naturex acquired are recorded at fair value (at the date of acquisition) and are as follows:

in millions of Swiss francs	Acq Provisional fair value	isition price allocation adjustment	Final fair value at t of acquisitic	
Cash and cash equivalents	20		· · · ·	20
Accounts receivable	85			85
Inventories	186			186
Other current assets	28			28
Property, plant and equipment	203			203
- Client relationships	285		285	
- Supplier relationships	42		42	
- Process-oriented technology and other	111		111	
- Name and product brands	57		57	
- Software / ERP system	3		3	
Total identified intangible assets	498			498
Other non-current assets	28			28
Accounts payable	(52)			(52)
Other payables	(32)			(32)
Provisions	(13)			(13)
Debt	(248)			(248)
Deferred tax liabilities	(117)			(117)
Net assets acquired	586			586
Cash consideration	1,448			1,448
Non-controlling interest	54	9		63
Goodwill	916	9		925

An acquisition price allocation adjustment was recorded in order to account for CHF 9 million additional non-controlling interests that relate to 60,295 vested equity-settled share based instruments, not recognised in the provisional acquisition price allocation. Following this adjustment, the goodwill arising on the acquisition increased to CHF 925 million (EUR 802 million) and relates mainly to the value of the qualified workforce and expected synergies that do not meet the criteria for recognition as separable intangible assets. The total amount of goodwill that is expected to be deductible for tax purposes is nil.

The acquired receivables are fair valued at CHF 85 million. The gross contractual amounts of the receivables acquired are CHF 86 million. The best estimation at the acquisition date of the contractual cash flows not to be collected amounts to CHF 1 million.

The non-controlling interest at the date of acquisition consists of a non-controlling interest of 2.76% of the shares of Naturex valued at EUR 135 per share for a total amount of CHF 41 million (EUR 35 million). The non-controlling interest also includes 142,005 vested equity-settled share based instruments for an amount of CHF 22 million (EUR 19 million). At the point in time in the future when the vested equity-settled shared based instruments will be exercised, Givaudan has the right to purchase the shares back at a price of EUR 135 per share.

Expressions Parfumées

On 4 June 2018 Givaudan acquired 100% of the share capital of Expressions Parfumées and its affiliates for a purchase price of CHF 199 million. Expressions Parfumées, a French fragrance creation house, strengthens the access to local and regional customers and expands naturals capabilities in the fragrance business. With headquarters in Grasse, France, the historic area of perfumery, Expressions Parfumées operates throughout Europe, Africa and the Middle East from locations in Grasse (France), Milan (Italy) and Dubai (United Arab Emirates), employing globally 200 people.

The identifiable assets and liabilities of Expressions Parfumées acquired are recorded at fair value at the date of acquisition. Total net assets acquired of CHF 54 million consist of cash (CHF 7 million), working capital (CHF 18 million), fixed assets (CHF 26 million), intangible assets which are comprised of process knowledge, client relationships, name brand (CHF 46 million), deferred tax

liabilities (CHF 16 million) and other liabilities (CHF 27 million). The total purchase price of CHF 199 million was settled in cash, resulting in goodwill of CHF 145 million that relates mainly to the value of the qualified workforce and expected synergies that do not meet the criteria for recognition as separable intangible assets. The allocation of the acquisition price has been finalised and no adjustments were made to the acquisition values.

Centroflora Nutra

On 14 May 2018 Givaudan acquired 100% of the share capital of Centroflora Nutra, the Nutrition Division of Centroflora Group, for a purchase price of CHF 55 million. The company manufactures botanical extracts and dehydrated fruits for the food, beverage and consumer goods sectors and offers a wide variety of plant extracts from various regions of the world, with a particular focus on those from the great biodiversity of Brazil. With headquarters and a manufacturing facility in Botucatu, Brazil, Centroflora Nutra employs 116 people and exports products globally.

The goodwill of CHF 39 million arising on the acquisition relates mainly to the value of the qualified workforce and expected synergies that do not meet the criteria for recognition as separable intangible assets. The identifiable assets and liabilities of Centroflora Nutra acquired are recorded at fair value at the date of acquisition. The allocation of the acquisition price has been finalised in the twelve months following the acquisition date. The allocation of the acquisition price has been updated and an additional CHF 2 million has been allocated to the goodwill.

7. Segment Information

Management has determined the operating segments based on the reports reviewed by the Executive Committee that are used to allocate resources to the segments and to assess their performance. The Executive Committee considers the business from a divisional perspective:

Fragrances Manufacture and sale of fragrances into three global business units: Fine Fragrances, Consumer Products and, Fragrance Ingredients and Active Beauty. Expressions Parfumées and Fragrance Oils are both included in Fine Fragrances and Consumer Products; and
 Flavours Manufacture and sale of flavours into five business units: Beverages, Dairy, Savoury, Sweet Goods and Natural Ingredients. The information of these business units are reviewed by the Executive Committee primarily by region.

The performance of the operating segments is based on EBITDA as a percentage of sales.

Business segments

			Fragrances		Flavours		Group
in millions of Swiss francs	Note	2019	2018	2019	2018	2019	2018
Segment sales		2,799	2,525	3,410	3,009	6,209	5,534
Less inter segment sales ^a		-	-	(6)	(7)	(6)	(7)
Segment sales to third parties		2,799	2,525	3,404	3,002	6,203	5,527
EBITDA		555	508	720	637	1,275	1,145
as % of sales		19.8%	20.1%	21.1%	21.2%	20.6%	20.7%
Depreciation	21	(73)	(51)	(120)	(76)	(193)	(127)
Amortisation	22	(49)	(44)	(112)	(81)	(161)	(125)
Impairment of long-lived assets	21, 22	-	-	(1)	(10)	(1)	(10)
Additions to Property, plant and equipment	21	160	84	330	174	490	258
Acquisitions of Property, plant and equipment	6,21	59	30	5	201	64	231
Additions to Intangible assets	22	27	26	26	29	53	55
Acquisitions of Intangible assets (excluding goodwill)	6, 22	210	47	13	513	223	560
Total gross investments		456	187	374	917	830	1,104

a) Transfer prices for inter-divisional sales are set on an arm's length basis.

The amounts by division provided to the Executive Committee are measured in a consistent manner in terms of accounting policies with the consolidated financial statements.

Reconciliation table to Group's operating income

		Fragrances		Flavours		Group
in millions of Swiss francs	2019	2018	2019	2018	2019	2018
EBITDA	555	508	720	637	1,275	1,145
Depreciation	(73)	(51)	(120)	(76)	(193)	(127)
Amortisation	(49)	(44)	(112)	(81)	(161)	(125)
Impairment of long-lived assets	-	-	(1)	(10)	(1)	(10)
Operating income	433	413	487	470	920	883
as% of sales	15.5%	16.4%	14.3%	15.7%	14.8%	16.0%
Financing costs					(79)	(55)
Other financial income (expense), net					(33)	(56)
Income before taxes					808	772
as % of sales					13.0%	14.0%

Entity-wide disclosures

The breakdown of sales from the major group of similar products is as follows:

in millions of Swiss francs	2019	2018
Fragrance Division		
Fragrance Compounds	2,427	2,199
Fragrance Ingredients and Active Beauty	372	326
Flavour Division		
Flavour Compounds	3,404	3,002
Total sales	6,203	5,527

The Group operates in five geographical areas: Switzerland (country of domicile); Europe, Africa and Middle-East; North America; Latin America; and Asia Pacific.

	Fragrances Se	Fragrances Segment sales ^a		Flavours Segment sales ^a		Group Segment sales ^a		Group Non-current assets ^b	
in millions of Swiss francs	2019	2018	2019	2018	2019	2018	2019	2018 ^c	
Switzerland	34	37	26	22	60	59	1,546	1,417	
Europe	859	773	841	750	1,700	1,523	2,470	2,042	
Africa and Middle-East	226	184	247	216	473	400	92	72	
North America	559	491	1,082	950	1,641	1,441	1,409	1,365	
Latin America	346	332	353	297	699	629	251	216	
Asia Pacific	775	708	855	767	1,630	1,475	878	688	
Total geographical segments	2,799	2,525	3,404	3,002	6,203	5,527	6,646	5,800	

a) Segment sales are revenues from external customers and are shown by destination.

b) Non-current assets other than financial instruments, deferred tax assets, post-employment benefit assets. They consist of property, plant and equipment, intangible assets and investments in jointly controlled entities.

c) The Group non-current assets balance as at 31 December 2018 has been restated to reflect the Naturex acquisition price allocation adjustment of CHF 9 million explained and detailed in note 6.

Revenues of approximately CHF 581 million (2018: CHF 573 million) are derived from a single external customer. These revenues are mainly attributable to the Fragrance Division.

8. Employee Benefits

The following amounts related to employee remuneration and benefits are included in determining operating income:

in millions of Swiss francs	2019	2018
Wages and salaries	1,019	934
Social security costs	156	140
Post-employment benefits: defined benefit plans	38	39
Post-employment benefits: defined contribution plans	37	35
Equity-settled instruments	41	38
Change in fair value on own equity instruments	2	
Other employee benefits	112	103
Total employees' remuneration	1,405	1,289

Retirement Benefit Plans

The Group operates a number of defined benefit and defined contribution plans throughout the world, the assets of which are generally held in separate trustee-administered funds. The pension plans are generally funded by payments from employees and by the relevant Group companies, taking account of the recommendations of independent qualified actuaries. The most significant plans are held in Switzerland, United States of America and United Kingdom (further information by country is disclosed at the end of this note).

In December 2018 the benefits of the UK pension schemes were equalised for the inequality of Guaranteed Minimum Pensions between men and women. The change resulted in past service cost of CHF 1 million recognised in other operating income/ (expense) in the consolidated income statement.

Non-pension plans consist primarily of post-retirement healthcare and life insurance schemes, principally in the United States of America.

The amounts recognised in the consolidated income statement are as follows:

			2019			2018
	Pension Non-pension			Pension No		
in millions of Swiss francs	Plans	Plans	Total	Plans	Plans	Total
Current service cost	37	1	38	37	1	38
Loss (gain) arising from settlement				1		1
Total included in employees' remuneration	37	1	38	38	1	39
Net interest cost included in financing costs	7	2	9	8	2	10
Total components of defined benefit cost	44	3	47	46	3	49
Of which arising from:						
Funded obligations	40	3	43	42	3	45
Unfunded obligations	4	-	4	4	-	4

The amounts recognised in other comprehensive income are as follows:

			2019			2018
in millions of Swiss francs	Pension N Plans	Ion-pension Plans	Total	Pension N Plans	on-pension Plans	Total
(Gains) losses from change in demographic assumptions	(7)	3	(4)	(61)	-	(61)
(Gains) losses from change in financial assumptions	262	5	267	(104)	(2)	(106)
Experience (gains) losses	-	(5)	(5)	(12)	(1)	(13)
Return on plan assets less interest on plan assets	(167)	-	(167)	18	-	18
Remeasurement (gains) losses of post-employment benefit obligations	88	3	91	(159)	(3)	(162)
Of which arising from:						
Funded obligations	78	2	80	(155)	(3)	(158)
Unfunded obligations	10	1	11	(4)	-	(4)

The amounts recognised in the statement of financial position are as follows:

			2019			2018	
	Pension No	Pension Non-pension			Pension Non-pension		
in millions of Swiss francs	Plans	Plans	Total	Plans	Plans	Total	
Funded obligations							
Present value of funded obligations	(2,206)	(61)	(2,267)	(1,958)	(53)	(2,011)	
Fair value of plan assets	1,783	-	1,783	1,618	-	1,618	
Recognised asset (liability) for funded obligations, net	(423)	(61)	(484)	(340)	(53)	(393)	
Unfunded obligations							
Present value of unfunded obligations	(84)	(8)	(92)	(71)	(11)	(82)	
Recognised asset (liability) for unfunded obligations	(84)	(8)	(92)	(71)	(11)	(82)	
Total defined benefit asset (liability)	(507)	(69)	(576)	(411)	(64)	(475)	
Deficit recognised as liabilities for post-employment benefits	(539)	(69)	(608)	(433)	(64)	(497)	
Surplus recognised as part of the other long-term assets	32		32	22		22	
Total net asset (liability) recognised	(507)	(69)	(576)	(411)	(64)	(475)	

Amounts recognised in the statement of financial position for post-employment defined benefit plans are predominantly noncurrent. The non-current portion is reported as non-current assets and non-current liabilities. The current portion is reported as current liabilities within other current liabilities.

Changes in the present value of the defined benefit obligations are as follows:

			2019			2018
in millions of Swiss francs	Pension Plans	Non-pension Plans	Total	Pension Plans	Non-pension Plans	Total
Balance as at 1 January	2,029	64	2,093	2,202	67	2,269
Amounts recognised in the income statement						
Current service cost	37	1	38	37	1	38
Interest cost	39	2	41	38	2	40
Amounts recognised in the other comprehensive income						
(Gains) losses from change in demographic assumptions	(7)	3	(4)	(61)	-	(61)
(Gains) losses from change in financial assumptions	262	5	267	(104)	(2)	(106)
Experience (gains) losses		(5)	(5)	(12)	(1)	(13)
Employee contributions	14	-	14	14		14
Benefit payments	(82)	(3)	(85)	(79)	(3)	(82)
Settlements				(21)		(21)
Acquisitions	8		8	33		33
Currency translation effects	(10)	2	(8)	(18)		(18)
Balance as at 31 December	2,290	69	2,359	2,029	64	2,093

Changes in the fair value of the plan assets are as follows:

			2019			2018
in millions of Swiss francs	Pension Plans	Non-pension Plans	Total	Pension Plans	Non-pension Plans	Total
Balance as at 1 January	1,618		1,618	1,640		1,640
Amounts recognised in the income statement						
Interest income	32		32	30		30
Amounts recognised in the other comprehensive income						
Return on plan assets less interest on plan assets	167		167	(18)		(18)
Employer contributions	34	3	37	43	3	46
Employee contributions	14	-	14	14		14
Benefit payments	(82)	(3)	(85)	(79)	(3)	(82)
Settlements				(22)		(22)
Acquisitions	1		1	26		26
Currency translation effects	(1)	-	(1)	(16)		(16)
Balance as at 31 December	1,783		1,783	1,618		1,618

Plan assets are comprised as follows:

in millions of Swiss francs		2019		2018
Debt	560	31%	518	32%
Equity	309	17%	511	32%
Property	245	14%	222	13%
Insurances policies and other	669	38%	367	23%
Total	1,783	100%	1,618	100%

The investment strategies are diversified within the respective statutory requirements of each country providing long-term returns with an acceptable level of risk. The plan assets are primarily quoted in an active market with exception of the property and insurance policies.

The plan assets do not include Givaudan registered shares. They do not include any property occupied by, or other assets used by, the Group.

The Group operates defined benefit plans in many countries for which the actuarial assumptions vary based on local economic and social conditions. The assumptions used in the actuarial valuations of the most significant defined benefit plans, in countries with stable currencies and interest rates, are as follows:

Weighted percentage	2019	2018
Discount rates	1.2%	2.1%
Projected rates of remuneration growth	1.2%	1.2%
Future pension increases	0.5%	0.5%
Healthcare cost trend rate	1.1%	1.2%

The overall discount rate and the overall projected rates of remuneration growth are calculated by weighting the individual rates in accordance with the defined benefit obligation of the plans.

Sensitivity analysis

The defined benefit obligations are calculated on the basis of various financial and demographic assumptions. The below information quantifies the consequences of a change in some key assumptions.

The effects ((gain)/loss) of the change in assumptions are as follows:

in millions of Swiss francs	Change in assumption	Effects of the change	Increase in assumption	Decrease in assumption
Discount rate	0.5%	on the current service cost	(6)	7
Discountrate	0.5%	on the defined benefit obligation	(193)	216
Salaryingroacoc	0.5%	on the current service cost	2	(2)
Salary increases	0.5%	on the defined benefit obligation	13	(12)
Densieningeneer		on the current service cost	4	-
Pension increases	0.5%	on the defined benefit obligation	149	(39)
Medical cost trend	1.0%	on the current service cost	-	-
Medical cost trend	1.0%	on the defined benefit obligation	4	(3)
	1	on the current service cost	1	(1)
Life expectancy	1 year	on the defined benefit obligation	82	(83)

Information by country

Switzerland

According to the Swiss Federal Law on Occupational Retirement, Survivors and Disability (LPP/BVG), the pension plan is managed by an independent, legally autonomous entity which has the legal structure of a foundation. The plan was amended during the second half of 2017 principally by reducing the conversion rate used to convert the retirement savings capital into a pension and by increasing savings contributions from both the employee and employer.

The Board of Trustees of the foundation is composed of equal numbers of employee and employer representatives. Each year the Board of Trustees decides the level of interest, if any, to apply to the retirement accounts in accordance with the pension policy. It is also responsible for the investment of the assets defining the investment strategy for long-term returns with an acceptable level of risk. The foundation provides benefits on a defined contribution basis.

The majority of the employees are participants to the plan and are insured against the financial consequences of old age, disability and death. The employer and employees pay contributions to the pension plan at rates set out in the foundation rules based on a percentage of salary. The amount of the retirement account can be taken by the employee at retirement in the form of pension or capital.

Under IAS 19 employee benefits, the pension plan is classified as defined benefit plan due to the promises and underlying benefits guarantees. Consequently the pension obligation is calculated by using the projected unit credit method.

The Group expects to contribute CHF 25 million to these plans during 2020.

United States of America

The main US pension plan is qualified under and is managed in accordance with the requirements of US federal law. In accordance with federal law the assets of the plan are legally separate from the employer and are held in a pension trust. The plan was frozen in 2016 and consequently no further accrual of benefits will continue as at the date of enforcement of the plan change.

The law requires minimum and maximum amounts that can be contributed to the trust, together with limitations on the amount of benefits that may be provided under the plan. There are named fiduciaries that are responsible for ensuring the plan is managed in accordance with the law. The fiduciaries are responsible for the investment of the assets defining the investment strategy for long-term returns with an acceptable level of risk. The plan provides benefits on a defined benefit basis. The accrued benefits based on service to the plan freeze are payable at retirement and on death in service. With exceptions for optional lump sum amounts for certain sections of the plan, the benefits are paid out as annuities.

Under IAS 19 employee benefits, the pension obligations are calculated by using the projected unit credit method.

The Group expects to contribute CHF 5 million to these plans during 2020.

United Kingdom

The two occupational pension schemes (Quest UK Pension Scheme and Givaudan UK Pension Plan) are arranged under the applicable UK Pension Schemes and Pensions Acts and managed as legally autonomous pension trusts by the Boards of Trustees. The plans were frozen during 2016 and consequently no further accrual benefits will continue as at the date of enforcement of the plan change.

The Boards of Trustees are composed of two employee representatives and four employer representatives, for the Quest UK Pension Scheme, and three employee representatives, three employer representatives plus two pensioner representatives for the Givaudan UK Pension Plan. The Boards of Trustees are responsible for the investment of the assets defining the investment strategy for long-term returns with an acceptable level of risk. In their respective sections, both trusts provide benefits on a defined benefit basis and are now frozen to future accruals and members.

The accrued benefits based on service to the plan freeze are payable at retirement and on death in service. With exceptions for trivial amounts, transfer values, lump sum death benefits and tax free lump sums, the benefits are paid out as annuities.

Under IAS 19 employee benefits, the pension obligations in the defined benefit sections of both the Quest UK Pension Scheme and the Givaudan UK Pension Plan are calculated by using the projected unit credit method.

The Group expects to contribute CHF 7 million to these plans during 2020.

Rest of the world

The Group operates other retirement plans classified either as defined benefit or defined contribution plans in some other countries. No individual plan other than those described above is considered material to the Group.

The Group expects to contribute CHF 3 million to these plans in 2020.

The funding position of the funded defined benefit plans are as follows:

As at 31 December 2019 in millions of Swiss francs	Switzerland	United States of America	United Kingdom	Other countries	Total
Present value of defined benefit obligation	1,306	450	361	89	2,206
Fair value of plan asset	957	393	392	41	1,783
Deficit / (surplus)	349	57	(31)	48	423
Funding ratio	73.3%	87.3%	108.6%	46.1%	80.8%
As at 31 December 2018 in millions of Swiss francs	Switzerland	United States of America	United Kingdom	Other countries	Total
Present value of defined benefit obligation	1,161	404	317	76	1,958
Fair value of plan asset	894	348	337	39	1,618
Deficit / (surplus)	267	56	(20)	37	340
Funding ratio	77.0%	86.1%	106.3%	51.3%	82.6%

Future average life expectancy for a pensioner retiring at age 65

Key assumptions

2019 in percentage	Switzerland	United States of America	United Kingdom
Discount rate	0.15	3.22	2.00
Future salary increases	1.99	n/a	n/a
Future pension increases	0.00	0.00	2.74
Future average life expectancy for a pensioner retiring at age 65	22.8	21.2	23.3
2018 in percentage	Switzerland	United States of America	United Kingdom
Discount rate	0.80	4.28	2.90
Future salary increases	1.99	n/a	n/a

Assumptions regarding future mortality experience are set based on actuarial advice in accordance with published statistics and experience in each territory. Mortality assumptions for the most important countries are based on the following tables:

0.00

22.8

0.00

21.7

3.03

23.9

- Switzerland: BVG2015

Future pension increases

- United States of America: Pri-2012
- United Kingdom: S2PA

Allowance for future improvements in mortality have been allowed for as appropriate in each country. In Switzerland the generational rates have been used adopting the CMI (2016) approach with a 1.50% long term rate of improvement. In the United States of America the published rates have been adjusted and projected in accordance with the MP-2019 scale. In the United Kingdom the rates reflect the latest (2018) CMI projections with a 1.25% long term rate of improvement.

9. Share-Based Payments

Performance share plan

Performance shares are granted on a yearly basis. The performance shares are converted into tradable and transferable shares of Givaudan SA after the vesting period, subject to performance conditions. The performance metric is a combination of the average sales growth of selected peer companies and the cumulative free cash flow margin. There is no market vesting condition involved and participation in this plan is mandatory.

Year of grant	Commencing date	Vesting date	Number of shares expected to be delivered at vesting date	Fair value at grant date (CHF)
2017	31 Mar 2017	15 Apr 2020	21,713	1,621.6
2018	31 Mar 2018	15 Apr 2021	21,234	1,993.3
2019	31 Mar 2019	15 Apr 2022	17,237	2,289.6

The cost of the equity-settled instruments of CHF 40 million (2018: CHF 36 million) has been expensed in the consolidated income statement. A marginal portion of the number of shares expected to be delivered can be settled in cash in the jurisdictions where a physical delivery is not permitted.

Equity-settled instruments related to restricted shares

Restricted shares shown in the table below have been granted on a yearly basis. These shares are tradable and transferable after the vesting period. Participation in these plans is mandatory.

Restricted shares outstanding at the end of the year have the following terms:

Year of grant	Commencing date	Vesting date	Restricted share at grant date (CHF)	Number of restricted share 2019	Number of restricted share 2018
2016	31 Mar 2016	15 Apr 2019	1,709.4		935
2017	31 Mar 2017	15 Apr 2020	1,621.6	900	900
2018	31 Mar 2018	15 Apr 2021	1,993.3	730	730
2019	31 Mar 2019	15 Apr 2022	2,289.6	630	

Of the 2,260 outstanding restricted shares (2018: 2,565), no share (2018: none) was deliverable. The cost of these equity-settled instruments of CHF 1 million (2018: CHF 2 million) has been expensed in the consolidated income statement.

Movements in the number of restricted shares outstanding are as follows:

As at 31 December	2,260	2,565
Delivered/sold	(935)	(1,092)
Granted	630	730
As at 1 January	2,565	2,927
Number of restricted shares	2019	2018

For these plans, the Group has at its disposal treasury shares.

10. Investments in Joint Ventures and Associates

Year of incorporation	Name of Joint ventures	Principal activity	Country of incorporation	Ownership interest
2014	BGN Tech LLC	Innovative natural ingredients	USA	49%
2015	Natural Extracts International Ltd	Natural ingredient derivatives production	Mauritius	49%
2016	Vanilla International Ltd	Natural ingredient collection and extract	Mauritius	49%

Summarised financial information in respect of the Group's joint ventures is set out below. The following net assets represent 100% of the jointly controlled entities:

As at 31 December		
in millions of Swiss francs	2019	2018
Current assets	94	118
Non-current assets	7	40
Current liabilities	(37)	(49)
Non-current liabilities	(12)	(37)
Total net assets of joint ventures	52	72
As at 31 December in millions of Swiss francs	2019	2018
Income	17	29
Expenses	(16)	(28)

Jiangsu Xinrui Aromatics Ltd, manufacturing fragrance ingredients in China, became an associate in 2019 in accordance with the new terms and conditions set in the arrangement. The Group's ownership interest is 49%. As at 31 December 2019, the total assets were CHF 55 million (2018: CHF 67 million) with a total liabilities of CHF 36 million (2018: CHF 46 million) resulting in a total net assets of CHF 19 million (2018: CHF 21 million).

11. Other Operating Income

in millions of Swiss francs	2019	2018
Gains on disposal of fixed assets	1	26
Other income	40	37
Total other operating income	41	63

The other income in 2019 includes CHF 10 million of insurance income recoverable in relation to the provision that the Group has recorded for the Passaic river environmental matter (Note 26). Included in the gains on disposal of fixed assets in 2018, is a gain of CHF 25 million realised on the sale of the Zurich Innovation Centre (ZIC) (Note 21). For the year ended 31 December 2018 the Group received CHF 20 million of insurance proceeds in relation to prior year environmental litigation costs.

12. Other Operating Expense

in millions of Swiss francs	2019	2018
Project related expenses ^a	34	41
Amortisation of intangible assets	12	10
Impairment of long-lived assets	1	10
Losses on disposal of fixed assets	5	5
Environmental provisions	-	2
Business taxes	20	14
Acquisition and integration related expenses	29	19
Other expenses	14	12
Total other operating expense	115	113

a) Primarily relates to Givaudan Business Solutions (GBS).

13. Expenses by Nature

in millions of Swiss francs	Note	2019	2018
Raw materials and consumables used		2,714	2,374
Total employee remuneration	8	1,405	1,289
Depreciation, amortisation and impairment charges	21, 22	355	262
Transportation expenses		61	53
Freight expenses		131	112
Consulting and service expenses		146	151
Energies		78	64
IT related costs		63	53
Other expenses		330	286
Total operating expenses by nature		5,283	4,644

14. Financing Costs

Total financing costs	79	55
Amortisation of debt discounts	1	3
Derivative interest (gains) losses	1	
Net interest related to defined benefit pension plans 8	9	10
Interest expense ^a	68	42
in millions of Swiss francs Note	2019	2018

a) Out of which CHF 9 million are interest expenses on lease liabilities.

15. Other Financial (Income) Expense, Net

in millions of Swiss francs	2019	2018
Fair value and realised (gains) losses from derivatives instruments, net (at fair value through income statement)	20	23
Exchange (gains) losses, net	5	16
Unrealised (gains) losses from financial instruments measured at fair value through income statement	(12)	4
Interest (income)	(5)	(3)
Capital taxes and other non-business taxes	11	10
Other (income) expense, net	14	6
Total other financial (income) expense, net	33	56

16. Income Taxes

Amounts charged to (credited in) the consolidated statement of comprehensive income are as follows:

				2019				2018
in millions of Swiss francs	Income statement	Other comprehensive income	Own equity instruments	Total	Income statement	Other comprehensive income	Own equity instruments	Total
Current taxes								
- in respect of current year	140	(5)		135	129	2		131
- in respect of prior years	(9)			(9)	-			-
Deferred taxes								
- in respect of current year	(21)	(11)		(32)	(17)	33		16
- reclassified from equity to income statement					-	-		-
- in respect of prior years	(4)	21		17	(3)			(3)
Total income tax expense	106	5		111	109	35		144

Since the Group operates globally, it is subject to income taxes in many different tax jurisdictions. As such, in determining the provision for income taxes, judgment is required as there are transactions for which the ultimate tax determination is uncertain at the time of preparing the financial statements. As a result, any differences between the final tax outcome and the amounts that were initially recorded impact the current and deferred taxes in the period in which such final determinations are made.

The Group calculates on the basis of the income statement its average applicable tax rate as a weighted average of the tax rates in the tax jurisdictions in which the Group operates, including research tax credits and withholding tax on dividends, interest and royalties.

The Group's average applicable tax rate differs from the Group's effective tax rate as follows:

	2019	2018
Group's average applicable tax rate	14%	15%
Tax effect of		
Income not taxable	(4%)	(2%)
Expenses not deductible	4%	1%
Change in tax rate	-	-
Other adjustments of income taxes of prior years	(2%)	(1%)
Other differences	1%	1%
Group's effective tax rate	13%	14%

The variation in the Group's average applicable tax rate arises due to changes in the composition of the Group's profitability within the Group's subsidiaries, in accordance with the Group's business profile in terms of geographical presence, product mix and customer portfolio, as well as external factors related to changes in local statutory tax rates.

The Group has assessed the impact of the Swiss Tax Reform that will be effective as from 1 January 2020 and has revalued the deferred tax balances applicable in Switzerland.

In December 2017 the United States of America introduced a new tax law with an effective date of 1 January 2018. The new law contains a Corporate Tax rate of 21% compared to 35% under the previous tax law. The revised rate has been applied to the temporary differences recognised in the 2018 statement of financial position of the Group's United States subsidiaries.

Income tax assets and liabilities

Amounts recognised in the statement of financial position related to income taxes are as follows:

Current income tax liabilities Total net current income tax asset (liability)	(111) (61)	(95) (54)
Current income tax assets	50	41
As at 31 December in millions of Swiss francs	2019	2018

Net deferred tax asset (liability) as at 31 December						(69)
Deferred tax liabilities						(280)
Deferred tax assets						211
Net deferred tax asset (liability) as at 31 December	(128)	(207)	113	29	124	(69)
Currency translation effects	1	3	(2)	-	(4)	(2)
(Credited) debited to own equity instruments					-	-
(Credited) debited to other comprehensive income			(3)		(7)	(10)
(Credited) debited to consolidated income statement	18	15	5	12	(25)	25
Acquisition	(7)	(47)	1	-	1	(52)
Net deferred tax asset (liability) as at 1 January	(140)	(178)	112	17	159	(30)
2019 in millions of Swiss francs	Property, plant & equipment	Intangible assets	Pension Ta plans	ax loss carry forward	Other differences	Total

2018 in millions of Swiss francs	Property, plant & equipment	Intangible assets	Pension Ta plans	ax loss carry forward	Other differences	Total
Net deferred tax asset (liability) as at 1 January	(87)	(59)	144	6	104	108
Acquisition	(13)	(120)	1	12	3	(117)
(Credited) debited to consolidated income statement	8	3	3	(1)	7	20
(Credited) debited to other comprehensive income			(35)		2	(33)
(Credited) debited to own equity instruments					-	-
Currency translation effects	(3)	(2)	(1)	-	(2)	(8)
Net deferred tax asset (liability) as at 31 December	(95)	(178)	112	17	114	(30)
Deferred tax assets						208
Deferred tax liabilities						(238)
Net deferred tax asset (liability) as at 31 December						(30)

Amounts recognised in the statement of financial position for deferred taxes are reported as non-current assets and non-current liabilities. The current portion will be charged or credited to the consolidated income statement during 2020.

Deferred tax assets on loss carry forwards of CHF 29 million (2018: CHF 21 million) have been recognised principally in the subsidiaries in France and in the USA, the majority of which expires after 2022. The management considers that there will be future taxable profit available against which these tax losses can be recovered. Deferred tax assets on unused tax losses of CHF 17 million (2018: CHF 16 million) which have not been recognised are mainly located in subsidiaries in Spain and India.

Deferred tax assets on tax credits of CHF 71 million (2018: CHF 74 million) have been recognised.

A deferred tax liability of CHF 26 million has been recognised in 2019 (2018: CHF 28 million) for certain foreign subsidiaries which have undistributed earnings subject to withholding tax when paid out as dividend as the parent entity is in a position to forecast the timing of distributions expected in the foreseeable future, whereas no deferred tax liability could be recognised for undistributed earnings of CHF 534 million (2018: CHF 492 million).

17. Earnings per Share

Basic earnings per share

Basic earnings per share is calculated by dividing the income for the period attributable to shareholders by the weighted average number of shares outstanding:

	2019	2018
Income attributable to equity holder of the parent (in millions of Swiss francs)	702	663
Weighted average number of shares outstanding		
Ordinary shares	9,233,586	9,233,586
Treasury shares	(17,354)	(14,812)
Net weighted average number of shares outstanding	9,216,232	9,218,774
Basic earnings per share (CHF)	76.17	71.92

Diluted earnings per share

For the calculation of diluted earnings per share, the weighted average number of shares outstanding is adjusted to assume conversion of all potentially dilutive shares:

	2019	2018
Income attributable to equity holder of the parent (in millions of Swiss francs)	702	663
Weighted average number of shares outstanding for diluted earnings per share of 70,619 (2018: 72,781)	9,286,851	9,291,555
Diluted earnings per share (CHF)	75.59	71.36

18. Cash and Cash Equivalents

in millions of Swiss francs	2019	2018
Cash on hand and balances with banks	379	267
Short-term investments	73	156
Balance as at 31 December	452	423

19. Accounts Receivable - Trade

in millions of Swiss francs	2019	2018
Accounts receivable	1,384	1,271
Notes receivable	1	3
Less: allowance for doubtful accounts	(20)	(21)
Balance as at 31 December	1,365	1,253

Ageing list:

in millions of Swiss francs	2019	2018
Neither past due nor impaired	1,269	1,154
Less than 30 days	78	77
30 – 60 days	17	17
60 – 90 days	7	6
Above 90 days	14	20
Less: allowance for doubtful accounts	(20)	(21)
Balance as at 31 December	1,365	1,253

Movement in the allowance for doubtful accounts:

in millions of Swiss francs	2019	2018
Balance as at 1 January	(21)	(16)
Increase in allowance for doubtful accounts recognised in consolidated income statement	(4)	(7)
Amounts written off as uncollectible	1	-
Reversal of allowance for doubtful accounts	3	1
Currency translation effects	1	1
Balance as at 31 December	(20)	(21)

No significant impairment charge has been recognised in the consolidated income statement in 2019 or in 2018. Past due and impaired receivables are still considered recoverable. The carrying amount of accounts receivable – trade is considered to correspond to the fair value.

20. Inventories

in millions of Swiss francs	2019	2018
Raw materials and supplies	438	425
Work in process	26	30
Intermediate and finished goods	747	706
Less: allowance for slow moving and obsolete inventories		(63)
Balance as at 31 December	1,149	1,098

In 2019 the amount of write-down of inventories was CHF 40 million (2018: CHF 36 million). At 31 December 2019 and 2018 no significant inventory was valued at net realisable value.

21. Property, Plant and Equipment

		Acquired Pro	operty, Plant &	Equipment	Right-of-Use Assets				
2019 in millions of Swiss francs	Land	Buildings and land improve- ments	Machinery, equipment and vehicles	Construction in progress	Total Acquired PP&E	Buildings, land and improve- ments	Machinery, equipment and vehicles	Total Right-of-Use Assets	Total Property, Plant & Equipment
Net book value									
Balance as at 1 January	131	821	592	205	1,749	246	17	263	2,012
Additions		1	7	270	278	198	14	212	490
Acquisitions	3	29	10	2	44	19	1	20	64
Disposals		(3)	(3)		(6)		(3)	(3)	(9)
Transfers		116	134	(250)					
Impairment		(1)	-		(1)				(1)
Depreciation		(46)	(101)		(147)	(39)	(7)	(46)	(193)
Reclassified as assets held for sale	(1)	(2)			(3)				(3)
Currency translation effects	(2)	(14)	(8)	(5)	(29)	(5)	-	(5)	(34)
Balance as at 31 December	131	901	631	222	1,885	419	22	441	2,326
Cost	131	1,449	1,855	222	3,657	457	29	486	4,143
Accumulated depreciation		(535)	(1,214)		(1,749)	(38)	(7)	(45)	(1,794)
Accumulated impairment		(13)	(10)		(23)				(23)
Balance as at 31 December	131	901	631	222	1,885	419	22	441	2,326

The expense related to the low-value and short-term leases amounts to CHF 1 million and CHF 6 million respectively.

The Group leases various offices, warehouses, machinery and equipment. Rental contracts are typically made for fixed periods of 1 to 30 years, but may have extension and termination options, used to maximise operational flexibility in terms of managing the assets used in the Group's operations. The majority of extension and termination options held are exercisable only by the Group and not by the respective lessor. During the current financial year, no significant financial effect was triggered by revision of lease terms.

Lease terms are negotiated on an individual basis and contain a wide range of different terms and conditions. The lease agreements do not impose any covenants other than the security interests in the leased assets that are held by the lessor. Leased assets may not be used as security for borrowing purposes.

2018 in millions of Swiss francs	Land	Buildings and land improvements	Machinery, equipment and vehicles	Construction in progress	Total
Net book value					
Balance as at 1 January	109	738	535	197	1,579
Additions	-	4	10	244	258
Acquisitions	24	112	73	22	231
Disposals	(7)	(135)	(3)		(145)
Transfers	10	155	84	(249)	
Impairment			(8)		(8)
Depreciation		(38)	(89)		(127)
Reclassified as investment property					
Currency translation effects	(2)	(8)	(10)	(9)	(29)
Balance as at 31 December	134	828	592	205	1,759
Cost	134	1,334	1,750	205	3,423
Accumulated depreciation		(491)	(1,146)		(1,637)
Accumulated impairment		(15)	(12)		(27)
Balance as at 31 December	134	828	592	205	1,759

At 31 December 2019 and 2018 no significant capitalised borrowing costs were accounted for.

In 2018 the Group sold and leased back the Zurich Innovation Centre (ZIC) for an amount of CHF 173 million. CHF 100 million was received in 2018 and the remainder was received at completion of the centre in 2019. The gain realised on the sale of CHF 25 million was recognised in other operating income in 2018.

22. Intangible Assets

2019 in millions of Swiss francs	Goodwill	Process-oriented technology and other	Client relationships	Supplier relationships	Name and product brands	Software/ERP system	Total
Net book value							
Balance as at 1 January	2,968	287	511	37	57	148	4,008
Additions						53	53
Acquisitions	225	61	152	2	7	1	448
Amortisation		(52)	(52)	(14)	(5)	(38)	(161)
Currency translation effects	(47)	(6)	(7)	-	(2)	-	(62)
Balance as at 31 December	3,146	290	604	25	57	164	4,286
Cost	3,146	1,059	931	44	69	774	6,023
Accumulated amortisation		(763)	(327)	(19)	(12)	(610)	(1,731)
Accumulated impairment		(6)					(6)
Balance as at 31 December	3,146	290	604	25	57	164	4,286

2018 in millions of Swiss francs	Pr Goodwill ª	ocess-oriented technology and other	Client relationships	Supplier relationships	Name and product brands	Software/ERP system	Total ª
Net book value							
Balance as at 1 January	1,912	190	243		4	133	2,482
Additions		7				48	55
Acquisitions	1,109	142	313	42	58	5	1,669
Disposals		(2)					(2)
Impairment		(2)					(2)
Amortisation		(42)	(36)	(5)	(4)	(38)	(125)
Currency translation effects	(53)	(6)	(9)		(1)	-	(69)
Balance as at 31 December	2,968	287	511	37	57	148	4,008
Cost	2,968	1,004	787	42	64	720	5,585
Accumulated amortisation		(711)	(276)	(5)	(7)	(572)	(1,571)
Accumulated impairment		(6)					(6)
Balance as at 31 December	2,968	287	511	37	57	148	4,008

a) The goodwill balance as at 31 December 2018 has been restated to reflect the Naturex acquisition price allocation adjustment of CHF 9 million explained and detailed in note 6.

Classification of amortisation expenses is as follows:

			2019			2018
in millions of Swiss francs	Fragrances	Flavours	Total	Fragrances	Flavours	Total
Cost of sales	8	10	18	5	10	15
Selling, marketing and distribution expenses	21	24	45	16	24	40
Research and product development expenses	11	58	69	15	33	48
Administration expenses	4	13	17	4	8	12
Other operating expenses	5	7	12	4	6	10
Total	49	112	161	44	81	125

Impairment test for goodwill

Goodwill is allocated to the Group's cash-generating units (CGUs), which are defined as the Flavour Division and the Fragrance Division, which itself includes two lower levels of cash-generating units related to Expressions Parfumées and Fragrance Oils. Goodwill allocated to these CGUs was CHF 2,214 million (2018: CHF 2,245 million) to the Flavour Division, CHF 685 million (2018: CHF 574 million) to the Fragrance Division, CHF 135 million (2018: CHF 140 million) to Expressions Parfumées, and CHF 112 million (2018: none) to Fragrance Oils.

The recoverable amount of each CGU has been determined based on value in use calculations. These calculations use pre-tax cash flow projections based on financial business plans and budgets approved by management covering a five year period, as well as a terminal value. The basis of the key assumptions is market growth adjusted for estimated market share gains. The terminal value assumes the long-term inflation rate for growth beyond the five year period. The discount rate used to discount the estimated future cash flows has a number of components which are derived from capital market information where the cost of equity corresponds to the return expected by the shareholders by benchmarking with comparable companies in the fragrance and flavour industry, and where the cost of debt is based on the conditions on which companies with similar credit rating can obtain financing.

A discount rate of 8.9% (2018: 10.9%) was applied to cash flow projections of the Fragrance Division, 8.9% (2018: 10.7%) was applied to cash flow projections of the Flavour Division, 8.5% (2018: 11.8%) was applied to cash flow projections of Expressions Parfumées and 10.8% (2018: none) was applied to cash flow projections of Fragrance Oils. These discount rates are pre-tax.

No impairment loss in any of the CGUs resulted from the impairment tests for goodwill. The Group has conducted an analysis of the sensitivity of the impairment test to changes in the cash flows and in the discount rate in the periods presented. Management believes that any reasonable change in the assumptions would not cause the carrying amount to exceed the recoverable amount of each CGU.

Process-oriented technology and other

This consists mainly of process-oriented technology, formulas, molecules, delivery systems as well as process knowledge and research expertise in innovative cosmetic solutions, acquired when the Group purchased Food Ingredients Specialties (FIS), International Bioflavors (IBF), Quest International, Soliance, Induchem, Spicetec, Activ International, Vika, Centroflora Nutra, Expressions Parfumées, Naturex, Albert Vieille, AMSilk, Golden Frog, drom and Fragrance Oils.

Client relationships

As part of the acquisition of Quest International, Induchem, Spicetec, Activ International, Vika, Centroflora Nutra, Expressions Parfumées, Naturex, Albert Vieille, Golden Frog, drom and Fragrance Oils, the Group acquired client relationships in the Flavour and Fragrance Divisions, mainly consisting of client relationships with key customers.

Supplier relationships

As part of the acquisition of Naturex and Albert Vieille, the Group acquired supplier relationships in the Flavour and Fragrance Divisions, mainly consisting of relationships with key suppliers.

Name and product brands

In connection with the acquisition of Induchem, Spicetec, Activ International, Vika, Centroflora Nutra, Expressions Parfumées, Naturex, Albert Vieille, Golden Frog, drom and Fragrance Oils the Group acquired name and product brands in active beauty and in natural flavour businesses.

Software/ERP system

This consists of internally generated intangible assets associated with the development of identifiable software products and ERP systems.

The residual useful lives of the acquired intangible assets carried at cost, being their fair value at acquisition date, are determined in accordance with the principles set out in Note 2.17. Remaining useful lives of major classes of amortisable intangible assets are as follows:

– Software	2.8 years
 Name and product brands 	14.7 years
 Process-oriented technology and other 	6.3 years
 Client relationships 	14.9 years
 Supplier relationships 	1.7 years

23. Investment Property

In 2017 the Group entered into an agreement to develop real estate at its facility in Kemptthal with a third party. As the agreement met the criteria of IAS 40, the value of land and buildings was transferred to Investment property. During the year 2018 most of the asset was sold at cost price. The remaining asset of CHF 2 million was sold in 2019.

24. Debt

2019 in millions of Swiss francs	Bank borrowings	Bank facility	Bank overdrafts	Public bonds	Private placements	Total short-term and long-term debt	Total lease liabilities	Total debt
Balance as at 1 January	11	169	3	2,505	582	3,270	260	3,530
Cash flows	31	431	(1)			461	(52)	409
Non-cash changes								
- Amortisation of debt discount				1		1	9	10
- Acquisition / Divestment	31		1			32	20	52
- Currency effects	(5)		(1)	(53)	(15)	(74)	(2)	(76)
- Lease liabilities							206	206
Balance as at 31 December	68	600	2	2,453	567	3,690	441	4,131
Within 1 year	2		2	250	39	293	42	335
Within 1 to 3 years	18			249	108	375	49	424
Within 3 to 5 years	40	600		150	362	1,152	35	1,187
Thereafter	8			1,804	58	1,870	315	2,185
Balance as at 31 December	68	600	2	2,453	567	3,690	441	4,131

2018 in millions of Swiss francs	Bank borrowings	Bank facility	Bank overdrafts	Public bonds	Private placements	Total short-term and long-term debt	
Balance as at 1 January	10		7	998	593	1,608	
Cashflows	(229)	169	(5)	1,503		1,438	
Non-cash changes							
- Amortisation of debt discount	2			1	-	3	
- Acquisition / Divestment	259		1			260	
- Currency effects	(31)	-		3	(11)	(39)	
Balance as at 31 December	11	169	3	2,505	582	3,270	
Within 1 year	1		3			4	
Within 1 to 3 years	5			400	39	444	
Within 3 to 5 years	4	169		100	259	532	
Thereafter	1			2,005	284	2,290	
Balance as at 31 December	11	169	3	2,505	582	3,270	

		-	Currency	Principal			- (2019	2018
lssuer	lssue date		of principal	amount in millions	Redeemable	Interest rate	Type of interest	in millions of Sv	viss francs
Givaudan SA	2011	Public bonds	CHF	150	07 Dec 2021	2.125%		149	149
c han 11-14-1		Private	USD	40	06 Feb 2020	2.740%		39	39
Givaudan United States, Inc.	2012	placements ^a	USD	150	06 Feb 2023	3.300%		145	147
		F	USD	60	06 Feb 2025	3.450%	Fixed	58	59
	2014		CHF	100	18 Sep 2020	1.000%		100	100
	2014	Public bonds	CHF	150	19 Mar 2024	1.750%		150	150
	2016	T ublic bollus	CHF	100	07 Dec 2022	0.000%			100
	2010		CHF	200	05 Dec 2031	0.625%		200	200
	2017	Private	EUR	100	20 Dec 2022		Floating	108	112
Givaudan SA	2017	placements	EUR	200	20 Dec 2024	1.331%	Fixed	217	225
			CHF	150	09 Apr 2020		Floating	150	151
	2018	Public bonds	CHF	200	09 Apr 2025	0.375%	F ¹	200	200
	2010	1 ublic bolids	EUR	500	17 Sep 2025	1.125%	Fixed	540	559
			EUR	800	17 Sep 2030	2.000%		864	896
	2018	Group bank	EUR	150	26 Jun 2023		Floating		169
	2019	credit facility	CHF	600	20 Juli 2023		Floating	600	
	2018		EUR	10		1.20%	Fixed		11
Other entities		Other local	EUR	7	Various	1.18%	Fixed	8	
	2019	borrowings	CNY	426	maturities			59	
			other				Floating	3	3
Total short-term a	nd long-	term debt as at 31 C	December					3,690	3,270

The Group entered into the following debt transactions:

a) There are various covenants contained in these transactions covering conditions on net worth, indebtedness and EBITDA ratio to net interest expense of Givaudan United States, Inc. The company is and has been in full compliance with the covenants set.

The weighted average effective interest rates at the statement of financial position date were as follows:

	2019	2018
Private placements (USD)	3.2%	3.2%
Private placements (EUR)	1.1%	1.1%
Straight bond (EUR)	1.7%	1.7%
Straight bond (CHF)	0.8%	0.8%
Bank facility	0.9%	0.5%
Weighted average effective interest rate on gross debt	1.3%	1.4%

25. Changes in Liabilities Arising from Financing Activities

		Cash impact	Non-cash changes				
2019 in millions of Swiss francs	Balance as at 1 January	Cash flows Inflow (Outflow)	and interest	Acquisition / Divestment		Currency effects	Balance as at 31 December
Total short-term and long-term debt	3,270	461	1	32		(74)	3,690
Interest on liabilities	13	(51)			51	-	13
Derivative financial instruments	43				55	-	98
Lease liabilities	260	(52)	9	20	206	(2)	441
Others, net	17	(7)			9	-	19
Total liabilities from financing activities	3,603	351	10	52	321	(76)	4,261

		Cash impact		Non-cash changes			
2018 in millions of Swiss francs	Balance as at 1 January	Cash flows Inflow (Outflow)			Fair values changes and Others	Currency effects	Balance as at 31 December
Total short-term and long-term debt	1,608	1,438	3	260		(39)	3,270
Interest on liabilities	8	(29)			34	_	13
Derivative financial instruments	60	(22)		2	3	-	43
Lease liabilities		-		7	-	-	7
Others, net	13	(5)		1	8	-	17
Total liabilities from financing activities	1,689	1,382	3	270	45	(39)	3,350

26. Provisions

2019 in millions of Swiss francs	Restructuring	Claims and litigation	Environmental	Others	Total
Balance as at 1 January	25	12	26	34	97
Additional provisions		3	3	9	15
Unused amounts reversed	(2)	-	-	(1)	(3)
Utilised during the year	(9)	(5)	(2)	(5)	(21)
Currency translation effects	-	-	-	(1)	(1)
Balance as at 31 December	14	10	27	36	87
Current liabilities	10	2	3	3	18
Non-current liabilities	4	8	24	33	69
Balance as at 31 December	14	10	27	36	87

2018 in millions of Swiss francs	Restructuring	Claims and litigation	Environmental	Others	Total
Balance as at 1 January	58	10	24	32	124
Acquisitions		4		1	5
Additional provisions	9	2	3	5	19
Unused amounts reversed	(24)	(1)		(1)	(26)
Utilised during the year	(18)	(3)	(1)	(3)	(25)
Currency translation effects	-	-	-	-	-
Balance as at 31 December	25	12	26	34	97
Current liabilities	17	2	4	1	24
Non-current liabilities	8	10	22	33	73
Balance as at 31 December	25	12	26	34	97

Significant judgment is required in determining the various provisions. A range of possible outcomes is determined to make reliable estimates of the obligation that is sufficient for the recognition of a provision. Differences between the final obligations and the amounts that were initially recognised impact the income statement in the period in which such determination is made.

Restructuring provisions

Restructuring provisions arise from reorganisations of the Group's operations and management structure primarily related to Givaudan Business Solutions (GBS) and from reorganisations in the Flavour division. During the year 2018, CHF 24 million, that was initially related to the provision for GBS, was reversed due to the fact that the number of personnel eligible for severance was lower than originally estimated.

Claims and litigation

These provisions are made in respect of legal claims brought against the Group and potential litigations. Related estimated legal fees are also included in these provisions.

Environmental

Givaudan's affiliate, Givaudan Fragrances Corporation, is one of approximately 100 companies identified by the US Environmental Protection Agency ('EPA') as 'Potentially Responsible Parties' ('PRP') for alleged contamination of the Passaic River. The EPA released a Focused Feasibility Study ('FFS') covering only the lower 8 miles of the River in 2014. In March 2016, the EPA issued its Record of Decision ('ROD') to confirm the remediation solution related to the FFS. The chosen solution entails a bank-to-bank dredge of the River, and the installation of an engineered cap, with an estimated cost of CHF 1.4 billion. One PRP agreed in 2016 to conduct the detailed remediation design, which is expected to take up to four years to complete. The EPA has also selected an expert to work with the PRP's on the allocation of the remediation costs, which is expected to take approximately two years to conclude.

The Cooperating Parties Group ('CPG'), of which Givaudan had been a member, issued a draft Remedial Investigation/Feasibility Study ('RI/FS') in April 2014, which proposed a Sustainable Remedy for the entire lower 17 miles of the River. The CPG is still responding to EPA comments on the RI/FS, which remains in draft form today.

At this time, there are many uncertainties associated with the final remediation plan and the Company's share of the costs, if any. However, in accordance with accounting guidance, the Group has recorded a reserve which it believes can reasonably be expected to cover the Company's obligation, if any, given the information currently available.

The other material components of the environmental provisions consist of costs to sufficiently clean and refurbish contaminated sites and to treat where necessary.

Other provisions

These consist largely of provisions related to long-term deferred compensation plan and to restoring expenses related to leased facilities.

27. Own Equity Instruments

Details of own equity instruments are as follows:

As at 31 December 2019	Settlement	Category	Maturity	Strike price (CHF)	in equivalent shares	Fair value in millions of Swiss francs
Registered shares		Equity			15,541	36
Purchased calls	Gross shares	Equity	2020 - 2021	1,704.0 - 2,884.0	49,000	37
Written puts	Gross shares	Financial liability	2020 - 2021	1,704.0 - 2,794.0	49,000	1
As at 31 December 2018	Settlement	Category	Maturity	Strike price (CHF)	in equivalent shares	Fair value in millions of Swiss francs
Registered shares		Equity	,		11,906	27
Purchased calls	Gross shares	Equity	2019	1,753.5 - 2,232.0	53,000	17
Written puts	Gross shares	Financial liability	2019	1,753.5 - 2,192.0	47,000	2

28. Equity

Share capital

As at 31 December 2019 the share capital amounts to CHF 92,335,860, divided into 9,233,586 fully paid-up registered shares, with a nominal value of CHF 10.00 each. Every share gives the right to one vote.

The Board of Directors has at its disposal conditional capital of a maximum aggregate amount of CHF 7,481,980 that may be issued through a maximum of 748,198 registered shares, of which a maximum of CHF 1,618,200 can be used for executive share option plans.

At the Annual General Meeting held on 28 March 2019 the distribution of an ordinary dividend of CHF 60.00 per share (2018: CHF 58.00 per share) was approved. The dividend payment has been paid out of available retained earnings.

Movements in own equity instruments are as follows:

		Price	e in Swiss franc	S	Total in millions of
2019	Number	High	Average	Low	Swiss francs
Balance as at 1 January	11,906				142
Purchases at cost	26,000	2,154.0	1,968.3	1,800.0	51
Sales and transfers	(22,365)	1,858.0	1,858.0	1,858.0	(42)
(Gains) losses, net recognised in equity					
Movement on registered shares, net					9
Movement on derivatives on own shares, net					17
Income taxes					
Balance as at 31 December	15,541				168

	_	Price	Total ir millions o		
2018	Number	High	Average	Low	Swiss francs
Balance as at 1 January	23,838				157
Purchases at cost	12,312	1,959.0	1,877.2	1,791.0	23
Sales and transfers	(24,244)	1,844.0	1,844.0	1,844.0	(45)
(Gains) losses, net recognised in equity					
Movement on registered shares, net					(22)
Movement on derivatives on own shares, net					7
Income taxes					
Balance as at 31 December	11,906				142

29. Commitments

As at 31 December 2018 the Group had operating lease commitments mainly related to buildings. Future minimum payments under non-cancellable operating leases in 2018 were as follows:

in millions of Swiss francs	2018
Within one year	46
Within two to five years	125
Thereafter	206
Total minimum payments	377

The total minimum operating lease commitments in 2018 include the lease back commitment of CHF 184 million of the Zurich Innovation Centre (ZIC) that was sold in December 2018 (Note 21).

From 1 January 2019, as in accordance with IFRS 16, the Group has recognised right-of-use assets and lease liabilities for these commitments, except for short-term and low-value leases (Note 2.1.1). The charge in the consolidated income statement for all operating leases was CHF 14 million (2018: CHF 48 million).

The Group has capital commitments for the purchase or construction of property, plant and equipment totalling CHF 28 million (2018: CHF 111 million).

30. Contingent Liabilities

From time to time and in varying degrees, Group operations and earnings continue to be affected by political, legislative, fiscal and regulatory developments, including those relating to environmental protection, in the countries in which it operates.

The activities in which the Group is engaged are also subject to physical risks of various kinds. The nature and frequency of these developments and events, not all of which are covered by insurance, as well as their effect on the future operations and earnings are not predictable.

Givaudan Group companies are involved in various legal and regulatory proceedings of a nature considered typical of its business, including contractual disputes and employment litigation.

One of the Group's US affiliates, Givaudan Flavors Corporation was named as a defendant in several lawsuits brought against it and other flavour and raw chemical supply companies. The plaintiffs alleged that they sustained pulmonary injuries due to diacetyl-containing butter flavours manufactured by one or more of the flavour and raw chemical supply company defendants. The majority of the cases filed against Givaudan Flavors Corporation have been settled. The Group has already recovered or will recover amounts it is entitled to under the terms of its insurance policies.

31. Related Parties

Transactions between Givaudan SA and its subsidiaries, which are related parties of Givaudan SA, have been eliminated on consolidation and are not disclosed in this note.

Compensation of key management personnel

The compensation of the Board of Directors and the Executive Committee during the year was as follows:

in millions of Swiss francs	2019	2018
Salaries and other short-term benefits	12	11
Post-employment benefits	1	1
Share-based payments	11	13
Total compensation	24	25

No other related party transactions have taken place during 2019 (2018: nil) between the Group and the key management personnel.

Reconciliation table to the Swiss code of obligations

	IFRS		Adjustments a		Swiss CO (Art. 663b ^{bis})	
in millions of Swiss francs	2019	2018	2019	2018	2019	2018
Salaries and other short-term benefits	12	11	(4)	(4)	8	7
Post-employment benefits	1	1	1	1	2	2
Share-based payments	11	13	(1)	(2)	10	11
Total compensation	24	25	(4)	(5)	20	20

a) IFRS information is adjusted mainly to the recognition of the share-based payments, IFRS 2 versus economic value at grant date. IFRS information also includes security costs.

There are no other significant related party transactions including in the jointly controlled entities.

32. Board of Directors and Executive Committee Compensation

Compensation of members of the Board of Directors

Compensation of Board members consists of Director fees, Committee fees and Restricted Share Units (RSUs). Fees are paid at the end of each year in office completed. RSUs give participants the right to receive Givaudan shares (or a cash equivalent in countries where securities laws prevent the offering of Givaudan securities) at the end of a three-year blocking period.

The Chairman of the Board does not receive any additional Board Membership fees. Similarly, a Committee Chairman does not receive any additional Committee Membership fees. Each Board member receives an additional amount of CHF 10,000 to cover out-of-pocket expenses. This amount is paid for the coming year in office. The RSUs are also granted for the same period. The compensation paid to the Board members for the reporting period is shown in the table below:

2019 in Swiss francs	Calvin Grieder Chairman °	Victor Balli °	Prof. Dr-Ing. Werner Bauer ^e	Lilian Biner ^e	Michael Carlos º	Ingrid Deltenre º	Thomas Rufer °	Total 2019ª
Director fees [▶]	400,000	100,000	100,000	100,000	100,000	100,000	100,000	1,000,000
Committee fees ^b	65,000	50,000	65,000	25,000	65,000	50,000	55,000	375,000
Total fixed (cash)	465,000	150,000	165,000	125,000	165,000	150,000	155,000	1,375,000
Number of RSUs granted ^c	252	63	63	63	63	63	63	630
Value at grant ^d	576,980	144,245	144,245	144,245	144,245	144,245	144,245	1,442,450
Total compensation	1,041,980	294,245	309,245	269,245	309,245	294,245	299,245	2,817,450

a) Represents total compensation for the Board of Director paid in respect of the reporting year, reported in accordance with the accrual principle.

b) Represents Director and Committee fees paid in respect of the reporting year, reported in accordance with the accrual principle.

c) RSUs blocking period ends on 15 April 2022.

d) Economic value at grant according to IFRS methodology, with no discount applied for the blocking period.

e) The function of each member of the Board of Directors is indicated on pages 5-6 in the 2019 Governance report.

Estimated social security charges based on 2019 compensation amounted to CHF 233,000 (2018: CHF 203,000).

2018 in Swiss francs	Calvin Grieder Chairman °	Victor Balli º	Prof. Dr-Ing. Werner Bauer ^e	Lilian Biner ^e	Michael Carlos º	Ingrid Deltenre º	Thomas Rufer ^e	Total 2018ª
Director fees ^b	400,000	100,000	100,000	100,000	100,000	100,000	100,000	1,000,000
Committee fees ^b	65,000	50,000	65,000	25,000	65,000	50,000	55,000	375,000
Total fixed (cash)	465,000	150,000	165,000	125,000	165,000	150,000	155,000	1,375,000
Number of RSUs granted ^c	292	73	73	73	73	73	73	730
Value at grant ^d	582,044	145,511	145,511	145,511	145,511	145,511	145,511	1,455,110

Total compensation 1,047,044 295,511 310,511 270,511 310,511 295,511 300,511 2,830,110

a) Represents total compensation for the Board of Director paid in respect of the reporting year, reported in accordance with the accrual principle.

b) Represents Director and Committee fees paid in respect of the reporting year, reported in accordance with the accrual principle.

c) RSUs blocking period ends on 15 April 2021.

d) Economic value at grant according to IFRS methodology, with no discount applied for the blocking period.

e) The function of each member of the Board of Directors is indicated on pages 104-105 in the Governance section of the 2018 Integrated Annual Report.

Other compensation, fees and loans to members or former members of the Board

No additional compensation or fees were paid to any member of the Board. No Board member or related parties had any loan outstanding as of 31 December 2019.

Special compensation of members of the Board who left the company during the reporting period

No such compensation was incurred during the reporting period.

Compensation of members of the Executive Committee

The compensation of the Executive Committee during the year was as follows:

			Executive			
			Committee members			
	Gilles Andrier	Gilles Andrier	(excluding CEO) a		Total	Total
in Swiss francs	CEO 2019	CEO 2018	2019	2018	2019	2018
- Base salary	1,167,910	1,058,023	3,191,433	3,194,282	4,359,343	4,252,305
- Pension benefits ^c	577,527	571,766	1,005,412	947,880	1,582,939	1,519,646
- Other benefits ^d	141,730	139,048	562,795	819,837	704,525	958,885
Total fixed compensation	1,887,167	1,768,837	4,759,640	4,961,999	6,646,807	6,730,836
- Annual incentive ^e	1,438,925	954,070	2,830,707	1,824,033	4,269,632	2,778,103
- Number of performance shares granted ^f	1,092	1,446	2,448	3,263	3,540	4,709
- Value at grant ^g	2,500,243	2,882,312	5,604,941	6,504,138	8,105,184	9,386,450
Total variable compensation	3,939,168	3,836,382	8,435,648	8,328,171	12,374,816	12,164,553
Total compensation	5,826,335	5,605,219	13,195,288	13,290,170	19,021,623	18,895,389
Employer social security ^h	471,214	453,000	989,482	988,000	1,460,696	1,441,000

a) Represents full year compensation of six Executive Committee members.

b) Represents (a) full year compensation of five Executive Committee members, (b) partial year compensation of two outgoing members and c) partial year compensation of the new Flavour Division President.

Company contributions to broad-based pension and retirement savings plans and annualised expenses accrued for supplementary executive retirement benefit. c)

d) Represents annual value of health and welfare plans, international assignment benefits and other benefits in kind. Annual incentive accrued in reporting period based on performance in the reporting period.

e) f) 2019 Performance shares vest on 15 April 2022, 2018 Performance Shares vest on 15 April 2021.

Value at grant calculated according to IFRS methodology and based on 100% achievement of performance targets. 2019 estimated social security charges based on 2019 compensation; 2018 estimated social security charges based on 2018 compensation. g) h)

Other compensation, fees and loans to members or former members of the Executive Committee

No other compensation or fees were accrued for or paid to any member or former member of the Executive Committee during the reporting period. No member or former member of the Executive Committee or related parties had any loan outstanding as of 31 December 2019.

Special compensation of Executive Committee members who left the company during the reporting period

Members of the Executive Committee that stepped down during 2019 did not receive any special compensation as a result of their departure from the Company.

Ownership of shares and unvested share rights

Details on the Givaudan share based payment plans are described in Note 9.

As per 31 December 2019, the Chairman and other Board members including persons closely connected to them held 4,501 Givaudan shares in total. For further details, please refer to the following table on the next page showing:

- The shares held individually by each Board member as per 31 December 2019.
- The RSUs that were granted in 2016 2018 and were still owned by members of the Board as per 31 December 2019.

2019 in numbers	Shares	Unvested RSUs
Calvin Grieder, Chairman	295	904
Victor Balli	85	226
Prof. Dr-Ing. Werner Bauer	1,265	226
Lilian Biner	672	226
Michael Carlos	1,097	226
Ingrid Deltenre	202	226
Thomas Rufer	885	226
Total 2019	4,501	2,260
Total 2018	3,906	2,225

The company is not aware of any other ownership of shares, share options/option rights, RSUs or performance shares as per 31 December 2019 by persons closely connected to members of the Board.

The Chief Executive Officer and other members of the Executive Committee, including persons closely connected to them, held 5,265 Givaudan shares. For further details, please refer to the table below showing:

- The shares held individually by each member of the Executive Committee as per 31 December 2019.

- The unvested performance shares that were granted in 2016-2018 and were still owned by members of the Executive Committee as per 31 December 2019.

2019 in numbers		Unvested formance Shares
Gilles Andrier, CEO	3,100	4,315
Tom Hallam	328	1,541
Louie D'Amico	275	1,258
Maurizio Volpi	634	2,156
Simon Halle-Smith	452	1,278
Willem Mutsaerts	351	1,278
Anne Tayac	125	1,247
Total 2019	5,265	13,073
Total 2018	5,097	13,776

No member of the Executive Committee held any share options or option rights as at 31 December 2019 (31 December 2018: no member of the Executive Committee held any share options or option rights).

One person closely connected to a member of the Executive Committee owned 256 unvested Performance Shares as at 31 December 2019.

The company is not aware of any other ownership of shares, share options/option rights, RSUs or performance shares as per 31 December 2019 by persons closely connected to members of the Executive Committee.

33. List of Principal Group Companies

The following are the principal companies fully owned by the Group. Share capital is shown in thousands of currency units:

Switzerland	Givaudan SA	CHF	92,336
	Givaudan Suisse SA	CHF	4,000
	Givaudan Finance SA	CHF	100,000
	Givaudan International SA	CHF	100
	Vamara Holding SA	CHF	100
	Givaudan Treasury International SA	CHF	1,000
	Naturex AG	CHF	15,288
	Fondation Givaudan	-	-
rgentina	Givaudan Argentina SA	ARS	30,000
	Givaudan Argentina Servicios SA	ARS	8,000
ustralia	Givaudan Australia Pty Ltd	AUD	93,703
	Naturex Australia Pty Ltd	AUD	0.003
	drom International Pty Ltd	AUD	50
ustria	Givaudan Austria GmbH	EUR	40
elgium	Naturex SPRL	EUR	1,000
ermuda	FF Holdings (Bermuda) Ltd	USD	12
	Givaudan International Ltd	USD	12
	FF Insurance Ltd	CHF	170
razil	Givaudan do Brasil Ltda	BRL	345,381
	G Nutra Ind Com Prod Alim e Nutricionais Ltda	BRL	31,219
	Naturex Ingredientes Naturais Ltda	BRL	7,035
	drom Internacional Fragrâncias Indústria e Comércio Ltda.	BRL	14,388
anada	Givaudan Canada Co	CAD	12,901
	Naturex Inc (Canada)	CAD	500
hile	Givaudan Chile Ltda	CLP	5,000
	Chile Botanics SA	CLP	1,837,205
	Naturex Chile SA	CLP	1,731,600
hina	Givaudan Fragrances (Shanghai) Ltd	USD	7,750
	Givaudan Flavors (Shanghai) Ltd	USD	10,783
	Givaudan Specialty Products (Shanghai) Ltd	USD	12,000
	Givaudan Hong Kong Ltd	HKD	7,374
	Givaudan Flavors (Nantong) Ltd	USD	39,000
	Naturex Trading Shanghai Co Ltd	CNY	5,608
	drom Fragrances International (Guangzhou) Co Ltd	CNY	14,058
olombia	Givaudan Colombia SA	COP	6,965,925
zech Republic	Givaudan CR, s.r.o.	CZK	200
gypt	Givaudan Egypt SAE	USD	21,360
	Givaudan Egypt Fragrances LLC	EGP	50
rance	Givaudan France SAS	EUR	5,006
	Expressions Parfumées SAS	EUR	3,548
	Naturex SA	EUR	14,435
	SCI Les Broquetons	EUR	495
	Albert Vieille SAS	EUR	908
	drom International SARL	EUR	1,011

Germany	Civaudan Doutschland Cmbl	EUR	4100
Jermany	Givaudan Deutschland GmbH Naturex GmbH		4,100
		EUR	150
	drom fragrances GmbH & Co. KG drom Holding GmbH	EUR	48,063 4,747
	drom Verwaltungsgesellschaft mbH	EUR	25
	Dr.rer.nat.Storp Vermögensverwaltungs-GmbH	EUR	2,773
	drom Perfume Trade GmbH	EUR	44,276
ong Kong	drom Asia Pacific Ltd.	HKD	10
lungary	Givaudan Hungary Kft	EUR	15
	Givaudan Business Solutions Kft	EUR	12
ndia	Givaudan (India) Private Ltd	INR	87,330
	Naturex India Private Ltd	INR	64,416
	Valentine Foods Private Ltd	INR	100
ndonesia	P.T. Givaudan Indonesia	IDR	2,608,000
	P.T. drom Fragrances Indonesia	IDR	3,462,600
	P.T. Fragrance Oils Indonesia	USD	30
aly	Givaudan Italia SpA	EUR	520
	Expressions Parfumées SRLA	EUR	10
	Naturex SpA	EUR	1,200
	drom International Italia S.r.I.	EUR	26
ory Coast	Naturex Ivory Coast Abidjan Purchasing	XOF	6,000
pan	Givaudan Japan K.K.	JPY	1,000,000
•	Naturex K.K.	, JPY	5,000
orea	Givaudan Korea Ltd	KRW	550,020
	Naturex Korea Seoul sales office	KRW	284,000
alaysia	Givaudan Business Solutions Asia Pacific Sdn.Bhd	MYR	2,000
uluysia	Givaudan Flavours & Fragrances Malaysia Sdn.Bhd	MYR	3,981
			-
	Fragrance Oils (Malaysia) Sdn.Bhd	MYR	
orocco	Naturex Morocco Casablanca	MAD	24,640
exico	Givaudan de Mexico SA de CV	MXN	53,611
	Naturex Ingredientes Naturales SA de CV	MXN	62,768
etherlands	Givaudan Nederland B.V.	EUR	402
	Vika B.V.	EUR	20
	Virgula B.V.	EUR	20
	Naturex Coöperatief UA	EUR	1
ew Zealand	Givaudan NZ Ltd	NZD	71
igeria	Givaudan (Nigeria) Ltd	NGN	10,000
	Fragrance Oils (West Africa) Ltd	NGN	15,000
eru	Givaudan Peru SAC	PEN	1,303
	Activ International SAC	PEN	14,043
oland	Givaudan Polska Sp. Z.o.o.	PLN	50
	Naturex Polska Sp. Z.o.o.	PLN	2,000
ussia	Givaudan Rus LLC	RUB	9,000
	Naturex LLC	RUB	1,500
ngapore	Givaudan Singapore Pte Ltd	SGD	24,000
	Naturex Holdings Singapore Private Ltd	SGD	160
	Fragrance Oils (Far East) Pte Ltd	GBP	5
outh Africa	Givaudan South Africa (Pty) Ltd	ZAR	360,002
pain	Givaudan Iberica, SA	EUR	8,020
	Naturex Iberian Partners, SL	EUR	13,497
	Aromasur S.L.U.	EUR	1,320
	Tierra Aromatical del Sur SL	EUR	3
	drom Spain SL	EUR	10

Sweden	Givaudan North Europe AB	SEK	120
	Swedish Oat Fiber AB	SEK	1,000
Thailand	Givaudan (Thailand) Ltd	ТНВ	100,000
Turkey	Givaudan Aroma Ve Esans Sanayi Ve Ticaret Limited Sirketi	TRY	34
United Kingdom	Givaudan UK Ltd	GBP	70
	Major International Ltd	GBP	50
	Givaudan Holdings UK Ltd	GBP	317,348
	Naturex Ltd	GBP	1,006
	drom International UK Limited	GBP	30
	Fragrance Oils Limited	GBP	80
	Fragrance Oils (International) Limited	GBP	16
	Fragrance Oils (Purchasing) Limited	GBP	1
United Arab Emirates	Givaudan Middle East & Africa FZE	AED	1,000
	Expression Parfumées LLC	AED	300
United States of America	Givaudan United States, Inc.	USD	0.05
	Givaudan Flavors Corporation	USD	0.1
	Givaudan Fragrances Corporation	USD	0.1
	Givaudan Flavors and Fragrances, Inc.	USD	0.1
	Naturex Holdings, Inc.	USD	0.1
	Naturex, Inc.	USD	1
	Vegetable Juices, Inc.	USD	-
	drom International, Inc.	USD	20
Venezuela	Givaudan Venezuela SA	VES	4.5
Vietnam	Golden Frog Flavor-Fragrance Manufacture Corporation	USD	3,279

34. Disclosure of the Process of Risk Assessment

Risk management in Givaudan is an integral part of the business. It is a structured and continuous process of identifying, assessing and deciding on responses to risks. The reporting of the opportunities and threats that these risks create and how they might hinder the business in achieving its objectives is also part of managing risks.

Risk management is the responsibility of the Board of Directors, which delegates to the Executive Committee the management of the overall company risk management process. The Group actively promotes the continuous monitoring and management of risks at the operational management level.

The Givaudan Enterprise Risk Management Charter describes the principles, framework and process of the Givaudan Enterprise Risk Management, which ensure that material risks are identified, managed and reported. It defines the associated roles and responsibilities which are reflected in the delegated authorities. Enterprise Risk Management encompasses both the Fragrance and Flavour businesses, as well as Givaudan Group functions. It includes all types of risks in terms of their nature, their source or their consequences.

The process aims to be comprehensive, organised and documented in order to improve compliance with corporate governance regulations, guidelines and good practices; better understand the risk profile of the business; and provide additional risk-based management information for decision making.

The objectives of the Risk Management process are to continuously ensure and improve compliance with good corporate governance guidelines and practices as well as laws and regulations, where applicable; facilitate disclosure to key stakeholders of potential risks and the company's philosophy for dealing with them. At the same time, the process creates the awareness of all key executives of the magnitude of risks; provides risk-based management information for effective decision-making; and safeguard the values of the company and its assets, and protect the interests of shareholders.

Givaudan's management, at all levels, is accountable for ensuring the appropriateness, timeliness and adequacy of the risk analysis. Mitigation decisions are taken at individual and combined levels. This management is also responsible for implementing, tracking and reporting the risk mitigation directives of the Executive Committee, including periodic reporting to the Board. The assessment is performed in collaboration between the Executive Committee, divisional and functional management teams and the Corporate Compliance Officer.

The Board of Directors' Audit Committee also promotes the effective communication between the Board, Givaudan's Executive Committee, other senior corporate functions and Corporate Internal Audit in order to foster openness and accountability.

Givaudan has carried out its annual review of internal controls over accounting and financial reporting. A risk assessment is performed throughout the Internal Control System for those identified risks which may arise from the accounting and financial reporting. Then, relevant financial reporting controls are defined for each risk.

35. Other Information

In November 2019 the Group reached an agreement to acquire Ungerer & Company which will strengthen the Group's specialty ingredient capabilities and leadership in the fast growing local and regional customer segment. Headquartered in New Jersey, USA, Ungerer is a leading independent company in the flavour and fragrance specialty ingredients business, most notably in essential oils, which provides a rich palette of predominantly natural ingredients for flavour and fragrance creation, as well as for end customers of such specialties. Founded more than 125 years ago, Ungerer has developed a strong market position in all segments and a high quality reputation with its customer base. With a presence in more than 60 countries, a total of eight manufacturing facilities and six R&D centres, Ungerer's capabilities and its 650 employees will further extend Givaudan's market leadership in its core flavour and fragrance activities.

The closing of the acquisition is expected to take place in 2020. These negotiations have therefore no impact on the 2019 financial statements.

As part of the Group's 2020 strategy to expand the capabilities of its Active Beauty business, Givaudan reached an agreement to acquire the cosmetics business of Indena. Headquartered in Milan, Italy, Indena is a world leading company dedicated to the identification, development and production of high quality active ingredients derived from plants, for use in the pharmaceutical, health-food and personal care industries. With almost a century of botanical experience, Indena has developed an extensive breadth of expertise in this field, while ensuring bio-diversity and protecting the ecosystem from uncontrolled harvesting.

Givaudan and Indena will also sign a long-term partnership agreement under which Indena will continue to manufacture ingredients for Givaudan, as well as providing innovation capabilities and other supporting services. This partnership will allow both companies to enhance their capabilities and to focus on their respective core competencies, a win-win strategy to the benefit of customers and consumers.

The closing of the acquisition and the signing of the long-term partnership agreement are expected to take place in 2020. These negotiations have therefore no impact on the 2019 financial statements.



Deloitte SA Rue du Pré-de-la-Bichette 1 1202 Geneva Switzerland

Phone: +41 (0)58 279 8000 Fax: +41 (0)58 279 8800 www.deloitte.ch

Statutory Auditor's Report

To the General Meeting of GIVAUDAN SA, Vernier

Report on the Audit of the Consolidated Financial Statements

Opinion

We have audited the consolidated financial statements of Givaudan SA and its subsidiaries (the Group), which comprise the consolidated income statement, consolidated statement of comprehensive income, consolidated statement of financial position, consolidated statement of changes in equity, consolidated statement of cash flows for the year ended 31 December 2019, and notes to the consolidated financial statements, including a summary of significant accounting policies.

In our opinion the consolidated financial statements, presented on pages 32 to 93, give a true and fair view of the consolidated Financial Position of the Group as at 31 December 2019, its consolidated financial performance and its consolidated cash flows for the year then ended in accordance with International Financial Reporting Standards (IFRS) and comply with Swiss law.

Basis for Opinion

We conducted our audit in accordance with Swiss law, International Standards on Auditing (ISAs) and Swiss Auditing Standards. Our responsibilities under those provisions and standards are further described in the Auditor's Responsibilities for the audit of the consolidated financial statements section of our report. We are independent of the Group in accordance with the provisions of Swiss law and the requirements of the Swiss audit profession, as well as the IESBA Code of Ethics for Professional Accountants, and we have fulfilled our other ethical responsibilities in accordance with these requirements.

We believe that the audit evidence we have obtained is sufficient and appropriate to provide a basis for our opinion.

Our Audit Approach

Summary

Key audit matters	 Based on our audit scoping, we identified the following key audit matters: Acquisition accounting; Carrying value of intangible assets; and Taxation.
Materiality	Based on our professional judgement we determined materiality for the Group as a whole to be CHF 56 million.
Scoping	Based on our understanding of Givaudan's operations, we have defined 16 component operations in 11 countries that are in scope for group reporting purposes. We have requested from the auditors in these countries to perform audit procedures to address the risks identified in our risk assessment phase. Coverages as a ratio of group sales, operating income and total assets are disclosed below.

Key Audit Matters

Key audit matters are those matters that, in our professional judgement, were of most significance in our audit of the consolidated financial statements of the current period. These matters were addressed in the context of our audit of the consolidated financial statements as a whole, and in forming our opinion thereon, and we do not provide a separate opinion on these matters.

Acquisition accounting

Key audit matter How the scope of our audit responded to the key audit matter As described in the Critical Accounting Estimates and Judgements in We obtained legal documents such as sale and purchase agreements to Note 3, significant judgement is required in determining the fair value of evaluate the key terms and conditions, and confirming our understanding the identifiable assets acquired, particularly intangibles, and the liabilities of the transactions by conducting inquiries with management. assumed. Such judgements require estimates that are not only based on available information but as well on assumptions with respect to the We have tested the payments of considerations by tracing them to the timing and amount of future revenues and expenses associated with an bank statements evidencing the payments of the funds. asset and a liability. In addition, judgement is required to allocate the purchase price to the underlying acquired assets and liabilities based on We challenged management on the identification and valuation of tangible their estimated fair value. and intangible assets acquired and liabilities identified in the acquisition accounting against the terms of the sale and purchase agreements. As described in Note 6 to the consolidated financial statements, the Group completed the following five acquisitions during 2019: We reviewed and assessed the work performed by management's external valuation experts including valuation methodology for each - Acquisition of the AMSilk cosmetics business on 25 April 2019 for a category of intangible assets, along with the key judgements made in purchase price of CHF 7 million; with no recognition of goodwill. determining the fair values including any fair value adjustments. We have involved our own valuation specialists to test the reasonableness of the Acquisition of 100% of the share capital of Albert Vieille on 3 May 2019 discount rates used in the valuation of intangible assets. for a total consideration of CHF 54 million. The acquisition resulted in the recognition of goodwill of CHF 27 million. We performed procedures to assess the compliance with IFRS 13 Fair Value Measurement of the methods used by the management's valuation expert. Acquisition of 100% of the share capital of Fragrance Oils Limited and its subsidiaries on 21 August 2019 for a total purchase price of We considered and challenged the reasonableness of the assumptions. CHF 244 million. The acquisition resulted in the recognition of goodwill In particular, we challenged sales forecasts with historical data and market of CHF 105 million. trends. Using previous acquisitions and available market data, we benchmarked the assumptions used in determining the attrition and royalty Acquisition of 100% of the share capital of Golden Frog on rate as well as the contributory asset charges ('CAC') used in the valuation. 30 August 2019 for a total purchase price of CHF 30 million, resulting in CHF 11 million of goodwill recognition. We also challenged the duration estimated by management for the amortisation of the intangible assets acquired, comparing them to current Acquisition of 100% of the share capital of drom fragrances Gmbh & CO. Group accounting policies and other recent acquisitions. KG. and its subsidiaries on 6 September 2019 for consideration of CHF 180 million. The acquisition resulted in the recognition of goodwill We validated the appropriateness and completeness of the related of CHF 82 million. disclosures in Note 3 and Note 6 to the consolidated financial statements. These transactions are considered as business combinations as defined Based on the procedures performed above, we found the assumptions to by IFRS 3 Business Combinations which requires management to perform be within an acceptable range and we considered the estimates used in a purchase price allocation. The purchase price allocation apportions the the measurement of the acquired assets and liabilities to be reasonable. consideration paid against the net assets acquired and fair valued and against goodwill. This requires exercise of judgements over the accounting and disclosure for the transactions. The accounting for the acquisition of assets and liabilities of these entities, including the valuation of intangible assets identified, requires a number of complex accounting judgements sensitive to key assumptions such as discount rate, growth rate and other assumptions used in the business plan, internal rate of return, attrition rate and royalty rate. In addition, the amortisation period retained for intangibles acquired also requires judgement and constitutes a significant estimate that affects current and future financial periods. We focused on this area because of the complexity of acquisition accounting, the level of judgement relating to the identification and valuation of intangible assets and the liabilities assumed and the significance of considerations paid in 2019.

Carrying value of intangible assets

Key audit matter	How the scope of our audit responded to the key audit matter
As of 31 December 2019, Givaudan has recognised intangible assets of CHF 4,286 million of which goodwill of CHF 3,146 million and other intangible assets of CHF 1,140 million.	We gained an understanding of management's process for identifying indicators of impairment and for performing the impairment assessment.
The goodwill has been allocated to the following Cash Generating Units (CGUs) as follows: - Flavour Division: CHF 2,214 million,	We assessed internal processes in relation to the identification of impairment indicators and challenged independently the results. We reviewed the appropriateness of the amortisation method and related charges for intangible assets with definite useful life.
 Fragrance Division: CHF 685 million, Expressions Parfumées: CHF 135 million, Fragrance Oils: CHF 112 million. 	We assessed the design and implementation of the relevant controls relating to the projected financial information process and approval, the
- Furthermore, Givaudan holds intangible assets that were recognised	preparation and review of the weighted average cost of capital and preparation and review of the asset impairment models for Goodwill and
from acquisitions amounting to CHF 976 million. These assets are mainly technology-related, customer and suppliers' relationships and brand names. These assets have been recognised from the initial purchase	intangible assets with indefinite useful life. We evaluated and challenged the key assumptions and inputs into the
price allocations in accordance with IFRS 3 Business Combination. The valuation of software is not part of our Key Audit Matter consideration as Software and ERP system assets have not been recognized from	impairment models by independently estimating a range of acceptable outcome and performing sensitivity analyses in order to evaluate the impact of selecting alternative assumptions.
purchase accounting. As stated in Note 2.17 to the consolidated financial statements, the carrying	In challenging the assumptions, we have:
value of goodwill is tested for impairment annually or more frequently if impairment indicators are present. Management has not identified any indicators of impairment in the period. However, for Goodwill, Management has proceeded to an evaluation of the recoverable amount by comparing	 Considered the appropriateness of the judgement that Expressions Parfumées and Fragrance Oils constitute individual CGUs and that the other acquisitions are to be included in the Fragrance and Flavour CGUs;
the recoverable value of the assets with their carrying values. Management performed its annual impairment test of goodwill in the fourth quarter of 2019 and has calculated the value in use in order to estimate the recoverable value of the assets. Management has prepared discounted cash flows models to derive the value in use of the assets attributable to the CGUs. The key inputs that require judgement are:	 Assessed the discount rates applied. In doing so, we involved our internal valuation specialists to assess the appropriateness of management's key assumptions used in deriving the discount rates. This included benchmarking these rates against available market views;
 The identification of the relevant CGUs; The estimate of the future cash flows the entity expects to derive from each of the CGUs; and The long-term growth and discount rates applied to the cash flows. 	 Evaluated the appropriateness of the long term growth rates applied to derive the terminal value by tracing them back to a prominent source of macroeconomic projections;
Management concluded that in all cases, value-in-use formed the basis of the impairment conclusions and that no impairment should be recognised on that basis. A sensitivity analysis considering changes in assumptions in the cash flows and in the discount rates does not give rise to any material	 Tested the extent to which projected financial information can be reliably prepared by management by performing retrospective review to compare prior period forecasts with actual results and reviewed any budget revision;
impairment. Further details in relation to management impairment considerations	 Confirmed that forecasted cash flows were consistent with Board approved forecasts and analysed reasonably possible downside sensitivities;
have been provided in Note 22, with details regarding the discount rates used for each of the CGUs.	 Evaluated the sensitivity in the valuation resulting from changes to the key assumptions applied.
Intangible assets with definite useful life are carried at cost less accumulated amortisation and accumulated impairment losses. In addition to the amortisation booked on a straight-line basis over the estimated economic useful life of the asset, management assessed impairment indicators on a regular basis.	We audited the integrity of the impairment models and cash flow forecasts to test their arithmetical accuracy. We considered the compliance of management's impairment models with the requirements of IAS 36 'Impairment of Assets'.
Due to the significance of the carrying values for goodwill and acquisition- related intangible assets and the judgements involved in performing the impairment test, this matter was considered significant to our audit.	We have also compared management estimates of Economic Useful Life with the actual usage of the assets.

Carrying value of intangible assets

Key audit matter	How the scope of our audit responded to the key audit matter
	We have inquired with management the presence of impairment indicators for the intangible assets that have been recognized from current and past business combinations. We have corroborated the results of our inquiries with review of the financial performance of the underlying markets as well as inquiries with personnel outside the finance function.
	We have validated the appropriateness and completeness of the related disclosures in Note 22 to the consolidated financial statements.
	Based on the procedures performed, we obtained sufficient appropriate audit evidence to corroborate management's judgements and estimates regarding carrying values for intangibles assets.

Taxation

Key audit matter	How the scope of our audit responded to the key audit matter
Key audit matter The Group operates in a large number of different jurisdictions and is therefore subject to many tax regimes with differing rules and regulations. As described in the Summary of Significant Accounting Policies in Note 2 and in Note 3 on Critical Accounting Estimates and Judgements, significant judgement is required in determining provision for income taxes, both current and deferred, as well as the assessment of provisions for uncertain tax positions including estimates of interest and penalties where appropriate. The effective tax rate of the group decreased from 14% in 2018 to 13% in 2019. The consolidated statement of financial position includes current tax assets of CHF 50 million, current tax liabilities of CHF 111 million, together with deferred tax assets of CHF 211 million and deferred tax liabilities of CHF 280 million. The tax expense recognised in the consolidated financial statement amounts to CHF 106 million. Details of all current and deferred tax balances are disclosed in Note 16 to the consolidated financial statements. Due to their significance to the financial statements as a whole, combined with the level of judgement and estimation required to determine their values and the geographical spread with different jurisdictions, the evaluation of current and deferred tax balances including the assessment of provisions for uncertain tax positions is considered a key audit matter.	 We evaluated management's implementation of Group policies and controls regarding current and deferred tax, as well as the reporting of uncertain tax positions. We assessed the design and implementation of controls in respect to provisions for current tax and the recognition and recoverability of deferred tax assets. We examined the procedures in place for the current and deferred tax calculations for completeness and valuation and audited the related tax computations and estimates in the light of our knowledge of the tax circumstances. Our work was conducted with the support of our tax specialists. We performed an assessment of the material components affecting the Group's tax expense, balances and exposures. With the support of our tax specialists, we reviewed and challenged the information reported by components including the information related to deferred tax assets on loss carry forwards. With the support of our tax specialists, we verified the consolidation and analysis of tax balances. We considered management's assessment of the validity and adequacy of provisions for uncertain tax positions, evaluating the basis of assessment and reviewing relevant correspondence and legal advice where available
with the level of judgement and estimation required to determine their values and the geographical spread with different jurisdictions, the evaluation of current and deferred tax balances including the assessment	consolidation and analysis of tax balances. We considered management's assessment of the validity and adequacy of provisions for uncertain tax positions, evaluating the basis of assessment and reviewing relevant correspondence and legal advice where available including any information regarding similar cases with the relevant tax
	authorities. We reviewed that Givaudan has adopted the requirements of IFRIC 23 - Uncertainty over Income Tax Treatments. For the deferred tax assets and liabilities, we assessed the appropriateness
	of management's assumptions and estimates. We validated the appropriateness and completeness of the related
	disclosures in Note 16 to the consolidated financial statements. Based on the procedures performed, we obtained sufficient appropriate audit evidence to corroborate management's judgement and estimates regarding current and deferred tax balances including provisions for uncertain tax positions.

Our application of materiality

We define materiality as the magnitude of misstatement in the financial statements that makes it probable that the economic decisions of a reasonably knowledgeable person would be changed or influenced. We use materiality both in planning the scope of our audit work and in evaluating the results of our work.

Based on our professional judgement we determined materiality for the Group as a whole to be CHF 56 million, based on a calculation of 7% of Group income before taxes, adjusted for non-recurring transactions. We selected Group income before taxes as the basis for determining our materiality because, in our view, this measure represents the performance of the Group and is one of the indicators against which Givaudan is commonly assessed and is a generally accepted benchmark.

The materiality applied by the component auditors ranged from CHF 42.0 million to CHF 16.8 million depending on the scale of the component's operations, the component's contribution to Group sales, Group income before taxes, Group total assets and our assessment of risks specific to each location.

We agreed with the Audit Committee that we would report to the Committee all audit differences in excess of CHF 2.8 million, as well as differences below that threshold that, in our view, warranted reporting on qualitative grounds. We also reported to the Audit Committee on disclosure matters that we identified when assessing the overall presentation of the financial statements.

An overview of the scope of our audit

We designed our audit by obtaining an understanding of the Group and its environment, including Group-wide controls, determining materiality and assessing the risks of material misstatement in the consolidated financial statements.

Based on our understanding of Givaudan's operations, we have defined 16 component operations in 11 countries that are in scope for the group reporting purposes. We have requested these countries to perform audit procedures to address the risks identified in our risk assessment phase.

These countries are spread across all regions, reflecting Givaudan's operations. We obtain assurance over these countries through a combination of audit procedures performed locally, within the Givaudan shared service centres and centrally at the Head office.

In aggregate, these components represented scope coverage of:



Audits for group reporting purposes Review at group level

All other wholly owned and joint venture businesses were subject to analytical review procedures for the purpose of the Group audit. Annual statutory audits are conducted by Deloitte at the majority of the Group's affiliates, although these are predominantly completed subsequent to our audit report on the consolidated financial statements.

At the parent entity level we tested the consolidation process and carried out analytical procedures to confirm our conclusion that there were no significant risks of material misstatement of the aggregated financial information of the remaining components not subject to a full scope audit.

The group audit team visited some countries in scope as defined at planning stage. We are defining our visits based on significance of the affiliates and main events occurred during the year. All component audit partners were included in our team briefing, we discussed their risk assessment and reviewed documentation of the findings from their work.

Other Information in the Annual Report

The Board of Directors is responsible for the other information in the annual report. The other information comprises all information included in the annual report, but does not include the consolidated financial statements, the stand-alone financial statements of the Company and our auditor's reports thereon.

Our opinion on the consolidated financial statements does not cover the other information in the annual report and we do not express any form of assurance conclusion thereon.

In connection with our audit of the consolidated financial statements, our responsibility is to read the other information in the annual report and, in doing so, consider whether the other information is materially inconsistent with the consolidated financial statements or our knowledge obtained in the audit, or otherwise appears to be materially misstated. If, based on the work we have performed, we conclude that there is a material misstatement of this other information, we are required to report that fact. We have nothing to report in this regard.

Responsibility of the Board of Directors for the Consolidated Financial Statements

The Board of Directors is responsible for the preparation of the consolidated financial statements that give a true and fair view in accordance with IFRS and the provisions of Swiss law, and for such internal control as the Board of Directors determines is necessary to enable the preparation of consolidated financial statements that are free from material misstatement, whether due to fraud or error.

In preparing the consolidated financial statements, the Board of Directors is responsible for assessing the Group's ability to continue as a going concern, disclosing, as applicable, matters related to going concern and using the going concern basis of accounting unless the Board of Directors either intends to liquidate the Group or to cease operations, or has no realistic alternative but to do so.

Auditor's Responsibilities for the Audit of the Consolidated Financial Statements

Our objectives are to obtain reasonable assurance about whether the consolidated financial statements as a whole are free from material misstatement, whether due to fraud or error, and to issue an auditor's report that includes our opinion. Reasonable assurance is a high level of assurance, but is not a guarantee that an audit conducted in accordance with Swiss law, ISAs and Swiss Auditing Standards will always detect a material misstatement when it exists. Misstatements can arise from fraud or error and are considered material if, individually or in the aggregate, they could reasonably be expected to influence the economic decisions of users taken on the basis of these consolidated financial statements.

A further description of our responsibilities for the audit of the financial statements is located at the website of EXPERTsuisse: http://expertsuisse.ch/en/audit-report-for-public-companies. This description forms part of our auditor's report.

Report on Other Legal and Regulatory Requirements

In accordance with article 728a paragraph 1 item 3 CO and Swiss Auditing Standard 890, we confirm that an internal control system exists, which has been designed for the preparation of consolidated financial statements according to the instructions of the Board of Directors.

We recommend that the consolidated financial statements submitted to you be approved.

Deloitte SA

Karine Szegedi Pingoud Licensed Audit Expert Auditor in Charge

Geneva 22 January 2020

Laetitia Cejudo Petit Licensed Audit Expert

Givaudan - 2019 Governance, Compensation and Financial Report

Statutory financial report

In this section

- 101 Statutory financial statements of Givaudan SA (Group Holding <u>Company</u>)
- **101** Income Statement
- 102 Statement of Financial Position
- 103 Notes to the statutory financial statements
- **103** 1. General Information
- **103** 2. Summary of Accounting Principles Adopted
- 104 3. Subsidiaries
- **105** 4. Investments in Joint Ventures and Associates
- 105 5. Debt

- 106 6. Indirect Taxes
- 106 7. Equity
- 107 8. Own Shares
- **107** 9. Board of Directors and Executive Committee Compensation
- **107** 10. Other Information
- 108 Appropriation of available earnings
- **108** Proposal of the Board of Directors to the General Meeting of Shareholders
- 109 Report of the Statutory Auditor
- **109** Statutory Auditor's Report on the Financial Statements

Statutory financial statements of Givaudan SA (Group Holding Company)

Income Statement

For the year ended 31 December

in millions of Swiss francs	Note	2019	2018
Income from investments in Group companies	3	286	205
Royalties from Group companies		997	973
Other operating income		1	1
Share of results of joint ventures and associates	4	2	3
Total Operating income		1,286	1,182
Research and development expenses to Group companies		(331)	(331)
Other operating expenses		(60)	(62)
Amortisation and impairment of intangible assets		(61)	(60)
Total Operating expenses		(452)	(453)
Operating income		834	729
Financial expenses		(294)	(257)
Financial income		165	196
Non-operating expenses		(93)	(91)
Income before taxes		612	577
Income taxes		(27)	(31)
Net income		585	546

102 Statutory financial report Statutory financial statements of Givaudan SA

Statement of Financial Position

in millions of Swiss francs	Note	31 December 2019	31 December 2018
Cash and cash equivalents		10	143
Marketable securities		108	
Accounts receivable from Group companies		186	218
Other current assets		41	20
Accrued income and prepaid expenses		2	1
Current assets		347	382
Loans to Group companies		150	150
Other long-term assets		11	12
Investments in Group companies	3	5,253	4,666
Interests in joint ventures and investments in associates	4	32	32
Other financial assets		15	10
Intangible assets		222	230
Non-current assets		5,683	5,100
Total assets		6,030	5,482
Short-term debt	5	290	
Accounts payable to Group companies		78	99
Other current liabilities		89	51
Deferred income and accrued expenses		79	15
Current liabilities		536	165
Long-term debt	5	3,128	3,010
Other non-current liabilities		79	44
Non-current liabilities		3,207	3,054
Total liabilities		3,743	3,219
Share capital	7	92	92
Statutory retained earnings	7	18	18
Statutory capital reserves from capital contributions - additional paid-in capital	7	3	3
Voluntary retained earnings	7	1,542	1,542
Own shares	7, 8	(31)	(22)
Available retained earnings			
- Balance brought forward from previous year		78	84
- Net (loss) income for the year		585	546
Equity		2,287	2,263
Total liabilities and equity		6,030	5,482

Notes to the statutory financial statements

1. General Information

1.1. Structure and description of the activity

Givaudan SA is a holding company based in Vernier, near Geneva, whose main goal is to manage its investments in subsidiaries.

More specifically Givaudan SA invests in companies whose aim is to manufacture and commercialise natural and synthetic aromatic or fragrance raw materials as well as other related products. In addition, Givaudan SA invests in research and development and supplies services for the use of these products. Givaudan SA develops, registers and makes use of all trademarks, patents, licenses, manufacturing processes and formulas.

1.2. Employees

The average number of employees during the year was less than ten (2018: less than ten).

2. Summary of Accounting Principles Adopted

The financial statements at 31 December 2019 are prepared in accordance with Swiss law.

The company is classified as a large entity as it meets the criteria to present group accounts under the definition of art. 961d al. 1 of the Swiss Code of Obligations. As Givaudan prepares and reports comprehensive consolidated financial statements under International Financial Reporting Standards (IFRS) including a cash flow statement, accompanying notes and a management report, Givaudan SA is exempt from preparing this information.

Valuation Methods and Translation of Foreign Currencies

Investments in, and loans to, Group companies are stated at cost less appropriate write-downs. Marketable securities are shown at the lower of cost and market value. Derivatives are recorded at fair value.

The currency in which Givaudan SA operates is Swiss francs (CHF) and the accounts are presented in Swiss francs. In the statement of financial position, foreign currency assets and liabilities are remeasured at year-end exchange rates with the exception of investments in Group companies which are valued at historical exchange rates. In the income statement, expenses and income in foreign currencies are converted in Swiss francs using the daily exchange rate of the transaction date. Foreign currency gains and losses are recognised in the income statement as they occur with the exception of unrealised gains which are deferred.

3. Subsidiaries

List of the direct subsidiaries of the company, which are wholly-owned unless otherwise indicated (percentage of voting rights):

Switzerland	Givaudan Suisse SA
	Givaudan Finance SA
	Prodiga AG
	Givaudan International SA
	Vamara Holding SA
	Kemptthal Immobilien Nord AG
	Givaudan Treasury International SA
Argentina	Givaudan Argentina SA
	Givaudan Argentina Servicios SA
Australia	Givaudan Australia Pty Ltd
Austria	Givaudan Austria GmbH
Bermuda	Givaudan Capital Transactions Ltd
Brazil	Givaudan do Brasil Ltda
	Naturex Ingredientes Naturais Ltda
Canada	Givaudan Canada Co
Chile	Givaudan Chile Ltda
China	Givaudan Fragrances (Shanghai) Ltd
	Givaudan Flavors (Shanghai) Ltd
	Givaudan Specialty Products (Shanghai) Ltd
	Givaudan Hong Kong Ltd
	Givaudan Flavors (Nantong) Ltd
	Givaudan Management Consulting (Shanghai) Ltd
	Givaudan Fragrances (Changzhou) Ltd
Colombia	Givaudan Colombia SA
Czech Republic	Givaudan CR, s.r.o.
Egypt	Givaudan Egypt SAE
	Givaudan Egypt Fragrances LLC
France	Givaudan France SAS
	Activ International SAS
	Naturex SA
	Albert Vieille SAS
Germany	Givaudan Deutschland GmbH
	drom fragrances GmbH & Co. KG
	drom Verwaltungsgesellschaft mbH
	Dr. rer.nat. Storp Vermögensverwaltungs-GmbH
Guatemala	Givaudan Guatemala SA
Hungary	Givaudan Hungary Kft
	Givaudan Finance Services Kft
India	Givaudan (India) Private Ltd
Indonesia	P.T. Givaudan Indonesia
	P.T. Givaudan Flavours and Fragrances Indonesia
italy	Givaudan Italia SpA
apan	Givaudan Japan K.K.
Korea	Givaudan Korea Ltd
Malaysia	Givaudan Malaysia Sdn.Bhd
	Givaudan Flavours & Fragrances Malaysia Sdn.Bhd
Mexico	Givaudan de Mexico SA de CV
	Grupo Givaudan SA de CV
Netherlands	Givaudan Nederland B.V.
	Virgula B.V.
Nigeria	Givaudan (Nigeria) Ltd
Peru	Givaudan Peru SAC
Poland	Givaudan Polska Sp. Z.o.o.
Russia	Givaudan Rus LLC
Singapore	Givaudan Singapore Pte Ltd
South Africa	Givaudan South Africa (Pty) Ltd

Statutory financial report Notes to the statutory financial statements 105

Givaudan Iberica. SA
Givaudan North Europe AB
Givaudan (Thailand) Ltd
Givaudan Aroma Ve Esans Sanayi Ve Ticaret Limited Sirketi
Givaudan Holdings UK Ltd
Fragrance Oils Limited
Givaudan Middle East & Africa FZE
Givaudan United States, Inc.
Givaudan Venezuela SA
Golden Frog Flavor-Fragrance Manufacture Corporation

In 2019 Givaudan SA increased its investments in Givaudan Argentina SA and Givaudan Australia Pty Ltd. Furthermore Givaudan SA incorporated Naturex Ingredientes Naturais Ltda, drom fragrances GmbH & Co.KG, drom Verwaltungsgesellschaft mbH, Dr. rer.nat. Storp Vermögensverwaltungs-GmbH, Fragrance Oils Limited and Golden Flavor-Fragrance Manufacture Corporation. Oressences SAS has been merged into Expressions Parfumées SAS and SAS SGD into Naturex SA during 2019.

4. Investments in Joint Ventures and Associates

Name of joint ventures	Principal activity	Country of incorporation	Ownership interest / Voting rights
BGN Tech LLC	Innovative natural ingredients	USA	49%
Natural Extracts International Ltd	Natural ingredient derivatives production	Mauritius	49%
Vanilla International Ltd	Natural ingredient collection and extract	Mauritius	49%

Jiangsu Xinrui Aromatics Ltd, manufacturing fragrance ingredients in China, became in 2019 an associate in accordance with the new terms and conditions set in the arrangement. The Givaudan SA's ownership interest is 49%.

5. Debt

Givaudan SA entered into the following debt transactions:

issue date	Type of debt		Principal amount	Redeemable	Interest	Type of	2019	2018	
issue date	Type of debt	principal	in millions	Redeemable	rate	interest	in millions of Swiss francs		
2011		CHF	150	07 Dec 2021	2.125%		149	149	
2014		CHF	100	18 Sep 2020	1.000%		100	100	
2014	Public bonds	CHF	150	19 Mar 2024	1.750%	Fixed	150	150	
2016		CHF	100	07 Dec 2022	0.000%		100	100	
2016		CHF	200	05 Dec 2031	0.625%		200	200	
2017		EUR	100	20 Dec 2022		Floating	108	112	
2017	Private placements	EUR	200	20 Dec 2024	1.331%	Fixed	217	225	
		CHF	150	09 Apr 2020		Floating	150	151	
2010		CHF	200	09 Apr 2025	0.375%		200	200	
2018	Public bonds	EUR	500	17 Sep 2025	1.125%	Fixed	540	559	
		EUR	800	17 Sep 2030	2.000%		864	896	
2018	Group bank credit	EUR	150	26 Jun 2022		Floating		169	
2019	facility	CHF	600	26 Jun 2023		Floating	600		
Total debt as a	t 31 December						3,378	3,010	

As at 31 December 2019, short term debt include an overdraft of CHF 40 million related to the cash pooling agreements with a Group company. In 2018 an amount of CHF 133 million related to the cash pooling agreements was included in cash and cash equivalents.

6. Indirect Taxes

The company is part of a Group for VAT purposes with two other affiliates of the Group in Switzerland. The company is jointly and severally liable towards the tax authorities for current and future VAT payables of the VAT Group to which it belongs.

7. Equity

As at 31 December 2019 the share capital amounts to CHF 92,335,860, divided into 9,233,586 fully paid-up registered shares, with a nominal value of CHF 10.00 each. Every share gives the right to one vote.

The Board of Directors has at its disposal conditional capital of a maximum aggregate amount of CHF 7,481,980 that may be issued through a maximum of 748,198 registered shares, of which a maximum of CHF 1,618,200 can be used for executive share option plans.

At the Annual General Meeting held on 28 March 2019 the distribution of an ordinary dividend of CHF 60.00 per share (2018: CHF 58.00 per share) was approved. The dividend payment has been made out of available retained earnings.

The movements in equity are as follows:

		Chattan	Additional) (alivertanic	Available		
2019	Share	Statutory retained	paid-in	Voluntary retained	retained		
in millions of Swiss francs	Capital	earnings	capital	earnings		Own shares	Total
Balance as at 1 January	92	18	3	1,542	630	(22)	2,263
Registered shares							
Issuance of shares							
Movement of shares						(9)	(9)
Appropriation of available earnings							
Distribution to the shareholders paid relating to 2018					(552)		(552)
Net profit for the year					585		585
Balance as at 31 December	92	18	3	1,542	663	(31)	2,287
		Statutory	Additional	Voluntary	Available		
2018 in millions of Swiss francs	Share Capital	retained earnings	paid-in capital	retained earnings	retained earnings	Own shares	Total
Balance as at 1 January	92	18	3	1,542	618	(43)	2,230
Registered shares							
Issuance of shares							
Movement of shares						21	21
Appropriation of available earnings							
Distribution to the shareholders paid relating to 2017					(534)		(534)
Net profit for the year					546		546
Balance as at 31 December	92	18	3	1,542	630	(22)	2,263

Statutory capital reserves from capital contributions – additional paid-in capital are presented separately in equity. Any payments made out of these reserves are not subject to Swiss withholding tax, nor subject to income tax on individual shareholders who are resident in Switzerland.

8. Own Shares

The movements in own shares are as follows:

		Price	Total in		
2019	Number	High	Average	Low	millions of Swiss francs
Balance as at 1 January	11,906				22
Purchases at cost	26,000	2,154.0	1,968.3	1,800.0	51
Sales and transfers at cost	(22,365)	1,857.9	1,857.9	1,857.9	(42)
Balance as at 31 December	15,541				31

		Price	Total in		
2018	Number	High	Average	Low	millions of Swiss francs
Balance as at 1 January	23,838				43
Purchases at cost	12,312	1,959.0	1,909.0	1,791.0	24
Sales and transfers at cost	(24,244)	1,843.5	1,843.5	1,843.5	(45)
Balance as at 31 December	11,906				22

As at 31 December 2019 and 2018, there were no other companies controlled by Givaudan SA that held Givaudan SA shares.

As at 31 December 2019, William H. Gates III (13.86%), BlackRock Inc. (5.06%), MFS Investment Management (5.04%), Nortrust Nominees Ltd (nominee; 15.07%), Chase Nominees Ltd (nominee; 7.21%) and Banque Pictet & Cie SA (nominee; 4.45%) were the only shareholders holding more than 3% of total voting rights.

9. Board of Directors and Executive Committee Compensation

Information required by Swiss law, as per art. 663b bis CO, on the Board of Directors and Executive Committee compensation are disclosed in the Givaudan consolidated financial statements, Note 32.

10. Other Information

In November 2019 the Group reached an agreement to acquire Ungerer & Company which will strengthen the Group's specialty ingredient capabilities and leadership in the fast growing local and regional customer segment. Headquartered in New Jersey, USA, Ungerer is a leading independent company in the flavour and fragrance specialty ingredients business, most notably in essential oils, which provides a rich palette of predominantly natural ingredients for flavour and fragrance creation, as well as for end customers of such specialties. Founded more than 125 years ago, Ungerer has developed a strong market position in all segments and a high quality reputation with its customer base. With a presence in more than 60 countries, a total of eight manufacturing facilities and six R&D centres, Ungerer's capabilities and its 650 employees will further extend Givaudan's market leadership in its core flavour and fragrance activities. The closing of the acquisition is expected to take place in 2020. These negotiations have therefore no impact on the 2019 financial statements.

As part of the Group's 2020 strategy to expand the capabilities of its Active Beauty business, Givaudan reached an agreement to acquire the cosmetics business of Indena. Headquartered in Milan, Italy, Indena is a world leading company dedicated to the identification, development and production of high quality active ingredients derived from plants, for use in the pharmaceutical, health-food and personal care industries. With almost a century of botanical experience, Indena has developed an extensive breadth of expertise in this field, while ensuring bio-diversity and protecting the ecosystem from uncontrolled harvesting. The closing of the acquisition is expected to take place in 2020. These negotiations have therefore no impact on the 2019 financial statements.

Appropriation of available earnings and distribution from the statutory capital reserves from contributions – additional paid-in capital of Givaudan SA

Proposal of the Board of Directors to the General Meeting of Shareholders

Available earnings

Amount to be carried forward	89,838,060	77,650,373
Distribution not paid on Treasury shares held by the Group		1,554,360
Total appropriation of available earnings	572,482,332	554,015,160
2019 distribution proposal of CHF 62.00 gross per share	572,482,332	
2018 distribution proposal of CHF 60.00 gross per share		554,015,160
Total available earnings	662,320,392	630,111,173
Balance brought forward from previous year	77,650,373	84,113,920
Net income for the year	584,670,019	545,997,253
in Swiss francs	2019	2018

Statutory capital reserves from capital contributions - additional paid-in capital

in Swiss francs	2019	2018
Balance brought forward from previous year	3,322,955	3,322,955
Total additional paid-in capital	3,322,955	3,322,955
Amount to be carried forward	3,322,955	3,322,955

Deloitte.

Deloitte SA Rue du Pré-de-la-Bichette 1 1202 Geneva Switzerland

Phone: +41 (0)58 279 8000 Fax: +41 (0)58 279 8800 www.deloitte.ch

Statutory Auditor's Report

To the General Meeting of GIVAUDAN SA, Vernier

Report on the Audit of the Financial Statements

Opinion

We have audited the financial statements of Givaudan SA, which comprise the income statement, the statement of financial position for the year ended 31 December 2019, and notes, including a summary of significant accounting policies.

In our opinion, the accompanying financial statements as at 31 December 2019, presented on pages 101 to 108, comply with Swiss law and the company's articles of incorporation.

Basis for Opinion

We conducted our audit in accordance with Swiss law and Swiss Auditing Standards. Our responsibilities under those provisions and standards are further described in the Auditor's Responsibilities for the Audit of the Financial Statements section of our report. We are independent of the entity in accordance with the provisions of Swiss law and the requirements of the Swiss audit profession and we have fulfilled our other ethical responsibilities in accordance with these requirements.

We believe that the audit evidence we have obtained is sufficient and appropriate to provide a basis for our opinion.

Report on Key Audit Matters based on the circular 1/2015 of the Federal Audit Oversight Authority

Key audit matters are those matters that, in our professional judgement, were of most significance in our audit of the financial statements of the current period. These matters were addressed in the context of our audit of the financial statements as a whole, and in forming our opinion thereon, and we do not provide a separate opinion on these matters.

Deloitte.

Valuation of Investments in Group companies

Key audit matter	How the scope of our audit responded to the Key Audit Matter
As described in Note 3 to the financial statements, the Company holds investments in Givaudan Group companies with a carrying value of CHF 5,253 million as of 31 December 2019, representing 87% of total assets.	We evaluated management's implementation of accounting policies and controls regarding the valuation of investments in Group companies.
In accordance with Article 960 CO, each investment held is valued individually and reviewed annually for impairment indicators. Each investment showing another than temporary impairment indicator	We evaluated the design and implementation of controls around the valuation of investments to determine whether appropriate controls are in place.
must be tested for impairment and an impairment would need to be recorded if the recoverable amount is lower than the carrying amount.	We challenged the assessment of the existence of impairment indicators done by the Company.
The impairment test performed by Givaudan management is subject to judgement around the valuation method, key assumptions used and the susceptibility to the expected future market developments that could affect the profitability and positive cash flows of these entities.	We tested the valuations by critically assessing the methodology applied and the reasonableness of the underlying assumptions and judgements. We assessed the impairment testing models and calculations by:
Accordingly, for the purposes of our audit, we identified judgement and estimates applied by management on the valuation of these investments as representing a key audit matter.	 checking the arithmetical accuracy of the impairment models and the extraction of inputs from source documents; and
investments as representing a key audit matter.	 challenging the significant inputs and assumptions used in impairment testing for investments in Givaudan Group companies, such as the ability of the Group companies to generate positive cash flows in the future.
	We validated the appropriateness and completeness of the related disclosures in Note 3 to the financial statements.
	Based on the procedures performed, we consider judgement and estimates applied by management on the valuation of investments in Group companies to be reasonable.

Deloitte.

Responsibility of the Board of Directors for the Financial Statements

The Board of Directors is responsible for the preparation of the financial statements in accordance with the provisions of Swiss law and the company's articles of incorporation, and for such internal control as the Board of Directors determines is necessary to enable the preparation of financial statements that are free from material misstatement, whether due to fraud or error.

In preparing the financial statements, the Board of Directors is responsible for assessing the entity's ability to continue as a going concern, disclosing, as applicable, matters related to going concern and using the going concern basis of accounting unless the Board of Directors either intends to liquidate the entity or to cease operations, or has no realistic alternative but to do so.

Auditor's Responsibilities for the Audit of the Financial Statements

Our objectives are to obtain reasonable assurance about whether the financial statements as a whole are free from material misstatement, whether due to fraud or error, and to issue an auditor's report that includes our opinion. Reasonable assurance is a high level of assurance, but is not a guarantee that an audit conducted in accordance with Swiss law and Swiss Auditing Standards will always detect a material misstatement when it exists. Misstatements can arise from fraud or error and are considered material if, individually or in the aggregate, they could reasonably be expected to influence the economic decisions of users taken on the basis of these financial statements.

A further description of our responsibilities for the audit of the financial statements is located at the website of EXPERTsuisse: http://expertsuisse.ch/en/audit-report-for-public-companies. This description forms part of our auditor's report.

Report on Other Legal and Regulatory Requirements

In accordance with article 728a paragraph 1 item 3 CO and Swiss Auditing Standard 890, we confirm that an internal control system exists, which has been designed for the preparation of financial statements according to the instructions of the Board of Directors.

We further confirm that the proposed appropriation of available earnings complies with Swiss law and the company's articles of incorporation. We recommend that the financial statements submitted to you be approved.

Deloitte SA

Karine Szegedi Pingoud Licensed Audit Expert Auditor in Charge


Geneva 22 January 2020

Self

Laetitia Cejudo Petit Licensed Audit Expert

Half Year Report 2020

2020 Half Year Report 2020 guidance confirmed





Givaudan

engage your senses



Creating for happier, healthier lives, with love for nature. Let's imagine together.

Givaudan is committed to driving responsible, longterm growth while leading the way to improve happiness and health for people and nature.

With a heritage stretching back over 250 years, we have a long history of innovating scents and tastes, and are proud to be the industry leader, with approximately 25% of market share of the fragrance and flavour industry.

Together with our customers in the food, beverage, consumer goods and fragrance and cosmetics industries, we create products that delight consumers the world over. With a passion to understand consumer preferences and a relentless drive to innovate, we are at the forefront of creating scents and tastes that touch consumers' emotions.

Table of contents

- **03** At a glance
- 05 Business performance07 Fragrance Division
- **08** Flavour Division
- **09** Half Year Financial Report

At a glance First half of 2020

Key Figures

For the six months ended 30 June, in millions of Swiss francs, except for earnings per share data	2020	2019	Percentage change
Group sales	3,221	3,094	4.1%
Fragrance sales	1,456	1,361	7.0%
Flavour sales	1,765	1,733	1.9%
Like-for-like sales growth	4.0%	6.3%	
Gross profit	1,359	1,274	6.7%
as % of sales	42.2%	41.2%	
EBITDA ª	734	660	11.3%
as % of sales	22.8%	21.3%	
Operating income	532	491	8.4%
as % of sales	16.5%	15.9%	
Income attributable to equity holders of the parent	413	380	8.8%
as % of sales	12.8%	12.3%	
Operating cash flow	359	271	32.5%
as % of sales	11.1%	8.8%	
Free cash flow ^b	178	148	20.3%
as % of sales	5.5%	4.8%	
Earnings per share – basic (CHF)	44.81	41.24	8.7%

a) EBITDA defined as Earnings before interest (and other financial income (expense), net), Tax, Depreciation and Amortisation, corresponds to operating income before depreciation, amortisation and impairment of long-lived assets.

b) Free Cash Flow refers to operating cash flow after net investments, interest paid and lease payments.

Sales performance from January to June

in millions of Swiss francs	2019 Sales as reported	like-for-like development	2020 Sales like-for-like	Change % on like-for-like basis	Acquisition impact (net)	Currency effects	2020 Sales as reported	Change % in Swiss francs
Group	3,094	125	3,219	4.0%	194	(192)	3,221	4.1%
- Fragrance	1,361	62	1,423	4.5%	127	(94)	1,456	7.0%
- Flavour	1,733	63	1,796	3.6%	67	(98)	1,765	1.9%

Sales evolution by market - January to June

in millions of Swiss francs	2019 Sales as reported	like-for-like development	2020 Sales like-for-like	Change % on like-for-like basis	Acquisition impact (net)	Currency effects	2020 Sales as reported	Change % in Swiss francs
Mature markets	1,802	9	1,811	0.5%	128	(71)	1,868	3.4%
High growth markets	1,292	116	1,408	9.0%	66	(121)	1,353	5.1%

Note: Like-for-like (LFL) is defined as: (a) sales calculated using the invoicing exchange rates of the prior year, (b) excluding sales of businesses acquired from the acquisition date until the period end date, up to 12 months from the acquisition date, and (c) excluding sales of the businesses disposed of from the disposal date until the period end date of the comparable prior period.

At a glance

"Our strong performance in the first half of 2020 demonstrates our market leadership and the important role that we play in sustaining the global supply chain in food and beverage as well as in household, health and personal care products," said CEO Gilles Andrier. "I am very proud of the entire Givaudan organisation for their dedication during this challenging period and for enabling us to continue to support our customers to keep critical products available to consumers throughout the COVID-19 crisis."

Performance summary

- Strong financial performance in a very challenging environment related to COVID-19 pandemic
- Global Manufacturing and supply chain sustained with minimal disruption
- Both divisions and all geographical regions contributed to the good growth
- Strong sales growth in those product categories which were not impacted by the COVID-19 pandemic
- Strategic focus areas and acquired companies continuing to contribute positively

$\frac{1}{2}$

- Building on our capabilities
- Strengthening our speciality ingredient capabilities and our leadership in the fast growing local and regional customer segment with the acquisition of Ungerer
- The announcement to acquire Alderys is part of our long-term strategy to expand our capabilities in bio-engineering technologies
- The acquisition of the cosmetic ingredients business of Indena further enables sustainable value creation and strengthens our global Active Beauty capabilities in botanical active cosmetic ingredients
- Partnership with start-up company Kaffe Bueno brings innovative facial skin care benefits to consumers through the launch of Koffee'Up ™, a scientifically proven premium coffee oil crafted using upcycling techniques



Looking towards the future

- Delivery of 2020 guidance is fully on track
- Continued integration of acquired companies on to our operating platforms
- GBS almost fully implemented across the Company: GBS delivery centres working effectively within the broader Givaudan organisation
- Finalising our strategic roadmap for 2021-2025 in line with the Company's purpose

Business performance Strong financial performance

Business performance

Givaudan Group sales for the first six months of the year were CHF 3,221 million, an increase of 4.0% on a like-for-like basis and 4.1% in Swiss francs.

Fragrance Division sales were CHF 1,456 million, an increase of 4.5% on a like-for-like basis and 7.0% in Swiss francs.

Flavour Division sales were CHF 1,765 million, an increase of 3.6% on a like-for-like basis and 1.9% in Swiss francs.

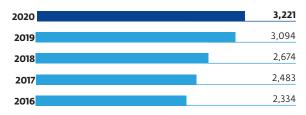
As the COVID-19 pandemic continues to have an impact on a global level, Givaudan sustained strong business momentum whilst maintaining its operations and global supply chain with minimal disruption. The good growth was achieved across most product segments and geographies, with particularly strong performance in household, health and personal care segments within the Fragrance division, as well as in packaged foods, savoury, snacks and nutraceuticals in the Flavour division. In the product segments most affected by the COVID-19 pandemic. namely Fine Fragrance and to a lesser extent Active Beauty in the Fragrance division and Foodservice in the Flavour division, the Group experienced a significant reduction in business activity in the months from March through June, as the restrictions related to the COVID-19 pandemic restricted retail and travel retail activity as well as out-of-home food consumption.

In the continuing challenging environment related to the COVID-19 crisis and in line with the Company's purpose, Givaudan is strongly focused on:

- **Protecting and supporting its employees**. Be it those on site or those who are still working from home;
- Meeting the demands of its customers. Particularly for those products which support consumers throughout the pandemic around the world;
- Taking care of the communities in which it operates. In the early stages of the COVID-19 pandemic, the Company established the Givaudan COVID-19 Communities Fund to enable Givaudan sites to support local communities that are being affected around the world. Givaudan committed to donate at least CHF 1 million to this fund and to date, over 120 initiatives across 40 countries have been launched.

Group sales

in millions of Swiss francs



Gross profit

The gross profit increased by 6.7% from CHF 1,274 million in 2019 to CHF 1,359 million in 2020. Due to continued productivity gains and cost discipline, the gross margin increased to 42.2% in 2020 compared to 41.2% in 2019.

Earnings Before Interest, Tax, Depreciation and Amortisation (EBITDA)

The EBITDA increased by 11.3% to CHF 734 million from CHF 660 million for the same period in 2019, whilst the EBITDA margin was 22.8% in 2020 compared to 21.3% in 2019. On a comparable basis, the EBITDA margin was 23.7% in 2020 compared to 22.3% in 2019.

In 2020, the Group incurred costs of CHF 4 million in relation to the implementation of the Givaudan Business Solutions organisation, compared with CHF 19 million in 2019.

Group EBITDA

in millions of Swiss francs



Operating income

The operating income increased to CHF 532 million, compared to CHF 491 million in 2019. When measured in local currency terms, the operating income increased by 18.9%. The operating margin increased to 16.5% in 2020 from 15.9% in 2019.

Group operating income

in millions of Swiss francs



Financial performance

Financing costs were CHF 39 million in the first half of 2020, versus CHF 36 million for the same period in 2019, largely related to the increase in net debt of the Group in connection with the recent acquisitions. Other financial expense, net of income, was CHF 13 million in 2020 versus CHF 18 million in 2019.

The interim period income tax expense as a percentage of income before taxes was 14% in 2020, compared with 13% for the same period in 2019.

Net income

The net income for the first six months of 2020 was CHF 413 million compared to CHF 380 million in 2019, an increase of 8.8%, resulting in a net profit margin of 12.8% versus 12.3% in 2019. Basic earnings per share were CHF 44.81 versus CHF 41.24 for the same period in 2019.

Cash flow

Givaudan delivered an operating cash flow of CHF 359 million for the first six months of 2020, compared to CHF 271 million in 2019.

Net Working capital was 27.9% of sales compared to 27.3% in 2019, with temporarily higher accounts receivable and inventory levels related to the COVID-19 pandemic.

Total net investments in property, plant and equipment were CHF 122 million, compared to CHF 77 million in 2019, as the Group continues to invest in expanding its capabilities in high growth markets. As a reminder, in 2018 the Group completed an agreement to sell and leaseback the Zurich Innovation Centre (ZIC) for a total consideration of CHF 173 million, of which CHF 60 million was received in the first six months of 2019.

Intangible asset additions were CHF 17 million in 2020, compared to CHF 17 million in 2019, as the Company continues to invest in its IT platform capabilities.

Total net investments in tangible and intangible assets were 4.3% of sales, compared to 3.0% in 2019. Excluding the impact of the ZIC transaction, total net investments in tangible and intangible assets in 2019 would have been 4.6% of sales.

Operating cash flow after net investments was CHF 220 million versus CHF 177 million recorded in 2019, an increase of 24.3%. Free cash flow was CHF 178 million in the first half of 2020, versus CHF 148 million for the comparable period in 2019, an increase of 20.3%. As a percentage of sales, free cash flow in the first six months of 2020 was 5.5%, compared to 4.8% in 2019.

Financial position

Givaudan's financial position remained solid at the end of June 2020. Net debt at June 2020 was CHF 4,631 million, up from CHF 3,679 million at December 2019, with the increase driven by the acquisition of Ungerer in the first quarter of 2020. The leverage ratio was 56% compared to 47% at the end of 2019.

2020 guidance: Responsible growth. Shared success

The Company's 2020 ambition is to create further value through profitable, responsible growth. Building on the first four years of this strategic cycle, Givaudan's 2020 ambition is defined around the three strategic pillars of 'Growing with our customers', 'Delivering with excellence' and 'Partnering for shared success'.

As part of the Company's 2020 strategy, Givaudan also seeks to create value through targeted acquisitions, which complement existing capabilities in providing winning solutions for its customers. Since 2014, Givaudan has announced sixteen acquisitions, which are fully in line with the growth pillars within the Company's 2020 strategy.

Ambitious financial targets are a fundamental part of Givaudan's strategy. We aim to outpace the market with 4-5% sales growth and a free cash flow of 12-17% of sales, both measured as an average over the five-year period of our strategy cycle. It is Givaudan's intention to maintain its current dividend practice as part of this ambition.

Givaudan's purpose

The Company's purpose, 'Creating for happier, healthier lives with love for nature. Let's imagine together', is at the heart of its strategy. Under the purpose, Givaudan has defined bold and ambitious goals in four domains, namely creations, nature, people and communities. These ambitions include doubling its business through creations that contribute to happier, healthier lives by 2030, becoming climate positive before 2050, becoming a leading employer for inclusion before 2025 and sourcing all materials and services in a way that protects the environment and people by 2030.

Note: Definitions and further information and reconciliations of the Group's Alternative Performance Measures can be found in the Appendix 'Alternative Performance Measures' pages 24-25.

Fragrance Division

Fragrance sales

Fragrance Division sales were CHF 1,456 million, an increase of 4.5% on a like-for-like basis and an increase of 7.0% in Swiss francs over 2019. Sales growth was driven by the particularly strong volume growth of the consumer products business unit, despite the impact on Fine Fragrances related to the COVID-19 pandemic.

Total sales for Fragrance Compounds (Fine Fragrances and Consumer Products combined) increased by 5.3% on a like-for-like basis. In Swiss francs, sales of compounds increased to CHF 1,252 million from CHF 1,171 million in 2019.

Fine Fragrance sales decreased by 16.4% on a like-for-like basis driven by a significant reduction of activity in retail stores and travel retail related to COVID-19. After a strong start to the year, driven by new wins and existing products, the months of March through June experienced a strong reduction in demand as the COVID-19 pandemic severely restricted traditional retail channels in the major Fine Fragrance markets.

Consumer Products sales increased by 11.8% on a like-for-like basis, against 8.7% for the same period in 2019, with strong demand for household, health and personal care products related to COVID-19. The excellent growth was delivered in both high growth and mature markets and was spread across all customer groups and regions.

Sales of Fragrance Ingredients and Active Beauty were almost flat with a reported reduction of 0.1% on a like-for-like basis, against a strong comparable growth of 8.2% in 2019.

The EBITDA of the Fragrance Division increased to CHF 333 million in 2020 compared to CHF 270 million for the first six months of 2019. The increase was mainly driven by higher sales, the contribution of the recent acquisitions and the result of the actions taken to contain operating expenses. The EBITDA margin increased to 22.9% in 2020 from 19.8% in 2019. On a comparable basis the EBITDA margin of the Fragrance Division was 23.4% in 2020 compared to 21.3% in 2019.

In the first six months of 2020 the division incurred costs associated with the GBS project of CHF 4 million, compared to CHF 19 million in 2019.

The operating income increased by 23.8% to CHF 264 million in 2020, versus CHF 213 million for the same period in 2019. The operating margin increased to 18.2% in 2020 from 15.7% in 2019.

Fine Fragrances

Fine fragrance sales decreased by 16.4% on a like-for-like basis against a strong comparable of 8.5% growth in 2019. These results were impacted by the COVID-19 outbreak driving high

Fragrance Division sales

in millions of Swiss francs



levels of business erosion across all customer groups and regions due to the restricted activities in retail and travel retail channels.

On a regional basis, sales performance in Western Europe was negatively impacted by the overall slowdown in demand from customers, while sustained levels of new business wins in North America were offset by established volume decline. In the high-growth markets, double-digit sales growth in Latin America was offset by weaker performance in Asia and the Middle East.

Consumer Products

Consumer Products sales increased by 11.8% on a like-for-like basis with excellent growth across all customer groups and geographies, supported by increased consumption of household, health and personal care products related to COVID-19.

On a regional basis, Latin America reported double-digit growth across all customer groups and most sub-regions. Asia recorded good growth led by strong double-digit growth with local and regional customers. Europe, Africa and the Middle East delivered double-digit sales increase across all product segments led by local and regional customers, as well as strong double-digit growth in the African and Middle East sub-region. North America posted double-digit growth spread across all products segments with strong performance of international customers.

On a product segment basis, sales growth was led by doubledigit growth in Home Care and Fabric Care, followed by solid performance in Personal Care.

Fragrance Ingredients and Active Beauty

Sales of Fragrance Ingredients and Active Beauty were almost flat with a reported decline of 0.1% on a like-for-like basis, against a strong comparable growth of 8.2% in 2019. Active Beauty performed relatively well in difficult market conditions related to COVID-19, with a minimal sales reduction thanks to its well balanced portfolio of products and customers. Fragrance Ingredients experienced a moderate single digit growth driven by Local & Regional customers.

Flavour Division

Flavour sales

Flavour Division sales were CHF 1,765 million, an increase of 3.6% on a like-for-like basis and 1.9% in Swiss francs.

The sales performance was driven by both new wins and existing products with strong business momentum across all regions coming from both Global and Local and Regional customers. The key strategic focus areas of the 2020 strategy, namely Health and Well-Being and Naturals grew at doubledigit and single-digit levels respectively.

Linked to the COVID-19 pandemic, the Flavour divisions experienced a shift in demand from Foodservice and alcoholic beverages into established products in categories such as Juice Based Beverages, Culinary Solutions, Nutritional Bars, Savoury and Snacks.

From a segment perspective Dairy, Sweet Goods, Savoury and Snacks were the main contributors to the division growth.

The EBITDA increased to CHF 401 million from CHF 390 million in 2019, an increase of 2.8%, with continuing productivity gains and cost discipline contributing to the increase. The EBITDA margin was 22.7% in 2020, up from 22.5% in 2019. On a comparable basis the EBITDA margin of the Flavour Division was 23.8% in 2020 compared to 23.1% in 2019.

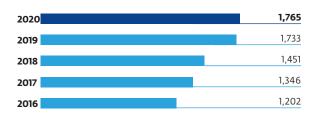
The operating income decreased to CHF 268 million in 2020 from CHF 278 million in 2019, a decrease of 3.5%. The operating margin was 15.2% in 2020 compared to 16.0% in 2019.

Asia Pacific

Sales in Asia Pacific grew by 2.4% on a like-for-like basis, against a comparable growth of 6.2% in 2019. The highgrowth markets of Thailand and China delivered strong double-digit performance, whilst India, Indonesia and Malaysia were heavily impacted by the COVID-19 crisis. In the mature markets, growth was driven by Japan, Korea and Singapore.

From a customer perspective in Asia Pacific, there was a shift towards Global and International customers, which were less impacted by the COVID-19 crisis compared to Local and Regional customers. From a segment perspective, Savoury, Snacks and Sweet Goods contributed significantly to the growth.

Flavour Division sales in millions of Swiss francs



Europe, Africa and Middle East

Sales in Europe, Africa and the Middle East increased by 3.4% on a like-for-like basis. In the high-growth markets of Africa and the Middle East, double-digit growth was achieved in Algeria, Egypt and Cameroon followed by the Middle East with good single-digit growth. Growth in Central and Eastern Europe was led by Russia and Turkey. In the mature markets of Western Europe, we saw very good momentum driven by France, the Netherlands, Belgium and Sweden.

The growth was driven by the Dairy, Savoury and Snacks segments.

North America

On a like-for-like basis, sales in North America increased by 2.8% driven by the good performance of global and local and regional Customers. From a segment perspective good growth was achieved in Beverages, Snacks and Sweet Goods.

Latin America

Sales in Latin America increased by 10.6% on a like-for-like basis, against a strong comparable of 22.8% growth in 2019. The strong growth was achieved across all markets and in the segments of Dairy, Beverage, Savoury and Sweet Goods.



2020 Half Year Financial Report

Table of contents:

- **10** Interim condensed consolidated financial statements
- **15** Notes to the interim condensed consolidated financial statements

Interim condensed consolidated financial statements (unaudited)

Condensed consolidated income statement

For the six months ended 30 June

in millions of Swiss francs, except for earnings per share data	Note	2020	2019
Sales	6	3,221	3,094
Cost of sales		(1,862)	(1,820)
Gross profit		1,359	1,274
as % of sales		42.2%	41.2%
Selling, marketing and distribution expenses		(412)	(373)
Research and product development expenses		(261)	(259)
Administration expenses		(104)	(109)
Share of results of joint ventures and associates		3	3
Other operating income		11	11
Other operating expense	7	(64)	(56)
Operating income		532	491
as % of sales		16.5%	15.9%
Financing costs	8	(39)	(36)
Other financial income (expense), net	9	(13)	(18)
Income before taxes		480	437
Income taxes		(67)	(57)
Income for the period		413	380
Attribution			
Income attributable to non-controlling interests		-	-
Income attributable to equity holders of the parent		413	380
as % of sales		12.8%	12.3%
Earnings per share – basic (CHF)	10	44.81	41.24
Earnings per share – diluted (CHF)	10	44.48	40.94

The notes on pages 15 to 23 form an integral part of these interim condensed financial statements (unaudited).

Condensed consolidated statement of comprehensive income

For the six months ended 30 June

in millions of Swiss francs	2020	2019
Income for the period	413	380
Items that may be reclassified to the income statement		
Cash flow hedges		
Movement in fair value, net	(58)	(49)
Gains (losses) removed from equity and recognised in the consolidated income statement	3	3
Movement on income tax	7	4
Exchange differences arising on translation of foreign operations		
Movement in fair value arising on hedging instruments of the net assets in foreign operations	46	22
Currency translation differences	(340)	(46)
Movement on income tax	(2)	(4)
Items that will not be reclassified to the income statement		
Defined benefit pension plans		
Remeasurement gains (losses) of post-employment benefit obligations	39	(87)
Movement on income tax	(2)	(1)
Other comprehensive income for the period	(307)	(158)
Total comprehensive income for the period	106	222
Attribution		
Total comprehensive income attributable to non-controlling interests	-	-
Total comprehensive income attributable to equity holders of the parent	106	222

The notes on pages 15 to 23 form an integral part of these interim condensed financial statements (unaudited).

Condensed consolidated statement of financial position

At period ended

in millions of Swiss francs	Note	30 June 2020	31 December 2019
Cash and cash equivalents		432	452
Derivative financial instruments	4	32	24
Financial assets at fair value through income statement	4	4	4
Accounts receivable - trade		1,472	1,365
Inventories		1,336	1,149
Current tax assets		52	50
Prepayments		49	35
Other current assets		135	163
Current assets		3,512	3,242
Derivative financial instruments	4	-	1
Property, plant and equipment		2,229	2,326
Intangible assets		4,644	4,286
Deferred tax assets		221	211
Post-employment benefit plan assets		15	32
Financial assets at fair value through income statement	4	173	177
Interests in joint ventures and investments in associates		36	34
Other long-term assets		85	87
Non-current assets		7,403	7,154
Total assets		10,915	10,396
Short-term debt	11	846	335
Derivative financial instruments	4	28	29
Accounts payable - trade and others		856	833
Accrued payroll and payroll taxes		156	189
Current tax liabilities		140	111
Financial liability - own equity instruments		133	108
Provisions		17	18
Other current liabilities		206	207
Current liabilities		2,382	1,830
Derivative financial instruments	4	130	79
Long-term debt	11	4,217	3,796
Provisions		75	69
Post-employment benefit plan liabilities		548	601
Deferred tax liabilities		329	280
Other non-current liabilities		71	82
Non-current liabilities		5,370	4,907
Total liabilities		7,752	6,737
Share capital	12	92	92
Retained earnings and reserves	12	5,803	5,961
Own equity instruments	13	(198)	(168)
Other components of equity		(2,552)	(2,245)
Equity attributable to equity holders of the parent		3,145	3,640
Non-controlling interests		18	19
Total equity		3,163	3,659
Total liabilities and equity		10,915	10,396

The notes on pages 15 to 23 form an integral part of these interim condensed financial statements (unaudited).

Condensed consolidated statement of changes in equity

For the six months ended 30 June

2020 in millions of Swiss francs		Retained earnings and reserves	Own equity instruments	Cash flow hedges	Currency translation differences	Remeasure- ment of post employment benefit obligations	to equity holders of the parents	Non- controlling interests	Total equity
Balance as at 1 January	92	5,961	(168)	(107)	(1,613)	(525)	3,640	19	3,659
Income for the period		413					413	-	413
Other comprehensive income for the period				(48)	(296)	37	(307)		(307)
Total comprehensive income for the period		413		(48)	(296)	37	106	-	106
Dividends paid		(571)					(571)		(571)
Movement on own equity instruments, net			(30)				(30)		(30)
Non-controlling interests								(1)	(1)
Net change in other equity items		(571)	(30)				(601)	(1)	(602)
Balance as at 30 June	92	5,803	(198)	(155)	(1,909)	(488)	3,145	18	3,163
2019 in millions of Swiss francs	Share Capital	Retained earnings and reserves	Own equity instruments	Cash flow hedges	Currency translation differences	Remeasure- ment of post employment benefit obligations	Equity attributable to equity holders of the parents	Non- controlling interests	Total equity
Balance as at 1 January	92	5,811	(142)	(61)	(1,559)	(431)	3,710	22	3,732
Income for the period		380					380	-	380
Other comprehensive income for the period				(42)	(28)	(88)	(158)		(158)
Total comprehensive income for the period		380		(42)	(28)	(88)	222	_	222
Dividends paid		(552)					(552)		(552)

Balance as at 30 June	92	5,639	(176)	(103)	(1,587)	(519)	3,346	22	3,368
Net change in other equity items		(552)	(34)				(586)		(586)
Non-controlling interests								-	-
instruments, net			(34)				(34)		(34)

The notes on pages 15 to 23 form an integral part of these interim condensed financial statements (unaudited).

Movement on own equity

Consolidated statement of cash flows

For the six months ended 30 June

in millions of Swiss francs	Note	2020	2019
Income for the period		413	380
Income tax expense		67	57
Interest expense		38	31
Non-operating income and expense		14	23
Operating income		532	491
Depreciation of property, plant and equipment	6	100	88
Amortisation of intangible assets	6	91	80
Impairment of long-lived assets	6	11	1
Other non-cash items			
- share-based payments		24	18
- pension expense		24	19
- additional and unused provisions, net		10	4
- other non-cash items		-	(18)
Adjustments for non-cash items		260	192
(Increase) decrease in inventories		(184)	(180)
(Increase) decrease in accounts receivable		(170)	(137)
(Increase) decrease in other current assets		11	(13)
Increase (decrease) in accounts payable		100	131
Increase (decrease) in other current liabilities		(80)	(72)
(Increase) decrease in working capital		(323)	(271)
Income taxes paid		(54)	(63)
Pension contributions paid		(17)	(18)
Provisions used		(9)	(9)
Purchase and sale of own equity instruments, net		(30)	(51)
Cash flows from (for) operating activities		359	271
Increase in long-term debt	11	1,260	6
(Decrease) in long-term debt	11	(781)	(170)
Increase in short-term debt	11	2,616	1,296
(Decrease) in short-term debt	11	(2,091)	(817)
Cash flows from debt, net	11	1,004	315
Interest paid		(14)	(10)
Purchase and sale of derivative financial instruments, net		(15)	(10)
Lease payments	11	(28)	(19)
Transactions of non-controlling interest	11	(1)	(19)
Other, net		(8)	
Cash flows from financial liabilities		938	284
Distribution to the shareholders paid	12	(571)	(552)
Cash flows from (for) financing activities	12	367	(352)
Acquisition of property, plant and equipment		(123)	(138)
Acquisition of intangible assets		(123)	(138)
Acquisition of subsidiaries, net of cash acquired	5	(614)	(17)
Proceeds from the disposal of property, plant and equipment	J	(014)	61
Proceeds from sales of intangible assets		2	01
Interest received		3	2
		2	3
Purchase and sale of financial assets at fair value through income statement, net Impact of financial transactions on investing, net		- 24	(17)
Other, net			
		1	(20)
Cash flows from (for) investing activities Net increase (decrease) in cash and cash equivalents		(725)	(187)
		(21)	(184)
Net effect of currency translation on cash and cash equivalents		(21)	400
Cash and cash equivalents at the beginning of the period		452	423
Cash and cash equivalents at the end of the period		432	239

The notes on pages 15 to 23 form an integral part of these interim condensed financial statements (unaudited). Givaudan – 2020 Half Year Report

Notes to the interim condensed consolidated financial statements (unaudited)

1. Group organisation

Givaudan SA and its subsidiaries (hereafter 'the Group') operate under the name Givaudan. Givaudan SA is a limited liability company incorporated and domiciled in Switzerland. The Group is headquartered in Vernier, near Geneva, Switzerland. Givaudan is a leading supplier of creative fragrance and flavour products to the consumer goods industry. It operates in over 100 countries and has subsidiaries and branches in more than 40 countries. Worldwide, it employs 15,847 people.

The Group is listed on the SIX Swiss Exchange (GIVN).

2. Basis of financial statements

These financial statements are the unaudited interim condensed consolidated financial statements (hereafter 'the interim financial statements') of the Group for the six months period ended 30 June 2020 (hereafter 'the interim period'). They have been prepared in accordance with International Accounting Standard 34 'Interim Financial Reporting'.

The interim financial statements include the operations of Givaudan SA and its controlled subsidiaries where control is defined as the power to govern the financial and operating policies of an enterprise so as to obtain benefits from its activities.

These interim financial statements should be read in conjunction with the 2019 consolidated financial statements as they provide an update of the most recent financial information available.

Taxes on income in the interim period are accrued using the tax rate that would be applicable to expected total annual earnings.

The Group operates in markets where no significant seasonal or cyclical variations in sales are experienced during the financial year. The COVID-19 pandemic has not materially affected the business activities of the Group; thus the operating results as well as the interim condensed consolidated financial statements for the six month period ended 30 June 2020 have not been materially impacted.

The 31 December 2019 statement of financial position has been derived from the audited 2019 consolidated financial statements. Givaudan SA's Board of Directors approved these interim financial statements on 17 July 2020.

3. Accounting policies

The accounting policies adopted are consistent with those of the annual financial statements for the year ended 31 December 2019, as described in the 2019 consolidated financial statements with the exception of the adoption as of 1 January 2020 of the standards and interpretation described below:

Amendments to IFRS 10 and IAS 28: Sales or Contribution of Assets between an Investor and its Associate or Joint Venture clarify that in a transaction involving an associate or joint venture the extent of gain or loss recognition depends on whether the assets sold or contributed constitute a business. The adoption of these amendments has no impact on the accounting of the joint arrangements currently held by the Group.

Definition of Material: Amendments to IAS 1 and IAS 8 align the definition used in the Conceptual Framework and the standards themselves. The clarification does not impact the current practice of the Group.

Definition of Business: Amendments to IFRS 3 narrow and clarify the definition of a business. They also permit a simplified assessment of whether an acquired set of activities and assets is a group of assets rather than a business. The amendments do not impact the current practice of the Group.

Amendments to IFRS 9, IAS 39 and IFRS 7: Interest Rate Benchmark Reform provide certain reliefs in connection with interest rate benchmark reform. The reliefs relate to hedge accounting and have the effect that IBOR reform should not generally cause hedge accounting to terminate. The amendments do not impact the current practice of the Group.

4. Financial risk management

Derivative financial instruments

The Group entered into several forward starting EUR interest rate swaps in 2020, in order to protect against future increases in the EUR interest rate, while also fixing the interest rate on future debt issuance. The transactions have the following characteristics:

Entity	lssue date	Type of instrument	Currency of instrument	Notional amount in millions	Annual fixed interest rate (payment)	Floating rate (receipt)	Starting date	Maturity date	Assigned to
			of	25 0.390% 20 Dec 22 Dec 25 0.120% 2024 2031		22 Dec 2031	Private placement of EUR 200 million, issued in Dec 2017 with a 7 year maturity		
				25	0.120%				2017 With a 7 year maturity
		Forward	50 0.499% 2025 Forward The 2025 starting 50 0.818%	17 Sep 2025	17 Sep 2032	Public bond of EUR 500 million, issued in Sep 2018 with a 7 year maturity			
Givaudan SA	starting	starting interest		25	0.818%	6 months EUR Libor			Public bond of
		rate swaps		25	0.510%	rate	17 Sep 2030	17 Sep 2040	EUR 800 million, issued in Sep 2018 with a 12 year maturity
				25	0.145%				2018 WILLI & 12 year maturity
				25	0.304%		22 Apr	22 Apr	Public bond of EUR 500 million, issued in Apr 2020 with a 12 yea
				25	0.260%		2032	2042	maturity

In addition the Group entered into cross-currency swaps with the following characteristics:

Entity	lssue date	Type of instrument	Notional amount in millions of EUR	Notional amount in millions of USD	Annual USD fixed interest rate (payment)	Annual EUR fixed interest rate (receipt)	Starting date	Maturity date	Purpose of the instrument
	8	80	87.3	2.218%					
		_	100	108.8	2.166%				Conversion of the EUR 500 million
Givaudan SA	2020	Cross-	80	86.9	2.167%	1%	22 Apr	22 Apr	public bond issued in April 2020
Givaudali SA	2020	currency swaps	80	87.0	2.166%	1/0	2020	2027	with a 7 year maturity into a USD
			90	97.9	2.133%				synthetic debt of USD 544 million
			70	76.2	2.126%				

In 2020 the Group applied hedge accounting on the net investment in foreign currency in Ungerer (Note 5) with the aim of being protected from the foreign currency risk on the translation of the investment in Ungerer (i.e. USD) into the Group's presentation currency (i.e. CHF). The combination of a Eurobond and cross-currency swap as one single item are designated as hedge instrument for an amount of USD 544 million corresponding to the foreign currency principal cash flow of the cross-currency swap. In the period ended 30 June 2020, it resulted in a gain of CHF 17 million recognised in currency translation differences in equity.

Fair value measurements recognised in the statement of financial position

Financial assets consisting of equity and debt securities of CHF 111 million (31 December 2019: CHF 112 million) were measured with Level 1 inputs whereas CHF 32 million (31 December 2019: CHF 33 million) were measured with Level 2 inputs. Corporate owned life insurance of CHF 34 million (31 December 2019: CHF 36 million) were measured with Level 2 inputs.

17 - Financial statements

Derivative assets of CHF 32 million (31 December 2019: CHF 25 million) and derivative liabilities of CHF 158 million (31 December 2019: CHF 108 million) were measured with Level 2 inputs. Derivative assets and liabilities consist of cross-currency swaps and forward foreign exchange contracts that are measured using quoted forward exchange rates and yield curves derived from quoted interest rates matching maturities of the contracts, and of interest swaps that are measured using quoted interest rates are measured interest rates matching maturities for the contracts.

There was no transfer between the level categories in the period. The Group did not carry out any transactions on Level 3 inputs during the period presented in these interim financial statements. The carrying amount of each class of financial assets and liabilities disclosed above approximates their fair value.

5. Acquisitions

Ungerer

On 20 February 2020 Givaudan acquired 100% of the share capital of Ungerer and its affiliates for a purchase price of CHF 676 million (USD 688 million). Headquartered in New Jersey, USA, Ungerer is a leading independent company in the flavour and fragrance specialty ingredients business, most notably in essential oils, which provides a rich palette of predominantly natural ingredients for flavour and fragrance creation, as well as for end customers of such specialties. Ungerer also has an impressive local and regional customer presence for both flavours and fragrances in North America. Founded more than 125 years ago, Ungerer has developed a strong market position in all segments and a high quality reputation with its customer base. With a presence in more than 60 countries, a total of eight manufacturing facilities and six R&D centres, Ungerer's capabilities and its 650 employees will further extend Givaudan's market leadership in its core flavour and fragrance activities. As from 1 February 2020 the acquisition contributed CHF 96 million of sales and a net profit of CHF 11 million to the Group's consolidated results.

The identifiable assets and liabilities of Ungerer acquired are recorded at fair value at the date of acquisition and are as follows:

in millions of Swiss francs	Fair value
Cash and Cash equivalents	94
Accounts receivable	36
Inventories	78
Other current assets	10
Property, plant and equipment	36
- Client relationships	213
- Process-oriented technology and other	73
- Name and product brands	10
- Software / ERP system	1
Total identified intangible assets	297
Accounts payable	(4)
Other payables	(67)
Provisions	(7)
Debt	(7)
Deferred tax liabilities	(63)
Net assets acquired	403
Cash consideration	676
Goodwill	273

The goodwill of CHF 273 million arising on the acquisition relates mainly to the value of the qualified workforce and expected synergies that do not meet the criteria for recognition as separable intangible assets. The goodwill is allocated partly to the flavour division and partly to the fragrance division for the amounts of CHF 191 million and CHF 82 million respectively. The total amount of goodwill that is expected to be deductible for tax purposes is nil.

The acquired receivables are fair valued at CHF 36 million. The gross contractual amounts of the receivables acquired are CHF 37 million. The best estimation at the acquisition date of the contractual cash flows not to be collected amounts to CHF 1 million.

In compliance with IFRS 3, the fair values determined are provisional and the Group has twelve months from the date of acquisition to finalise the allocation of the acquisition price.

Indena

On 29 May 2020 Givaudan acquired the cosmetics business of Indena for a purchase price of CHF 32 million (EUR 30 million). Headquartered in Milan, Italy, Indena is a world leading company dedicated to the identification, development and production of high quality active ingredients derived from plants, for use in the pharmaceutical, health-food and personal care industries. With almost a century of botanical experience, Indena has developed an extensive breadth of expertise in this field, while ensuring bio-diversity and protecting the ecosystem from uncontrolled harvesting. From 29 May 2020, the acquisition has contributed CHF 0.3 million of sales to the Group's consolidated results.

The identifiable assets and liabilities of the cosmetics business of Indena acquired are recorded at fair value at the date of acquisition and CHF 21 million goodwill has been recognised. The goodwill arising on the acquisition relates mainly to the value of the qualified workforce and expected synergies that do not meet the criteria for recognition as separable intangible assets. In compliance with IFRS 3, these values determined are provisional and the Group has twelve months from the date of acquisition to finalise the allocation of the acquisition price.

6. Segment information

Business segments

		Fragrances		Flavours		Group
For the six months ended 30 June, in millions of Swiss francs	2020	2019	2020	2019	2020	2019
Segment sales	1,456	1,361	1,765	1,737	3,221	3,098
Less inter segment sales ^a	-	-	-	(4)	-	(4)
Segment sales to third parties	1,456	1,361	1,765	1,733	3,221	3,094
EBITDA	333	270	401	390	734	660
as % of sales	22.9%	19.8%	22.7%	22.5%	22.8%	21.3%
Depreciation	(39)	(34)	(61)	(54)	(100)	(88)
Amortisation	(30)	(23)	(61)	(57)	(91)	(80)
Impairment of long-lived assets		-	(11)	(1)	(11)	(1)
Additions to Property, plant and equipment	39	61	36	211	75	272
Acquisitions of Property, plant and equipment	11	6	25		36	6
Additions to Intangible assets	10	17	11	10	21	27
Acquisitions of Intangible assets (excluding goodwill)	39	20	273		312	20
Total gross investments	99	104	345	221	444	325

a) Transfer prices for inter-divisional sales are set on an arm's length basis.

Reconciliation table to Group's operating income

		Fragrances		Flavours		Group
For the six months ended 30 June, in millions of Swiss francs	2020	2019	2020	2019	2020	2019
EBITDA	333	270	401	390	734	660
Depreciation	(39)	(34)	(61)	(54)	(100)	(88)
Amortisation	(30)	(23)	(61)	(57)	(91)	(80)
Impairment of long-lived assets	-	-	(11)	(1)	(11)	(1)
Operating income	264	213	268	278	532	491
as % of sales	18.2%	15.7%	15.2%	16.0%	16.5%	15.9%
Financing costs					(39)	(36)
Other financial income (expense), net					(13)	(18)
Income before taxes					480	437
as% of sales					14.9%	14.1%

Classification of amortisation expenses is as follows:

		Fragrances		Flavours		Group
For the six months ended 30 June, in millions of Swiss francs	2020	2019	2020	2019	2020	2019
Cost of sales	5	3	7	5	12	8
Selling, marketing and distribution expenses	16	9	18	13	34	22
Research and product development expenses	5	6	26	29	31	35
Administration expenses	1	2	6	7	7	9
Other operating expenses	3	3	4	3	7	6
Total	30	23	61	57	91	80

7. Other operating expense

For the six months ended 30 June, in millions of Swiss francs	2020	2019
Project related expenses	10	21
Amortisation of intangible assets	7	6
Impairment of long-lived assets	11	1
Loss on divestment	5	
Losses on disposal of fixed assets	1	1
Environmental provisions	1	-
Business taxes	10	10
Acquisition and integration related expenses	13	9
Other expenses	6	8
Total other operating expense	64	56

During the first half of 2020 the Group continued to review its business portfolio and divested a small part of its business, which resulted in a loss on divestment of CHF 5 million. Furthermore, as part of the manufacturing footprint optimisation program, the Group restructured some of its operations and as a consequence recorded impairment charges of CHF 11 million.

8. Financing costs

For the six months ended 30 June, in millions of Swiss francs	2020	2019
Interest expense	38	31
Net interest related to defined benefit pension plans	3	4
Derivative interest (gains) losses	(3)	-
Amortisation of debt discounts	1	1
Total financing costs	39	36

9. Other financial (income) expense, net

For the six months ended 30 June, in millions of Swiss francs	2020	2019
Fair value and realised (gains) losses from derivatives instruments, net (at fair value through income statement)	3	32
Exchange (gains) losses, net	(2)	(18)
Unrealised (gains) losses from financial instruments measured at fair value through income statement	3	(5)
Interest (income)	(2)	(2)
Capital taxes and other non-business taxes	4	4
Other (income) expense, net	7	7
Total other financial (income) expense, net	13	18

10. Earnings per share

Basic earnings per share

Basic earnings per share is calculated by dividing the net income attributable to shareholders by the weighted average number of shares outstanding:

	2020	2019
Income attributable to equity holder of the parent (in millions of Swiss francs)	413	380
Weighted average number of shares outstanding		
Ordinary shares	9,233,586	9,233,586
Treasury shares	(17,338)	(19,197)
Net weighted average number of shares outstanding	9,216,248	9,214,389
Basic earnings per share (CHF)	44.81	41.24

Diluted earnings per share

For the calculation of diluted earnings per share, the weighted average number of shares outstanding is adjusted to assume conversion of all potentially dilutive shares:

	2020	2019
Income attributable to equity holder of the parent (in millions of Swiss francs)	413	380
Weighted average number of shares outstanding for diluted earnings per share of 68,834 (2019: 67,443)	9,285,082	9,281,832
Diluted earnings per share (CHF)	44.48	40.94

11. Debt

2020 in millions of Swiss francs	Bank borrowings	Bank facility	Bank overdrafts	Public bonds	Private	Total short-term and long-term debt	Total lease liabilities	Total debt
Balance as at 1 January	68	600	2	2,453	567	3,690	441	4,131
Cash flows	736	(600)	1	907	(40)	1,004	(28)	976
Non-cash changes								
- Amortisation of debt discount				1		1	4	5
- Acquisition / Divestment	3				1	4	2	6
- Currency effects	(18)			(29)	(10)	(57)	(16)	(73)
- Lease liabilities							18	18
Balance as at 30 June	789		3	3,332	518	4,642	421	5,063
Within 1 year	703		3	100		806	40	846
Within 1 to 3 years	17			249	248	514	76	590
Within 3 to 5 years	38			350	270	658	55	713
Thereafter	31			2,633		2,664	250	2,914
Balance as at 30 June	789		3	3,332	518	4,642	421	5,063

						Total short-term		
						and		
2019	Bank	-	Bank		Private	long-term	Total lease	
in millions of Swiss francs	borrowings	Bank facility	overdrafts	Public bonds	placements	debt	liabilities	Total debt
Balance as at 1 January	11	169	3	2,505	582	3,270	260	3,530
Cash flows	31	431	(1)			461	(52)	409
Non-cash changes								
- Amortisation of debt discount				1		1	9	10
- Acquisition / Divestment	31		1			32	20	52
- Currency effects	(5)		(1)	(53)	(15)	(74)	(2)	(76)
- Lease liabilities							206	206
Balance as at 31 December	68	600	2	2,453	567	3,690	441	4,131
Within 1 year	2		2	250	39	293	42	335
Within 1 to 3 years	18			249	108	375	49	424
Within 3 to 5 years	40	600		150	362	1,152	35	1,187
Thereafter	8			1,804	58	1,870	315	2,185
Balance as at 31 December	68	600	2	2,453	567	3,690	441	4,131

	Issue	Τγρε	Currency of	Principal amount in		Interest	Type of	30 June 2020	31 Dec 2019		
Issuer	date	ofdebt	principal	millions	Redeemable	rate	interest	in millions of	Swiss francs		
Givaudan SA	2011	Public bonds	CHF	150	07 Dec 2021	2.125%		149	149		
		Duiveta	USD	40	06 Feb 2020	2.740%		reimbursed	39		
Givaudan United States, Inc.	2012	Private placements ^a	USD	150	06 Feb 2023	3.300%		142	145		
states, me.		placements	USD	60	06 Feb 2025	3.450%	Fixed	57	58		
	2014		CHF	100	18 Sep 2020	1.000%		100	100		
	2014	Public bonds	CHF	150	19 Mar 2024	1.750%		150	150		
	2016	Fublic Donus	CHF	100	07 Dec 2022	0.000%		100	100		
	2010		CHF	200	05 Dec 2031	0.625%		200	200		
	2017	Private	EUR	100	20 Dec 2022		Floating	106	108		
	2017	placements	EUR	200	20 Dec 2024	1.331%	Fixed	213	217		
			CHF	150	09 Apr 2020		Floating	reimbursed	150		
Givaudan SA	2018	Public bonds	CHF	200	09 Apr 2025	0.375%	Fixed	200	200		
	2010	1 ublic bolids	EUR	500	17 Sep 2025	1.125%		FIXEU	Fixed	529	540
			EUR	800	17 Sep 2030	2.000%		847	864		
	2019	Group bank credit facility	CHF	600	26 Jun 2023		Floating	reimbursed	600		
			CHF	210							
	2020	Other local borrowings	EUR	150	Various maturities		Floating	701			
		Donowings	USD	350	maturities						
Givaudan Finance	2020	Public bond		500	22 Apr 2027	1.000%	E ¹	528			
Europe BV	2020	Public Dona	EUR	500	22 Apr 2032	1.625%	Fixed	529			
			EUR	7		1.180%	Fixed	6	8		
Other entities	2019	Other local borrowings	CNY	426 (2019) 609 (2020)	Various maturities		Floating	82	59		
			other					3	3		
Total short-term a	nd long-	term debt ^b						4,642	3,690		

Details of the Group's various debt transactions are as follows:

a) There are various covenants contained in these transactions covering conditions on net worth, indebtedness and EBITDA ratio to net interest expense of Givaudan United

States, Inc. The company is and has been in full compliance with the covenants set.

b) The fair value of the short-term and long-term debt exceeds its carrying value by approximately 5% as at 30 June 2020.

12. Equity

At the Annual General Meeting held on 25 March 2020 the distribution of an ordinary dividend of CHF 62.00 per share (2019: ordinary dividend of CHF 60.00 per share) was approved. The dividend payment has been paid out of available retained earnings. At 30 June 2020, the share capital amounts to CHF 92,335,860, divided into 9,233,586 fully paid-up registered shares with a nominal value of CHF 10.00 each. Each share gives the right to one vote.

13. Own equity instruments

The Group holds own equity instruments and derivatives on own shares mainly to cover the anticipated obligations related to the executive share plans. At 30 June 2020 the Group held 4,594 own shares (2019: 15,541), as well as derivatives on own shares, equating to a total long position of 54,000 (2019: 44,000).

14. Contingent liabilities

From time to time and in varying degrees, Group operations and earnings continue to be affected by political, fiscal and regulatory developments, including those relating to environmental protection, in the countries in which it operates.

The activities in which the Group is engaged are also subject to physical risks of various kinds. The nature and frequency of these developments and events, not all of which are covered by insurance, as well as their effect on the future operations and earnings are not predictable.

Givaudan Group companies are involved in various legal and regulatory proceedings of a nature considered typical of its business, including contractual disputes and employment litigation.

One of the Group's US affiliates, Givaudan Flavors Corporation was named as a defendant in several lawsuits brought against it and other flavour and raw chemical supply companies. The plaintiffs alleged that they sustained pulmonary injuries due to diacetyl -containing butter flavours manufactured by one or more of the flavour and raw chemical supply company defendants. The majority of the cases filed against Givaudan Flavors Corporation have been settled. The Group has already recovered or will recover amounts it is entitled to under the terms of its insurance policies.

15. Other Information

As part of its long term strategy to expand its capabilities in bio-engineering technologies, Givaudan announced that it is to acquire Alderys. Founded in 2009, Alderys is an innovative French biotechnology company headquartered in Orsay, France, employing 30 employees. Alderys develops innovative approaches to the biological engineering of valuable compounds from renewable feedstock. The projects developed by Alderys are aimed at the chemical and cosmetic industry sectors as well as nutrition. They are recognised for offering innovative technological industrial solutions with high sustainability standards. The closing of the acquisition is expected to take place in the second half of 2020.

Alternative Performance Measures Appendix to the 2020 Half Year Results

Introduction

On 1 January 2019 the Directive Alternative Performance Measures (DAPM), issued by the <u>SIX Exchange Regulation</u>, came into force with the purpose to promote the clear and transparent use of alternative performance measures.

The Directive prescribes that clear and comprehensible definitions must be disclosed for all alternative performance measures used. Also, for alternative performance measures that are based on a measure included in the financial statements prepared in accordance with recognised accounting standards and which have been adjusted by adding or omitting specific items, a reconciliation statement must be disclosed to a comparable measure in the financial statement according to the recognised accounting standards must be explained.

Givaudan's Alternative Performance Measures

In the 2020 Half Year Results Media Release and on pages 5 - 8 of the 2020 Half Year Report, the Group uses a number of Alternative Performance Measures that are listed and defined below.

Like-for-Like (LFL)

LFL is defined as: (a) sales calculated using the invoicing exchange rates of the prior year, (b) excluding sales of businesses acquired from the acquisition date until the period end date, up to 12 months from the acquisition date, and (c) excluding sales of the businesses disposed of from the disposal date until the period end date of the comparable prior period.

Reconciliation tables of the LFL sales to the reported sales in accordance with IFRS have been included in the 2020 Half Year Results Media Release.

EBITDA

EBITDA defined as Earnings Before Interest (and other financial income (expense), net), Tax, Depreciation and Amortisation, corresponds to operating income before depreciation, amortisation and impairment of long-lived assets.

For the six months ended 30 June, in millions of Swiss francs	2020	2019
Income for the period	413	380
Interest and other financial (income) expense, net	52	54
Income taxes	67	57
Operating income	532	491
Depreciation	100	88
Amortisation	91	80
Impairment	11	1
EBITDA	734	660

Comparable EBITDA

Comparable EBITDA is the reported EBITDA, as adjusted for significant items of a non-recurring nature which have an impact on the understanding of the underlying normal operating activities.

A reconciliation table of the published EBITDA to the Comparable EBITDA (EBITDA as defined in the section EBITDA above) has been included in the 2020 Half Year Results Media Release. In that reconciliation table, all significant one-off items have been explained.

Free Cash Flow (FCF)

FCF refers to operating cash flow after net investments, interest paid and lease payments.

For the six months ended 30 June, in millions of Swiss francs	2020	2019
Cash flows from (for) operating activities	359	271
Acquisition of property, plant and equipment	(123)	(138)
Proceeds from the disposal of property, plant and equipment	1	61
Acquisition of intangible assets	(19)	(17)
Proceeds from the disposal of intangible assets	2	
Interest paid	(14)	(10)
Lease payments	(28)	(19)
Free cash flow (FCF)	178	148
Sales	3,221	3,094
Free cash flow (FCF) as a % of sales	5.5%	4.8%

Leverage Ratio

Leverage ratio is defined as net debt divided by the sum of net debt and equity (as defined for leverage ratio in the table below).

Leverage ratio	56%	47%
Net debt and equity (as defined for leverage ratio)	8,264	7,844
Equity (as defined for leverage ratio)	3,633	4,165
Remeasurement of post-employment benefit obligations	488	525
Total equity attributable to equity holders of the parent	3,145	3,640
Net debt	4,631	3,679
Less: cash and cash equivalents	(432)	(452)
Long-term debt	4,217	3,796
Short-term debt	846	335
In millions of Swiss francs	30 June 2020	31 December 2019

All trademarks mentioned enjoy legal protection.

This Half Year Report and Financial statements may contain forward-looking information. Such information is subject to a variety of significant uncertainties, including scientific, business, economic and financial factors. Therefore actual results may differ significantly from those presented in such forward looking statements. Investors must not rely on this information for investment decisions.

© Givaudan SA, 2020

Nine month sales 2020

Media release dated 8 October 2020



Media Release

Geneva, 8 October 2020

2020 Nine month sales Continued good sales growth

Business performance

In the first nine months of 2020 Givaudan recorded sales of CHF 4,790 million, an increase of 3.7% on a like-for-like¹ basis and 2.7% in Swiss francs.

Fragrance & Beauty sales were CHF 2,199 million, an increase of 4.5% on a like-for-like¹ basis and an increase of 5.3% in Swiss francs.

Taste & Wellbeing sales were CHF 2,591 million, an increase of 3.1% on a like-for-like¹ basis and an increase of 0.6% in Swiss francs.

As the COVID-19 pandemic continues to have an impact on a global level, Givaudan sustained good business momentum whilst maintaining its operations and global supply chain with minimal disruption. The good growth was achieved across most product segments and geographies, with particularly strong performance in household, health and personal care segments within Givaudan Fragrance & Beauty, as well as in packaged foods, savoury, snacks and nutraceuticals in Givaudan Taste & Wellbeing. In the product segments most affected by the COVID-19 pandemic, namely Fine Fragrances and to a lesser extent Active Beauty in Fragrance & Beauty and Foodservice in Taste & Wellbeing, the Group experienced a continued reduction in business activity, as the restrictions related to the COVID-19 pandemic curtailed retail and travel retail activity as well as out-of-home food consumption.

"I am very pleased with our good sales performance during a period where the COVID-19 pandemic continues to have a significant impact on the world. Givaudan continues to demonstrate our market leadership and the important role that we play in sustaining the global supply chain in food and beverage as well as in household, health and personal care products," said CEO Gilles Andrier. "I am especially proud of the entire Givaudan organisation for their ongoing dedication and for enabling us to continue to support our customers to keep critical products available to consumers throughout the COVID-19 crisis."



Givaudan International SA, Chemin de la Parfumerie 5, 1214 Vernier, Switzerland Phone: +41 22 780 91 11, Fax: +41 22 780 91 50, Web: www.givaudan.com



Geneva, 8 October 2020

In the continuing challenging environment related to the COVID-19 crisis and in line with the Company's purpose, Givaudan is strongly focused on:

- Protecting and supporting its employees. Be it those on site or those who are still working from home;
- Meeting the demands of its customers. Particularly for those products which support consumers throughout the pandemic around the world;
- Taking care of the communities in which it operates.

2020 guidance: Responsible growth. Shared success.

The Company's 2020 ambition is to create further value through profitable, responsible growth. Building on the first four years of this strategic cycle, Givaudan's 2020 ambition is defined around the three strategic pillars of 'Growing with our customers', 'Delivering with excellence' and 'Partnering for shared success'.

As part of the Company's 2020 strategy, Givaudan also seeks to create value through targeted acquisitions, which complement existing capabilities in providing winning solutions for its customers. Since 2014, Givaudan has completed sixteen acquisitions, which are fully in line with the growth pillars within the Company's 2020 strategy.

Ambitious financial targets are a fundamental part of Givaudan's strategy. We aim to outpace the market with 4-5% sales growth and a free cash flow² of 12-17% of sales, both measured as an average over the five-year period of our strategy cycle. It is Givaudan's intention to maintain its current dividend practice as part of this ambition.

Givaudan's purpose

The Company's purpose, 'Creating for happier, healthier lives with love for nature. Let's imagine together', is at the heart of its strategy. Under the purpose, Givaudan has defined bold and ambitious goals in four domains, namely creations, nature, people and communities. These ambitions include doubling its business through creations that contribute to happier, healthier lives by 2030, becoming climate positive before 2050, becoming a leading employer for inclusion before 2025 and sourcing all materials and services in a way that protects the environment and people by 2030.



Geneva, 8 October 2020

Sales January to September

in millions of Swiss francs	2019 Sales as reported	Like-for-like development 1	2020 Sales like-for-like ¹	Change % on like-for- like basis ¹	Acquisition impact (net) ^a	Currency effects	2020 Sales as reported	Change % in Swiss francs
Group	4,664	173	4,837	3.7%	270	(317)	4,790	2.7%
Fragrance & Beauty	2,088	94	2,182	4.5%	176	(159)	2,199	5.3%
Taste & Wellbeing	2,576	79	2,655	3.1%	94	(158)	2,591	0.6%

a. Acquisition impact (net)

in millions of Swiss francs

Acquired Company	Sales included from	Group	Fragrance & Beauty	Taste & Wellbeing
Albert Vieille	May 2019	5	5	
Golden Frog	September 2019	8		8
Drom	September 2019	83	83	
Fragrance Oils	September 2019	42	42	
Ungerer	February 2020	147	46	101
Discontinued and disposed business		(15)		(15)
Total		270	176	94

Sales July to September

in millions of Swiss francs	2019 Sales as reported	Like-for-like development 1	2020 Sales like-for-like ¹	Change % on like-for- like basis ¹	Acquisition impact	Currency effects	2020 Sales as reported	Change % in Swiss francs
Group	1,570	48	1,618	3.1%	76	(125)	1,569	0.0%
Fragrance & Beauty	727	32	759	4.4%	49	(65)	743	2.3%
Taste & Wellbeing	843	16	859	1.9%	27	(60)	826	-2.1%

Sales evolution by market – January to September

	2019		2020	Change %			2020	Change %
in millions of Swiss francs	Sales as reported	Like-for-like development	Sales like-for-like ¹	on like-for- like basis ¹	Acquisition impact	Currency effects	Sales as reported	in Swiss francs
Mature markets	2,693	20	2,713	0.8%	178	(114)	2,777	3.1%
High growth markets	1,971	153	2,124	7.8%	92	(203)	2,013	2.1%



Geneva, 8 October 2020

Sales evolution by region – January to September

in millions of Swiss francs	2019 Sales as reported	2020 Sales as reported	Change % on like-for- like basis ¹	Change % in Swiss francs
LATAM	518	504	16.4%	-2.6%
APAC	1,210	1,216	2.1%	0.5%
NA	1,264	1,356	4.6%	7.3%
EAME	1,672	1,714	0.3%	2.5%

Givaudan Fragrance & Beauty

Fragrance & Beauty sales were CHF 2,199 million for the first nine months of 2020, an increase of 4.5% on a like-for-like¹ basis and an increase of 5.3% in Swiss francs over 2019.

Sales growth was driven by the particularly strong volume growth of the consumer products business unit and the improving performance of Fine Fragrances in the third quarter.

Total sales of Fragrance Compounds (Fine Fragrances and Consumer Products combined) increased by 5.1% on a like-for-like¹ basis. In Swiss francs, sales of compounds increased by 5.5% to CHF 1,894 million from CHF 1,796 million in 2019.

Fine Fragrances

Fine Fragrance sales decreased by 11.3% on a like-for-like¹ basis against strong comparable of 8.0% growth in 2019, with the results continuing to be impacted by the COVID-19 pandemic.

On a regional basis, sales in Western Europe were negatively impacted by the overall slowdown in demand from Prestige Brands due to the restrictions on retail and travel retail activities, whilst in North America there were positive signs of a recovery in the third quarter as consumers started to regain access to retail channels. In the high growth markets, double-digit sales growth in Latin America contributed to the high single-digit growth performance overall.

Consumer Products

Consumer Products sales increased by 9.9% on a like-for-like¹ basis against a strong comparable growth of 8.6% in 2019, thanks to continuing strong demand for household, health and personal care products related to COVID-19. This excellent growth was achieved in both high growth and mature markets and across all regions and customer groups.

On a regional basis, Latin America reported double-digit growth across all customer groups and most sub-regions. Asia recorded good growth led by a high single-digit increase with local and regional customers. Europe, Africa and the Middle East delivered high single-digit sales growth led by local and regional customers and strong double-digit growth in the African and Middle East subregion. North America posted double-digit growth spread across all product segments led by the strong performance of international customers.



Geneva, 8 October 2020

On a product segment basis, sales growth was led by a double-digit increase in Home Care and Fabric Care, followed by solid performance in Personal Care.

Fragrance Ingredients and Active Beauty

Sales of Fragrance Ingredients and Active Beauty increased by 0.8% on a like-for-like¹ basis, against strong comparable growth of 9.3% in 2019. Active Beauty performed relatively well in difficult market conditions related to COVID-19, with a minimal sales reduction thanks to its well balanced portfolio of products and customers. Fragrance Ingredients delivered moderate single digit growth driven by local and regional customers.

Givaudan Taste & Wellbeing

Taste & Wellbeing sales were CHF 2,591 million for the first nine months of 2020, an increase of 3.1% on a like-for-like¹ basis and an increase of 0.6% in Swiss francs over 2019.

The sales performance was driven by both new wins and existing products, with good business momentum sustained across all regions, despite the continuing impact of the COVID-19 pandemic affecting all regions. The key strategic focus areas of the 2020 strategy, namely health and well-being and naturals grew at double-digit and single-digit levels respectively.

Linked to the COVID-19 pandemic, Givaudan Taste & Wellbeing experienced a continued shift in demand from foodservice and alcoholic beverages into higher demand for existing products in categories such as immunity products, juice based beverages, culinary solutions, nutritional bars, savoury and snacks.

From a segment perspective Beverages, Dairy, Savoury and Snacks all contributed to the positive sales performance driven by increased demand for traditional centre of the store foods.

Asia Pacific

Sales in Asia Pacific decreased slightly by 0.2% on a like-for-like¹ basis, against a comparable growth of 6.7% in 2019. In the high growth markets, China delivered strong double-digit performance, followed by solid single-digit growth in Thailand and the Philippines, whilst the markets in India, Indonesia and Malaysia were strongly impacted by the COVID-19 crisis. In the mature markets, Korea delivered strong single-digit growth, offset by more challenging conditions in Singapore and Oceania linked to COVID-19.

Europe, Africa and the Middle East

Sales in Europe, Africa and the Middle East increased by 2.0% on a like-for-like¹ basis. The mature markets of France, Germany, Benelux and Northern Europe all achieved good single-digit growth. In the high growth markets, there was excellent business momentum driven by double-digit growth in Russia and Turkey, as well as in the Maghreb and North Africa/Levant sub-regions.

The growth was mainly achieved in the segments of Dairy, Savoury and Snacks.



Geneva, 8 October 2020

North America

Sales in North America increased by 4.6% on a like-for-like¹ basis driven by the strong performance of global as well as local and regional customers. The performance was a result of new wins and strong growth of existing business in Beverages, Snacks and Sweet Goods.

Latin America

Sales in Latin America increased by 10.0% on a like-for-like¹ basis against a strong comparable growth of 19.7% in 2019. The growth was led by strong double-digit growth in Brazil and Argentina and good single-digit growth in Colombia, Chile and Mexico.

The growth was led by the segments of Beverages, Dairy and Savoury.

NOTES

Like-for-like (LFL) is defined as: (a) sales calculated using the invoicing exchange rates of the prior year, (b) excluding sales of businesses acquired from the acquisition date until the period end date, up to 12 months from the acquisition date, and (c) excluding sales of the businesses disposed of from the disposal date until the period end date of the comparable prior period.

² Free Cash Flow (FCF) refers to operating cash flow after net investments, interest paid and lease payments.

For further information please contact

Pierre Bénaich, Investor and Media Relations T +41 22 780 90 53 E pierre.benaich@givaudan.com

Givaudan^C